

Chipsmall Limited consists of a professional team with an average of over 10 year of expertise in the distribution of electronic components. Based in Hongkong, we have already established firm and mutual-benefit business relationships with customers from, Europe, America and south Asia, supplying obsolete and hard-to-find components to meet their specific needs.

With the principle of "Quality Parts, Customers Priority, Honest Operation, and Considerate Service", our business mainly focus on the distribution of electronic components. Line cards we deal with include Microchip, ALPS, ROHM, Xilinx, Pulse, ON, Everlight and Freescale. Main products comprise IC, Modules, Potentiometer, IC Socket, Relay, Connector. Our parts cover such applications as commercial, industrial, and automotives areas.

We are looking forward to setting up business relationship with you and hope to provide you with the best service and solution. Let us make a better world for our industry!



Contact us

Tel: +86-755-8981 8866 Fax: +86-755-8427 6832

Email & Skype: info@chipsmall.com Web: www.chipsmall.com

Address: A1208, Overseas Decoration Building, #122 Zhenhua RD., Futian, Shenzhen, China









CER0263B

2.593 GHz BPF

Rev 3 - Origin Date: April 7, 2006 - Revision Date: January 16, 2007

Features

- Low ripple
- Small Size

Description


Surface mount, silver (Ag) coated barium ceramic filter.

Weight: 0.7 grams typical

Material: Filter is composed of a ceramic

block plated with Ag.

Filter complies with RoHS standards.



Electrical Specifications

<u>Parameter</u>	Frequency MHz	Typical @ 25ºC	Specification @ 25°C	Spec over -40°C to +85°C
Passband Iloss	2495 - 2690	-1.20	-1.50	-2.00
Passband Ripple	2495 - 2690	0.50	0.70	0.80
Passband Return Loss @ Port 1	2495 - 2690	-12.50	-10.00	-10.00
Passband Return Loss @ Port 2	2495 - 2690	-12.50	-10.00	-10.00
Attenuation	2027-2222	-45.00	-40.00	-40.00
	2963-3158	-32.00	-25.00	-25.00
Power into any port		1 Watt max		

Note: Supplier shall test each filter to the critical electrical specifications of the above table. Any subsequent audits may deviate from in value due to measurement repeatability among different test systems. Such deviations shall not exceed the following limits:

Specification Allowance

Insertion Loss 0.1 dB
Return Loss 1.0 dB
Stopbands 1.0 dB

^{*}This product is covered by one or more of the following U.S. and foreign patents including: US 4,692,726;US 4,742,562; US 4,800,348;US 4,829,274;US 5,146,193;EP 0573597;FR 0573597;FR 0573597;JP 508149/92;KR 142171;US 5,162,760;US 5,218,299;US 5,250,916;US 5,327,109;US 5,488,335;CA 2114029;FR 9306297;GB 2273393;JP 3205397;KR 115113;CN 931062284;US 5,512,866;EP 0706719;DE 0706719;DE 0706719;CB 0706719;CN 95190359,4;US 5,602,518;US 5,721,520;US 5,745,018;EP 0910875;DK 0910875;DK 0910875;GB 0910875;JE 0910875;JP 505182/98;KR 10-323013;US 5,994,978;US 6,462,629;CN 00810420.4;US 6,559,735;US 6,650,202;US 6,484,990;Ther US and foreign patents pending.

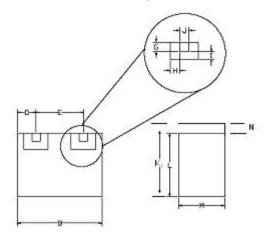
[•]CTS Corporation 2006 reserves all copyrights in the layout, design and configuration of the patterns on this product."



CER0263B

2.593 GHz BPF

Mechanical Drawing



Rev 3 - Origin Date: April 7, 2006 - Revision Date: January 16, 2007

Dim	Nominal (mm)	Tolerance (mm) +/- or max	
Α			
В	6.8	max	
С			
D	1.35	0.25	
Е	3.86	0.13	
F			
G	0.66	0.13 0.13 0.13	
Н	0.66		
	0.66		
J	0.66	0.13	
K	5.0	max	
L	4.1	max	
М	2.4	max	
N	0.76	0.13	

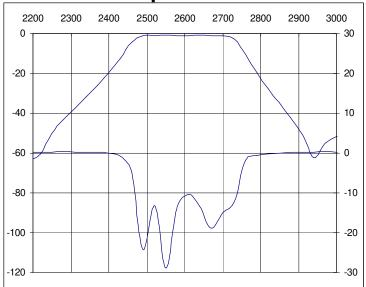
Filter Dutline

Exposed Conductor

Solder Resist Over Dielectric

Solder Resist Over Conductor Shield

Electrical response



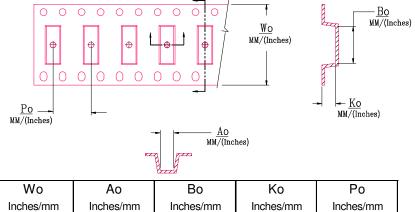
Packaging and Marking							
DIMENISION	UNITS	SPECIFICATION					
REEL DIAMETER	mm	330					
REELWEIGHT	kg	1.5					
REEL QUANTITY	ea.	1000					



Product Marking

CTS 63B YWW

Document No. 008-0256-0



PCB Layout

Wo	Ao	Во	Ko	Po
Inches/mm	Inches/mm	Inches/mm	Inches/mm	Inches/mm
0.630"/16	0.209"/5.30	0.280"/7.1	0.102"/2.60	0.315"/8.00

Page 2 of 2 Rev. X4VH