# imall

Chipsmall Limited consists of a professional team with an average of over 10 year of expertise in the distribution of electronic components. Based in Hongkong, we have already established firm and mutual-benefit business relationships with customers from, Europe, America and south Asia, supplying obsolete and hard-to-find components to meet their specific needs.

With the principle of "Quality Parts, Customers Priority, Honest Operation, and Considerate Service", our business mainly focus on the distribution of electronic components. Line cards we deal with include Microchip, ALPS, ROHM, Xilinx, Pulse, ON, Everlight and Freescale. Main products comprise IC, Modules, Potentiometer, IC Socket, Relay, Connector. Our parts cover such applications as commercial, industrial, and automotives areas.

We are looking forward to setting up business relationship with you and hope to provide you with the best service and solution. Let us make a better world for our industry!



### Contact us

Tel: +86-755-8981 8866 Fax: +86-755-8427 6832 Email & Skype: info@chipsmall.com Web: www.chipsmall.com Address: A1208, Overseas Decoration Building, #122 Zhenhua RD., Futian, Shenzhen, China





## **CER0274B**

1900 MHz Extended PCS Duplexer

Rev 1 - Origin Date: July 30,2007 - Revision Date: October 1, 2007

#### Features

- Extended pass band
- Low loss
- High rejection

#### **Description**

Surface mount, silver (Ag) coated ceramic duplexer. Developed for use in PCS Infrastructure applications.

Weight: Approximately 30.0 grams typical

Material: Filter is composed of a ceramic block plated with Ag and a shield made of nickel silver plated steel.

Filter complies with RoHS standards.

#### **Electrical Specifications**



	Frequency	Typical	Specification	Spec over
Parameter	MHz	@ 25ºC	@ 25ºC	-40ºC to +85ºC
Low Band Response (S13)				
Passband lloss	1850 - 1915	-3.30	-3.60	-3.90
Passband Ripple	1850 - 1915	2.30	2.50	2.80
Passband Return Loss @ Port 2	1850 - 1915	-12.00	-10.00	-10.00
Passband Return Loss @ Ant	1850 - 1915	-12.00	-10.00	-10.00
Attenuation	1930 - 1995	-44.00	-41.00	-40.00
High Band Response (S21)				
Passband lloss	1930 - 1995	-3.10	-3.60	-3.90
Passband Ripple	1930 - 1995	2.30	2.60	2.80
Passband Return Loss @ Port 3	1930 - 1995	-12.00	-10.00	-10.00
Passband Return Loss @ Ant	1930 - 1995	-12.00	-10.00	-10.00
Attenuation	1850 - 1915	-42.50	-40.00	-39.00
Isolation (S23)				
Rejection @ Low Band	1850 - 1915	-43.00	-40.00	-40.00
Rejection @ High Band	1930 - 1995	-46.00	-42.00	-42.00
Power into any port		3 Watt max		

Note: Supplier shall test each filter to the critical electrical specifications of the above table. Any subsequent audits may deviate from in value due to measurement repeatability among different test systems. Such deviations shall not exceed the following limits:

е
dB
dB
dB

\*This product is covered by one or more of the following U.S. and foreign patents including: US 4,692,726;US 4,742,562; US 4,800,348;US 4,829,274;US 5,146,193;EP 0573597;FR 0573597;FR 0573597;JP 508149/92;KR 142171;US 5,162,760;US 5,2718,329;US 5,250,916;US 5,327,109;US 5,488,335;CA 2114029;FR 93062297;GB 2273393;JP 3205337;KR 115113;CN 93106228,4;US 5,512,866;EP 0706719;CB 0706719;FR 0706719;CB 0706719;

•CTS Corporation 2006 reserves all copyrights in the layout, design and configuration of the patterns on this product."

Page 1 of 2

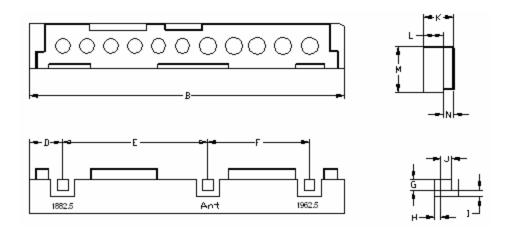


## **CER0274B**

### **Mechanical Drawing**

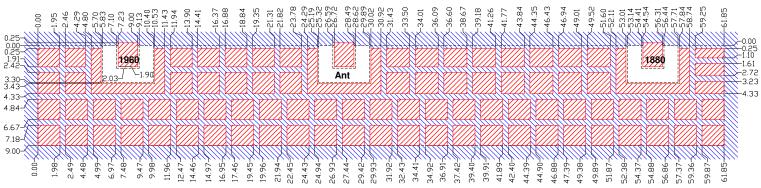
1900 MHz Extended PCS Duplexer

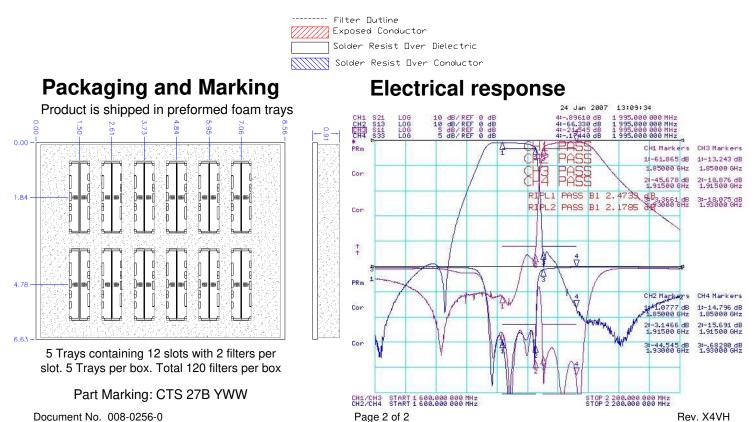
Rev 1 - Origin Date: July 30,2007 - Revision Date: October 1, 2007



Dim	Nominal (mm)	Tolerance (mm) +/- or max
Α		
В	61.85	max
С		
D	6.43	0.25
E	27.82	0.13
F	19.49	0.13
G	2.03	0.13
н	1.27	0.13
I	1.27	0.13
J	2.03	0.13
К	11.2	max
L	9.0	Max
М	8.0	max
Ν	2.2	0.13

### **PCB** Layout





- CTS Electronic Components - www.ctscorp.com - 171 Covington Drive - Bloomingdale, IL 60108 -