

Chipsmall Limited consists of a professional team with an average of over 10 year of expertise in the distribution of electronic components. Based in Hongkong, we have already established firm and mutual-benefit business relationships with customers from, Europe, America and south Asia, supplying obsolete and hard-to-find components to meet their specific needs.

With the principle of "Quality Parts, Customers Priority, Honest Operation, and Considerate Service", our business mainly focus on the distribution of electronic components. Line cards we deal with include Microchip, ALPS, ROHM, Xilinx, Pulse, ON, Everlight and Freescale. Main products comprise IC, Modules, Potentiometer, IC Socket, Relay, Connector. Our parts cover such applications as commercial, industrial, and automotives areas.

We are looking forward to setting up business relationship with you and hope to provide you with the best service and solution. Let us make a better world for our industry!



Contact us

Tel: +86-755-8981 8866 Fax: +86-755-8427 6832

Email & Skype: info@chipsmall.com Web: www.chipsmall.com

Address: A1208, Overseas Decoration Building, #122 Zhenhua RD., Futian, Shenzhen, China









CER0613A

1785 MHz Duplexer

Features

- Extended pass band
- Low loss
- High rejection

Description

Surface mount, silver (Ag) coated ceramic duplexer. Developed for use in GSM Infrastructure applications.

Weight: Approximately 30.0 grams typical

Material: Filter is composed of a ceramic block plated with Ag and a shield made of nickel silver plated steel.

Filter complies with RoHS standards.

Electrical Specifications



	Frequency	Typical	Specification	Spec over -
<u>Parameter</u>	MHz	@ 25ºC	@ 25ºC	40ºC to +85ºC
Low Band Response (S21)				
Passband lloss	1710 - 1755	-1.70	-2.05	-2.20
Passband Ripple	1710 - 1755	1.00	1.40	1.50
Passband Return Loss @ Port 2	1710 - 1755	-15.00	-13.00	-13.00
Passband Return Loss @ Ant	1710 - 1755	-15.00	-13.00	-13.00
Attenuation	1805 - 1850	-64.00	-61.00	-60.00
	1780	-23.00	-21.00	-20.00
High Band Response (S13)				
Passband lloss	1805 - 1850	-1.70	-2.05	-2.20
Passband Ripple	1805 - 1850	1.00	1.40	1.50
Passband Return Loss @ Port 3	1805 - 1850	-15.00	-13.00	-13.00
Passband Return Loss @ Ant	1805 - 1850	-15.00	-13.00	-13.00
Attenuation	1710 - 1755	-64.00	-61.00	-60.00
	1780	-28.00	-26.00	-25.00
Isolation (S23)				
Rejection @ Low Band	1710 - 1755	-65.00	-62.00	-61.00
Rejection @ High Band	1805 - 1850	-65.00	-62.00	-61.00
Max Power into any port		10 Watt		

Note: Supplier shall test each filter to the critical electrical specifications of the above table. Any subsequent audits may deviate from in value due to measurement repeatability among different test systems. Such deviations shall not exceed the following limits:

Specification Allowance

Insertion Loss 0.1 dB
Return Loss 1.0 dB
Stopbands 1.0 dB

*This product is covered by one or more of the following U.S. and foreign patients including: US 4,692.762(US 4,800,348.19 4,829,274;US 5,146,193;EP 0573597;DE 05735

•CTS Corporation 2006 reserves all copyrights in the layout, design and configuration of the patterns on this product."

Document No. 008-0256-0 Page 1 of 2 Rev. X4VH

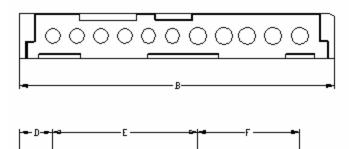


CER0613A

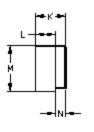
1785 MHz Duplexer

Mechanical Drawing

Revision C - Origin Date: October 29, 2009 - Revision Date: July 27, 2011



ANT

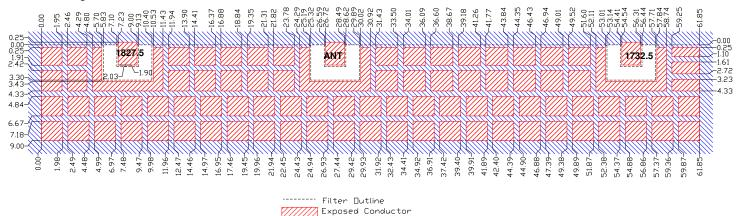




Dim	Nominal	Tolerance (mm)		
וווים	(mm)	+/- or max		
Α				
В	60.85	max		
С				
D	6.43	0.25		
E	27.82	0.13		
F	19.49	0.13		
G	2.03	0.13		
Н	1.27	0.13		
ı	1.27	0.13		
J	2.03	0.13		
K	11.2	max		
L	9.0	Max		
М	8.0	max		
N	2.2	0.13		

PCB Layout

1732.5




Solder Resist Over Dielectric
Solder Resist Over Conductor

1827.5

Packaging and Marking

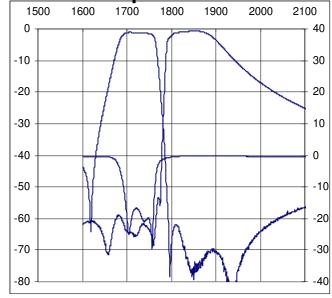
Product is shipped in preformed foam trays



5 Trays containing 12 slots with 2 filters per slot. 5 Trays per box. Total 120 filters per box

Part Marking: CTS 613 YWW

Electrical response



Document No. 008-0256-0 Page 2 of 2 Rev. X4VH