

Chipsmall Limited consists of a professional team with an average of over 10 year of expertise in the distribution of electronic components. Based in Hongkong, we have already established firm and mutual-benefit business relationships with customers from, Europe, America and south Asia, supplying obsolete and hard-to-find components to meet their specific needs.

With the principle of "Quality Parts, Customers Priority, Honest Operation, and Considerate Service", our business mainly focus on the distribution of electronic components. Line cards we deal with include Microchip, ALPS, ROHM, Xilinx, Pulse, ON, Everlight and Freescale. Main products comprise IC, Modules, Potentiometer, IC Socket, Relay, Connector. Our parts cover such applications as commercial, industrial, and automotives areas.

We are looking forward to setting up business relationship with you and hope to provide you with the best service and solution. Let us make a better world for our industry!



Contact us

Tel: +86-755-8981 8866 Fax: +86-755-8427 6832

Email & Skype: info@chipsmall.com Web: www.chipsmall.com

Address: A1208, Overseas Decoration Building, #122 Zhenhua RD., Futian, Shenzhen, China









CER0678A

1800 MHz DCS Duplexer

Features

- Low loss
- Flat Low Ripple
- High Rejection

Description

Surface mount, silver (Ag) coated ceramic duplexer. Developed for use in DCS infrastructure applications.

Weight: 3.0 grams typical

Material: Filter is composed of a ceramic block plated with Ag and a shield made of nickel silver plated steel.

Filter complies with RoHS standards.



Electrical Specifications

	Frequency	Typical	Specification	Spec over
<u>Parameter</u>	MHz	@ 25ºC	@ 25ºC	-40°C to +85°C
Low Band Response (S21)				
Passband lloss	1740 - 1785	-1.60	-2.00	-2.20
Passband Ripple	1740 - 1785	1.00	1.40	1.50
Passband Return Loss @ Port 2	1740 - 1785	-15.00	-13.50	-13.50
Passband Return Loss @ Ant	1740 - 1785	-15.00	-13.50	-13.50
Attenuation	1710 - 1720	-0.50	0.00	0.00
	1835 - 1880	-54.00	-50.00	-50.00
	3480 - 3570	-6.00	-5.00	-5.00
High Band Response (S13)				
Passband lloss	1835 - 1880	-1.80	-2.10	-2.30
Passband Ripple	1835 - 1880	1.00	1.40	1.50
Passband Return Loss @ Port 3	1835 - 1880	-15.00	-13.50	-13.50
Passband Return Loss @ Ant	1835 - 1880	-15.00	-13.50	-13.50
Attenuation	1740 - 1785	-54.00	-50.00	-50.00
	1805 - 1815	-2.50	-1.00	-1.00
	3670 - 3760	-15.00	-13.00	-13.00
Isolation (S23)				
Rejection @ Low Band	1740 - 1785	-52.00	-50.00	-50.00
Rejection @ Mid Band	1785 - 1835	-42.00	-40.00	-40.00
Rejection @ High Band	1835 - 1880	-52.00	-50.00	-50.00
Power into any port		5 Watt max		

Note: Supplier shall test each filter to the critical electrical specifications of the above table. Any subsequent audits may deviate from in value due to measurement repeatability among different test systems. Such deviations shall not exceed the following limits:

Specification AllowanceInsertion Loss0.1 dBReturn Loss1.0 dBStopbands1.0 dB

Document No. 008-0256-0 Page 1 of 2 Rev. X4VH

^{*}This product is covered by one or more of the following U.S. and foreign patents including: US 4,692,726;US 4,742,562; US 4,800,348;US 4,829,274;US 5,146,193;EP 0573597;DE 0573597;JP 508149/92;KR 142171;US 5,162,760;US 5,218,329;US 5,250,916;US 5,327,109;US 5,488,335;CA 2114029;FR 9306297;GB 2273393;JP 3205397;KR 115113;CN 93106228;4;US 5,512,866;EP 0706719;DE 0706719;FR 0706719;GB 0706719;CN 95190359;4;US 5,602,518;US 5,721,520;US 5,745,018;EP 0910875;DE 0910875;DE 0910875;DE 0910875;GB 0910875;IE 0910875;JP 505182/98;KR 10-323013;US 5,994,978;US 6,462,629;CN 00810420;4;US 6,559,735;US 6,650,202;US 6,834,429.Other US and foreign patents pending.

[•]CTS Corporation 2006 reserves all copyrights in the layout, design and configuration of the patterns on this product."

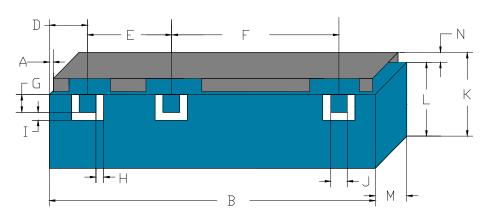


CER0678A

1800 MHz DCSDuplexer

Mechanical Drawing

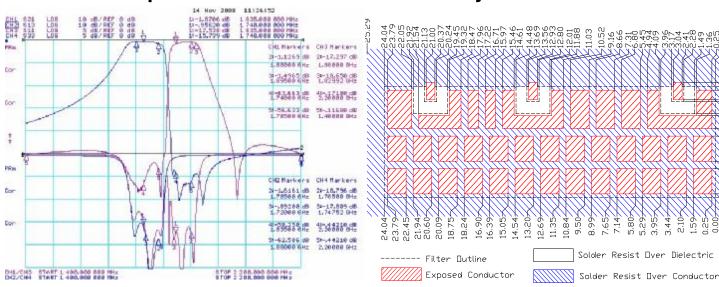
Revision B - Origin Date: November 14, 2008 - Revision Date: July 11, 2011



Dim	Nominal (mm)	Tolerance (mm)
	NOIIIIIai (IIIII)	+/- or max
Α	0.25	0.25
В	24.04	max
D	2.72	0.25
Е	7.44	0.13
F	10.52	0.13
G	1.02	0.13
Н	0.79	0.13
I	0.79	0.13
J	0.89	0.13
K	7.40	max
L	6.56	max
M	4.60	max
N	0.84	0.13

Electrical response

PCB Layout



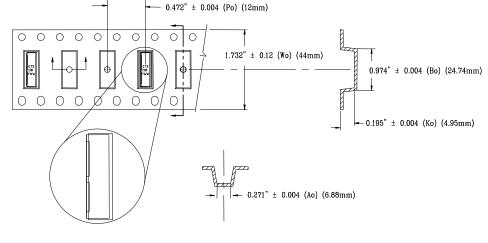
Packaging and Marking

DIMENSION	UNITS	SPECIFICATION
REEL DIAMETER	mm	330
REEL WEIGHT	kg	2.3 max
REEL QUANTITY	ea.	500





CTS 678 YWW



Document No. 008-0256-0 Page 2 of 2 Rev. X4VH