

Chipsmall Limited consists of a professional team with an average of over 10 year of expertise in the distribution of electronic components. Based in Hongkong, we have already established firm and mutual-benefit business relationships with customers from, Europe, America and south Asia, supplying obsolete and hard-to-find components to meet their specific needs.

With the principle of "Quality Parts, Customers Priority, Honest Operation, and Considerate Service", our business mainly focus on the distribution of electronic components. Line cards we deal with include Microchip, ALPS, ROHM, Xilinx, Pulse, ON, Everlight and Freescale. Main products comprise IC, Modules, Potentiometer, IC Socket, Relay, Connector. Our parts cover such applications as commercial, industrial, and automotives areas.

We are looking forward to setting up business relationship with you and hope to provide you with the best service and solution. Let us make a better world for our industry!



Contact us

Tel: +86-755-8981 8866 Fax: +86-755-8427 6832

Email & Skype: info@chipsmall.com Web: www.chipsmall.com

Address: A1208, Overseas Decoration Building, #122 Zhenhua RD., Futian, Shenzhen, China









Type CFR Series

Key Features

Low Cost – High Reliability

High power to size ratio

5 power ratings – 0.25W ~ 2W


Applications

Audio

Communications

Measurement

Computing



The resistive element comprises a thin film of carbon, deposited onto a high thermal conductivity ceramic core. Metal end caps are force fitted to the element prior to spiralling to value. Tinned copper lead wires are welded to the end caps and the components are then coated. One coat of phenolic resin is followed by three coats of epoxy resin. All resistors are tested for value and tolerance.

Characteristics – Electrical

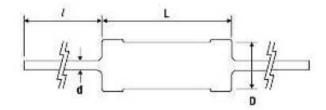
		CFR16	CFR25	CFR50	CFR100	CFR200	
Rated power @ 70°C (W)		0.25	0.33	0.5	1	2	
Resistance Range Ω	Min	1R0	1R0	1R0	1R0	1R0	
	Max	4M7	10M	10M	10M	10M	
Tolerance (%)		2 5					
Code Letter		G J					
	≤10R	±350					
T.C.D. (DDN4/9C)	11R-99K	0~-450					
T.C.R. (PPM/°C)	100K-1M0	0 ~ -700					
	≥1M1	0 ~ -1500					
Selection Series		E24					
Limiting Element Voltage (V)		200	250	350	500	500	
Max. Overload Voltage ¹ (V)		400	500	700	1000	1000	
Max Intermittent Overload		500	700	750	750	750	
Voltage ² (V)							
Operating temperature range		-55 ~ +1 55					
Climatic Category		55/155/56					
Dielectric strength (V)		400	500	700	1000	1000	
Insulation Resistance (MΩ) Min.		10000					

¹Maximum Overload Voltage is 2.5 times rated voltage up to the specified voltage for 5 seconds.

 $^{^2}$ Maximum Intermittent Overload Voltage is 4 times rated voltage up to the specified voltage for 1 second ON and 25 seconds OFF. >100R ONLY



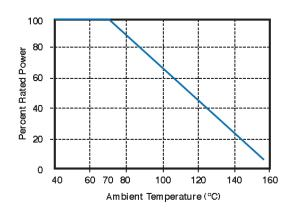
Dimensions



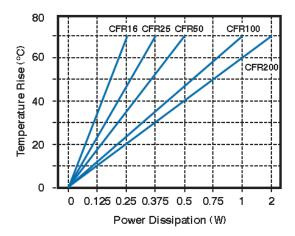
Туре	L¹max.	D Max.	D ±0.05	I ±3
CFR16	3.5	1.85	0.45	28
CFR25	6.8	2.5	0.54	28
CFR50	9.0	3.0	0.54	28
CFR100	12.0	5.0	0.70	25
CFR200	16.0	5.5	0.70	28

¹Length is measured in accordance with IEC 294

Derating curve



Surface Temperature vs Load

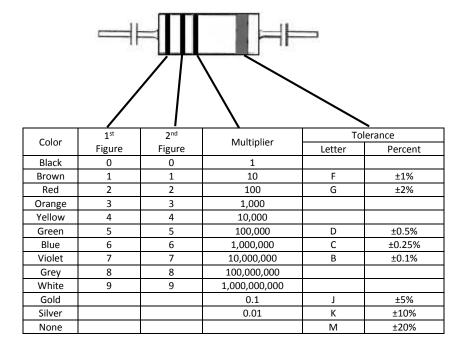




Carbon film fixed Resistors

Marking

Resistors are marked with a four colour band code in accordance with IEC 62 on a beige base colour



Mounting

The resistors are suitable for processing on automatic insertion equipment and cutting and bending machines.

Packaging

Carbon film resistors are normally supplied taped in 'ammo' boxes. Other styles may be supplied on request. All tape specifications are in accordance with IEC 286-1.

Туре	Box Quantity	Std. Tape Spacing	Component Spacing
CFR16	5000	52	5
CFR25	4000	52	5
CFR50	3000	52	5
CFR100	1000	52	10
CFR200	1000	64	10



Carbon film fixed Resistors

Performance Characteristics

Ref QC 400 000 and QC 400 100

Test Ref	Long term tests $\pm (5\% +0.1\Omega)$		
4.23	Climatic Sequence		
4.24	Damp heat, steady state		
4.25.1	Endurance @ 70°C		
4.25.3	Endurance @ 155°C		
Test Ref.	Short term Tests ±(1% +0.05Ω)		
4.13	Overload		
4.16	Robustness of terminations		
4.18	Resistance to soldering heat		
4.19	Rapid change of temperature		
4.22	Vibration		

How To Order

CFR	16	J	100R
Common Part	Size	Tolerance	Value
CFR – Carbon Film Resistor	16 – 0.25W		1Ω - 1R0
	25 – 0.33W	G – 2%	1ΚΩ (1,000Ω) - 1Κ0
	50 – 0.50W		100KΩ $(100,000$ Ω $) - 100$ K
	100 - 1.00W	J – 5%	1 Μ Ω (1,000,000 Ω) $-$ 1Μ 0
	200 - 2.00W		