

Chipsmall Limited consists of a professional team with an average of over 10 year of expertise in the distribution of electronic components. Based in Hongkong, we have already established firm and mutual-benefit business relationships with customers from, Europe, America and south Asia, supplying obsolete and hard-to-find components to meet their specific needs.

With the principle of "Quality Parts, Customers Priority, Honest Operation, and Considerate Service", our business mainly focus on the distribution of electronic components. Line cards we deal with include Microchip, ALPS, ROHM, Xilinx, Pulse, ON, Everlight and Freescale. Main products comprise IC, Modules, Potentiometer, IC Socket, Relay, Connector. Our parts cover such applications as commercial, industrial, and automotives areas.

We are looking forward to setting up business relationship with you and hope to provide you with the best service and solution. Let us make a better world for our industry!



Contact us

Tel: +86-755-8981 8866 Fax: +86-755-8427 6832

Email & Skype: info@chipsmall.com Web: www.chipsmall.com

Address: A1208, Overseas Decoration Building, #122 Zhenhua RD., Futian, Shenzhen, China








Series CB/CFT .375" (3/8") 9.52mm Center-to-Center Spacing





Features:

- Compact Barrier-Type Design Especially suited for electronic and control feed-thru applications where space saving is required
- Fully Insulated Feed-Thru, Disconnect, Printed Circuit or Surface Connection – One thru 26 terminals on .375" centerto-center spacing
- Improved High Barrier-Type Design Meets industrial control clearance and creepage requirements set by UL. Rated 20A up to 600V
- Suitable for High Moisture and Dust Environments Blocks are made of break resistance, high-impact black thermoplastic
- Solid Construction Terminals are molded in place with precision screw machined brass inserts which will not twist.
 Virtually eliminating broken solder joints while providing a full mechanical thread system
- Broad Wire Rage No. 6-32 external terminal screw UL recognized for No. 22AWG to No. 12AWG
- Recognition and Listing UL recognized and CSA certified

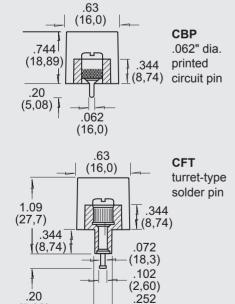


Recognized under the Components Program of Underwriters Laboratories, Inc. Standard 1059, Guide No. XCFR2, File No. E62557.

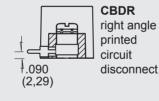


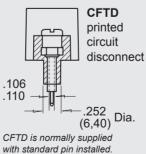
Guide No. 22.2 No. 158, Report No. LR39186-1. Complies with IEC 947-7-1

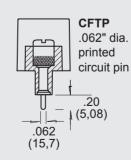
SERIES CB/CFT VARIATIONS

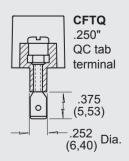


(6.40)









NOTE: Consult factory for minimums



(5,08)

Specifications:

Center-to-Center Spacing: .375" (9.52mm) Wire Range: No. 22AWG to No. 12AWG

No. of Terminals: 1 thru 26 Voltage Rating: CSA – 300V

Screw Terminals:

UL – 600V – Limited Energy Devices UL – 300V – General Industrial

Quick Connects:

UL - 125V - General Appliance

Tightening Torque:

Wire Binding Screw 12 in.-lb. Wire Clamps 20 in.-lb.

Current Rating: 20 amps

Housing:

Material Thermoplastic Polyester

Continuous Use

Temp. (UL Index) 140°C (284°F)

Flammability Rating 94V-0

Water Absorption

(24 hrs. % wt. gain) .08%

Breakdown Voltage:

Terminal - Terminal 7,000V Typ.
Terminal - Ground 6,000V Typ.

Terminals: Solid Brass

Solder style terminals are plated with high-purity tin for

optimum solderability

Contact Resistance: .002 Ohm Typ. - CFTD

INTERNAL TERMINAL DESIGNATIONS

CBP	printed circuit board design with .062" diameter
-----	--

tin-plated brass pin

CBFT tin-plated brass turret-type solder pin CFT tin-plated brass turret-type solder pin

CFTP printed circuit board design with .062" diameter

tin-plated brass pin

CFTQ .250" quick connect tab terminal

CFTD disconnect design with factory installed pin

terminals for printed circuit mounting

CBDR right angle disconnect design

EXTERNAL TERMINAL DESIGNATIONS

CBP, CBFT, CFT, screw terminal with No. 6-32 plated Steel* screw accepting wire up to

CBDR No. 12AWG

CBPW, CFTW, 6-32 combo head screw with CBFTW, CFTPW, captivated traveling wire clamp

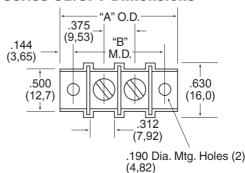
CFTQW, CFTDW,

CBDRW

Series CB/CFT With Mounting Ends						Without Mounting Ends	
Dimensions							
Number of Terminals	B ± .031 Mounting Dimensions (M.D.)		A ± .031 Overall Dimensions (O.D.)		C ± .031 Less Mounting Positions		
	Inches	Metric (mm)	Inches	Metric (mm)	Inches	Metric (mm)	
1	.750	19.05	1.062	26.98	.437	11.11	
2	1.125	28.57	1.437	36.51	.812	20.63	
3	1.500	38.10	1.812	46.03	1.187	30.16	
4	1.875	47.62	2.187	55.56	1.562	39.68	
5	2.250	57.15	2.562	65.08	1.937	49.21	
6	2.625	66.67	2.937	74.61	2.312	58.73	
7	3.000	76.20	3.312	84.13	2.687	68.26	
8	3.375	85.72	3.687	93.66	3.062	77.78	
9	3.750	95.25	4.062	103.18	3.437	87.31	
10	4.125	104.77	4.437	112.71	3.812	96.83	
11	4.500	114.30	4.812	122.23	4.187	106.36	
12	4.875	123.82	5.187	131.76	4.562	115.88	
13	5.250	133.35	5.562	141.28	4.937	125.41	
14	5.625	142.87	5.937	150.81	5.312	134.93	
15	6.000	152.40	6.312	160.33	5.687	144.46	
16	6.375	161.92	6.687	169.86	6.062	153.98	
17	6.750	171.45	7.062	179.38	6.437	163.51	
18	7.125	180.97	7.437	188.91	6.812	173.03	
19	7.500	190.50	7.812	198.43	7.187	182.56	
20	7.875	200.02	8.187	207.96	7.562	192.08	
21	8.250	209.55	8.562	217.48	7.937	201.61	
22	8.625	219.07	8.937	227.01	8.312	211.13	
23	9.000	228.60	9.312	236.53	8.687	220.66	
24	9.375	238.12	9.687	246.06	9.062	230.18	
25	9.750	247.65	10.062	255.58	9.437	239.71	
26	10.125	257.17	10.437	265.11	9.812	249.23	

Dimensions shown are ± 0.030"

Series CB/CFT Dimensions



^{*} Other materials available – contact factory or your local representative for additional information.