imall

Chipsmall Limited consists of a professional team with an average of over 10 year of expertise in the distribution of electronic components. Based in Hongkong, we have already established firm and mutual-benefit business relationships with customers from, Europe, America and south Asia, supplying obsolete and hard-to-find components to meet their specific needs.

With the principle of "Quality Parts, Customers Priority, Honest Operation, and Considerate Service", our business mainly focus on the distribution of electronic components. Line cards we deal with include Microchip, ALPS, ROHM, Xilinx, Pulse, ON, Everlight and Freescale. Main products comprise IC, Modules, Potentiometer, IC Socket, Relay, Connector. Our parts cover such applications as commercial, industrial, and automotives areas.

We are looking forward to setting up business relationship with you and hope to provide you with the best service and solution. Let us make a better world for our industry!



Contact us

Tel: +86-755-8981 8866 Fax: +86-755-8427 6832 Email & Skype: info@chipsmall.com Web: www.chipsmall.com Address: A1208, Overseas Decoration Building, #122 Zhenhua RD., Futian, Shenzhen, China



AC and CG3 Series



Agency Approvals

AGENCY	AGENCY FILE NUMBER
91 .	E320116*

*NOTE: CG3 7.5 product UL approval is currently pending

2 Electrode GDT Graphical Symbol



Additional Information



Datasheet AC Series



Datasheet CG3 Series



Resources

CG3 Series





Samples CG3 Series

Description

Littelfuse AC series two-electrode line protectors provide a high degree of surge protection in AC line applications. The two models, AC120 and AC240 are designed for use with 120VAC and 240VAC lines respectively. They are able to extinguish AC follow-on currents of at least 200A.

Littelfuse CG3 two electrode high voltage (1.0 - 7.5 KV) devices are designed for surge protection and high isolation applications, and for applications for which bias voltages or signal levels of several hundred volts are normally present.

Features

- Rugged ceramic-metal construction
- Low capacitance (<1.5 pF)
- Available in tape-andreel packaging
 Available with or

RoHS

 Available with or without leads

Applications

AC Series:

- Long branch circuits (AC wall outlet)
- Short branch circuits (at breaker box, computer, etc)

CG3 Series:

- CRT terminals
- CATV equipment
- Antennas

- Power supplies
- Test equipment
- Submersible pumps
- Medical electronics
- Power supplies
- Medical electronics

Gas Discharge Tubes AC and CG3 Series



Electrical Characteristics

	0	Device Specifications (at 25°C)								Life Ratings				
Part	Device Dimension Type	i	Breakd in Volts @100V/s)	;	Impulse Break- down in Volts (@100V/µs)	Impulse Break- down In Volts (@1 Kv/µsec)	Insulation Resistance		Arc Voltage (on state Voltage) @1Amp Min	Max Follow On Current ³	Nominal AC Discharge Current (10x1sec @50-60Hz)	AC Discharge Current (1 x 50Hz 9 cycles)	Nominal Impulse Discharge Current ⁴ (@8/20µs)	Max Surge Current ⁵ (@8/20µs)
Number	De	MIN	TYP	MAX	MAX		MIN	MAX	TYP					
AC1201	Α	230	285	340	500	550	10 GΩ (at 100V)	<1.5 pf	~ 25 V	200 Amps	5 A	65 A	10 shots 5kA	1 shot 10kA
AC2401	Α	480	600	720	1100	1200								
CG3 1.0 ¹	А	800	1000	1200	1400	1500		<1.5 pf	~ 25 V	200 Amps	N/A	N/A	10 shots 5kA	1 shot 10kA
CG3 1.11	А	880	1100	1320	1600	1700								
CG3 1.21	А	960	1200	1440	1700	1800								
CG3 1.31	Α	1040	1300	1560	1800	1900								
CG3 1.5 ¹	А	1200	1500	1800	1800	2000								
CG3 2.01	Α	1600	2000	2400	2500	2750								
CG3 2.5 ¹	Α	2000	2500	3000	3200	3500								
CG3 2.71	Α	2160	2700	3240	3600	4000	10 GΩ							
CG3 3.01	Α	2400	3000	3600	4000	4200	(at 100V)							
CG3 3.31	Α	2640	3300	3960	4600	4700								
CG3 4.0 ²	В	3200	4000	4800	5800	6000								
CG3 4.5 ²	В	3600	4500	5400	6150	6500								
CG3 5.0 ²	В	4000	5000	6000	7500	8000								
CG3 6.2 ^{2,7}	В	4960	6200	7440	8100	9500								
CG3 6.5 ^{2,7}	В	5200	6500	7800	9500	10000								
CG3 7.5 ^{2,6,7}	В	6000	7500	9000	10000	10600								

NOTES:

1. Refer to Production Dimensions section, outline A devices

2. Refer to Production Dimensions section, outline B devices

3. Tested to UL1449 - 120V r.ms. for AC120, 230V r.m.s. all others.

Conducted with suitable MOV connected in series.

4. 10 x [5(+) and 5(-)] applications 5kA @ 8/20µs

5. 1 x [1(+) and 1(-)] application 10kA @ 8/20µs

6. CG3 7.5 product UL approval is currently pending

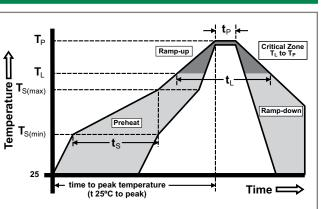
7. When ordering this item, use suffix code D004 when entering the part number. The older product version without D004 suffix code has been discontinued. Refer to Part Numbering System section for additional information.

Product Characteristics

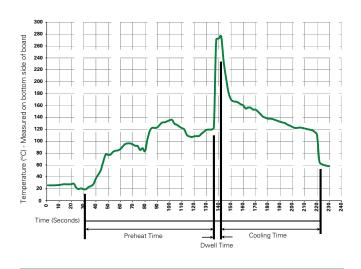
Materials	Core Outline A & B items: Device: Tin Plated 17.5±12.5 Microns Axial Outline A & B items: Device & Wire: Tin Plated 17.5±12.5 Microns				
Product Marking	LF Logo, Voltage and date code; Black ink positive print				
Glow to arc transition current	< 0.5Amps				
Glow Voltage	~ 140 Volts				
Storage and Operational Temperature	-40 to +90				

Soldering Parameters - Reflow Soldering (Surface Mount Devices)

Reflow Co	ndition	Pb – Free assembly		
	-Temperature Min (T _{s(min)})	150°C		
Pre Heat	-Temperature Max (T _{s(max)})	200°C		
	-Time (Min to Max) (t _s)	60 – 180 secs		
Average ra (T _L) to pea	amp up rate (LiquidusTemp k	3°C/second max		
$T_{S(max)}$ to T_L	- Ramp-up Rate	5°C/second max		
Reflow	-Temperature (T _L) (Liquidus)	217°C		
	-Temperature (t _L)	60 – 150 seconds		
PeakTemp	erature (T _P)	260 ^{+0/-5} °C		
Time with Temperatu	in 5°C of actual peak ıre (t _p)	10 – 30 seconds		
Ramp-dov	vn Rate	6°C/second max		
Time 25°C	to peakTemperature (T _P)	8 minutes Max.		
Do not exc	ceed	260°C		



Soldering Parameters - Wave Soldering (Thru-Hole Devices)



Soldering Parameters - Hand Soldering

Solder Iron Temperature: 350° C +/- 5°C Heating Time: 5 seconds max.

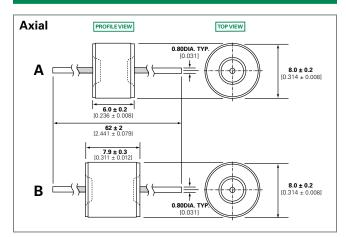
Recommended Process Parameters:

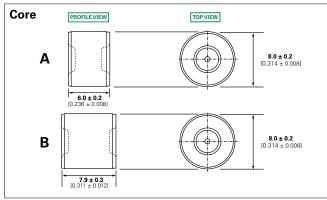
Wave Parameter	Lead-Free Recommendation		
Preheat:			
(Depends on Flux Activation Temperature)	(Typical Industry Recommendation)		
Temperature Minimum:	100° C		
Temperature Maximum:	150° C		
Preheat Time:	60-180 seconds		
Solder Pot Temperature:	280° C Maximum		
Solder Dwell Time:	2-5 seconds		

Gas Discharge Tubes AC and CG3 Series

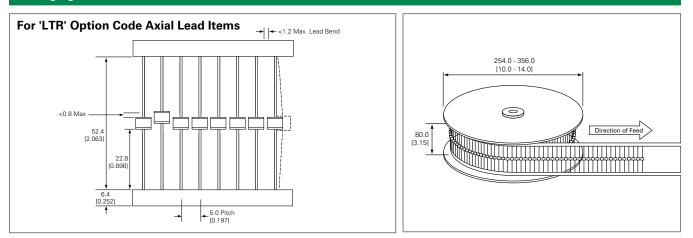


Device Dimensions





Packaging Dimensions



Series

Part Numbering System and Ordering Information

