imall

Chipsmall Limited consists of a professional team with an average of over 10 year of expertise in the distribution of electronic components. Based in Hongkong, we have already established firm and mutual-benefit business relationships with customers from, Europe, America and south Asia, supplying obsolete and hard-to-find components to meet their specific needs.

With the principle of "Quality Parts, Customers Priority, Honest Operation, and Considerate Service", our business mainly focus on the distribution of electronic components. Line cards we deal with include Microchip, ALPS, ROHM, Xilinx, Pulse, ON, Everlight and Freescale. Main products comprise IC, Modules, Potentiometer, IC Socket, Relay, Connector. Our parts cover such applications as commercial, industrial, and automotives areas.

We are looking forward to setting up business relationship with you and hope to provide you with the best service and solution. Let us make a better world for our industry!



Contact us

Tel: +86-755-8981 8866 Fax: +86-755-8427 6832 Email & Skype: info@chipsmall.com Web: www.chipsmall.com Address: A1208, Overseas Decoration Building, #122 Zhenhua RD., Futian, Shenzhen, China



Gas Discharge Tube (GDT) Products CG4 Series



RoHS

.....

CG4 Series



Agency Approvals

AGENCY	AGENCY FILE NUMBER
91	E320116

Two Electrode GDT Graphical Symbol



Description

Littelfuse CG4 Gas Discharge Tubes (GDT) series provides high levels of protection against fast rising transients caused by lightning disturbances. Offered in a miniature surface mount package, it has a surge rating of 3kA 8/20µs.

Littelfuse CG4 mini GDTs are high voltage (800-3000V) devices designed for surge protection and high isolation applications. It is also suitable for applications for which bias voltage or signal levels of several hundred volts are normally present.

This CG4 mini GDTs are also suitable for applications with bias voltages or signal levels of several hundred volts. It can be used in conjunction with Littelfuse MOV (Metal Oxide Varistor) to provide superior protection performance.

Features

- Voltage Ranges 800V to 3000V
- Non-Radioactive
- Ultra Low capacitance • Excellent response to (<0.8pF)
 - RoHS compliant and Lead-free
- fast rising transients3kA 8/20µs surge rating
- UL 1449 recognized
- Offered with two squared terminals

Applications

- CATV equipment
- Antennas
- Air conditioning
- EV Power Station
- Inverters/Variable Frequency Drives (VFD)
- IEEE 803.2 compliant Ethernet interfaces
- Power Supplies
- Medical electronics
- Test Equipment
- Renewable Energy



Gas Discharge Tube (GDT) Products CG4 Series

Electrical Characteristics

	Device Specifications (at 25°C)							Life Ratings				
Part	DC	Breakdo in Volts (@100V/s)	own	Impulse Break- down in Volts (@100V/µs)	Impulse Break- down In Volts (@1 kV/µs)	Insulation Resistance	Capaci- tance (@1MHz)	Max Impulse Discharge Current (8/20µs)	AC Dischage Current (50Hz, 1sec)	AC Dischage Current (Single, 9 Cycles)	Arc Voltage (On State Voltage @ 1Amp, 1Min)	Impulse Life (10/1000µs) (100A)
Number	MIN	TYP	MAX	MAX		MIN	MAX		MIN	MIN		MIN
CG40.8	640	800	960	1200	1300							
CG41.0	800	1000	1200	1400	1500							
CG41.2	960	1200	1440	1600	1700			10 Shots				
CG41.8	1440	1800	2160	2400	2500	100*	0.0 (@ (3kA)		10.4	001/	300
CG42.0	1600	2000	2400	2600	2700	1GΩ*	0.8pf	1 Chat at	3A	10A	20V	Shots
CG42.5	2000	2500	3000	3000	3200	1		1 Shot at 5kA				
CG42.7	2160	2700	3240	3200	3600							
CG43.0	2400	3000	3600	3500	3900	1						

Note:

* Insulation resistance measured at:

• 250Vdc for CG40.8,

500Vdc for CG41.0 8, CG41.0, CG41.8 and CG42.0,1000Vdc for CG42.5, CG42.7 and CG43.0

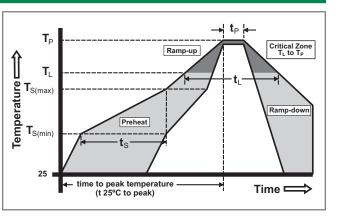
- 1000Vuc 101 CG42.3, CG42.7 and CG43.0

Product Characteristics

	Davias Tip Distant 175 + 12 5		
Materials	Device Tin Plated 17.5 ± 12.5 Microns Construction: Ceramic Insulator		
Storage and Operational Temperature	-40 to +90°C		

Soldering Parameters - Reflow Soldering (Surface Mount Devices)

Reflow Co	ndition	Pb – Free assembly		
Pre Heat	-Temperature Min (T _{s(min)})	150°C		
	-Temperature Max (T _{s(max)})	200°C		
	-Time (Min to Max) (t _s)	60 – 180 secs		
Average ra (T _L) to pea	amp up rate (LiquidusTemp k	3°C/second max		
$T_{S(max)}$ to T_{L}	- Ramp-up Rate	5°C/second max		
Reflow	-Temperature (T _L) (Liquidus)	217°C		
	-Temperature (t _L)	60 – 150 seconds		
PeakTemp	erature (T _P)	260 ^{+0/-5} °C		
Time within 5°C of actual peak Temperature (t _p)		10 – 30 seconds		
Ramp-dov	vn Rate	6°C/second max		
Time 25°C	to peakTemperature (T _P)	8 minutes Max.		
Do not exc	ceed	260°C		

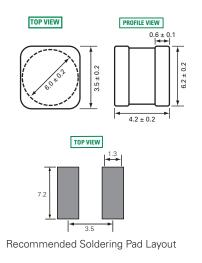


Gas Discharge Tube (GDT) Products CG4 Series

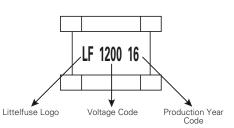


Device Dimensions

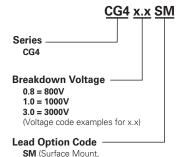
Dimensions in millimeters



Product Marking



Part Numbering System and Ordering Information



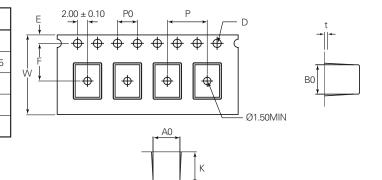
M (Surface Mount, two squared terminals)

Taping and Reel Specifications

A0

Unit = mm Item Spec Item Spec Ρ Е 8 ± 0.1 1.75 ± 0.1 P0 4.0 ± 0.1 D $\emptyset 1.55 \pm 0.05$ W 16.0 ± 0.3 Κ 6.5 ± 0.1 F 7.5 ± 0.1 t 0.4 ± 0.05

B0



Packaging Quantity:

 4.9 ± 0.1

1000 pcs per reel (13")1 reels per inner box10 inners box per carton10,000 pcs per full carton

 6.5 ± 0.1

