

Chipsmall Limited consists of a professional team with an average of over 10 year of expertise in the distribution of electronic components. Based in Hongkong, we have already established firm and mutual-benefit business relationships with customers from, Europe, America and south Asia, supplying obsolete and hard-to-find components to meet their specific needs.

With the principle of "Quality Parts, Customers Priority, Honest Operation, and Considerate Service", our business mainly focus on the distribution of electronic components. Line cards we deal with include Microchip, ALPS, ROHM, Xilinx, Pulse, ON, Everlight and Freescale. Main products comprise IC, Modules, Potentiometer, IC Socket, Relay, Connector. Our parts cover such applications as commercial, industrial, and automotives areas.

We are looking forward to setting up business relationship with you and hope to provide you with the best service and solution. Let us make a better world for our industry!



# Contact us

Tel: +86-755-8981 8866 Fax: +86-755-8427 6832

Email & Skype: info@chipsmall.com Web: www.chipsmall.com

Address: A1208, Overseas Decoration Building, #122 Zhenhua RD., Futian, Shenzhen, China









# Global Modular Fuse Holders

# **CH Series**



Insert Class CC fuse with the rejection feature facing the top.

### **CH Series**

The CH Series of modular fuse holders is designed to accommodate a multitude of fuses from around the world, including North American Class-CC, Midget, Class gR, aR HSF, PV Series, and IEC Industrial Cylindrical (Class qG and aM) in four physical sizes: 8x32, 10x38, 14x51 and 22x58mm.

Products are manufactured in accordance with IEC 60269-1 or IEC 60269-2. cURus and cULus compliance as indicated in the part number tables.

#### Key features and benefits include:

- Multiple-pole configurations
- · Finger-safe protection
- Lockout/tagout feature for added safety
- Optional "open fuse" indication
- 14x51 & 22x58 configurations are available with optional microswitches for remote "open fuse" indication, pre-breaking and fuse presence.
- Self-extinguishable UL 94V0 rated polyester material
- Multi-phase connections available for ganging poles
- Accepts wire security tags

# Modular Fuse Holder Selection Table (10 x 38 and CC)

#### **Part Numbers**

Series		Numbers	Max Voltage				No. of 17.5mm	Box	Terminal	SCCR	Cooper Bussmann	
Size	W/O Indication	W/Indication	& Current	UL	IEC	Phase Configuration	Modules*	Qty.	Rating	Rating	Fuses	
CHCC	CHCC1D	CHCC1DI**	UL	††		1-pole	1	12	75° Cu Wire Only	200kA	LP-CC, FNQ-R, KTK-R	
	CHCC2D	CHCC2DI**	600Vac/dc,	††		2-pole	2	6				
	CHCC3D	CHCC3DI**	30A	††		3-pole	3	4				
Class CC	-	CHCC1DI-48***	UL 48Vdc, 30A	††		1-pole	1	12				
CHPV	CHPV1	CHPV1I**	UL 1000Vdc, 30A IEC 1000Vdc, 32A (3.5 Watt)	111	•	1-pole	1	12	75° Cu Wire Only	33kA	PV Series	
	CHM1D	CHM1DI**	UL 600Vac/dc, 30A IEC 690Vac.	t	•	1-pole	1	12				
	CHM1DNX			5-10 H (1 - 5 15 6 1 1 1 1 1 1 1 1 1 1 1 1 1 1 1 1			1 Neutral Pole	1	12			
	CHM1DN	CHM1DNI**				1-pole + Neutral	2	6	75° Cu Wire Only	Rating varies depending on fuse used in holder.	FNQ, KLM, FNM, KTK, BAF, FWA, DCM, C10 Series,	
CHM	CHM2D	CHM2DI**		†	•	2-pole	2	6				
10X38 &	CHM3D	CHM3DI**	32A	t	•	3-pole	3	4				
Midget	CHM3DN	CHM3DNI**	(3 Watt)	2000 STREET STATE			3-pole + Neutral	4	3			AGU, BAN, FWC
	CHM4D	CHM4DI**	(o watt)		•	4-pole	4	3				
	202	CHM1DI-48***	UL 48Vdc, 30A IEC 48Vdc, 32A (3 Watt)	t	(*)	1-pole	1	12				

# MFH Wire Range and Torque - CH Series: CHCC, CHM & CHPV

Wire Range	Conductor Type 75°C Cu Wire Only	Conductors	Torque 20 lb-in 2.3 N•m	
18-12 AWG (0.8 - 4.0mm <sup>2</sup> )	Solid/Stranded	Single		
10 AWG (5.0mm <sup>2</sup> )	Solid	Single	25 lb-in (2.8 N•m)	
10-8 AWG (5.0 - 8.0mm <sup>2</sup> )	Stranded	Single		
18-14 AWG (0.8 - 2.5mm <sup>2</sup> )	Solid	Dural		
18-10 AWG (0.8 - 5.0mm <sup>2</sup> )	Stranded	Dual		

<sup>†</sup> UL Recognized (cURus)

**COOPER** Bussmann 0210 BU-SB10208 Page 1 of 6 Data Sheet 2053

<sup>††</sup> UL Listed (cULus)

<sup>†††</sup> UL Recognized, Standard 4248-1
\*Holder width as compared to standard 17.5mm module, i.e., 1 = 17.5mm 2 = 35mm.

<sup>\*\*90</sup>V miminum required for illumination
\*\*\*12V mininum required for illumination

# Modular Fuseholder Selection Table (8x32, 14x51, and 22x58)

## **Part Numbers**

Spripe/	Catalog Nur	nbers	Max				No. of 17.5mm	Box		Maximum		
Series/ Size	W/O Indication	W/Indication	Voltage & Current	IEC	UL	Phase Configuration	Modules*	Qty.	Wire Range	Torque		
	CH081D	CH081DI		•		1-pole	1	12	1 1C2 (10 C AMO)	0 F N (00: Ib)		
	CH081DNX	-		• 1		1 Neutral Pole	1	12	1-16mm <sup>2</sup> (18-6 AWG)	2.5 N•m (22in-lb)		
	CH081DNS	CH081DNSI		•		1-pole + Neutral	1	12	1-10mm <sup>2</sup> (18-8 AWG)	2.0 N•m (17.5in-lb)		
01100	CH081DN	CH081DNI	IEC 400Vac 25A	•		1-pole + Neutral	2	6				
CH08	CH082D	CH082DI		•		2-pole	2	6				
8X32	CH083D	CH083DI		•		3-pole	3	4	4 40 2 (40 0 0 0 0)	2.5 N•m (22in-lb)		
	CH083DNS	CH083DNSI		•		3-pole + Neutral	3	4	1-16mm <sup>2</sup> (18-6 AWG)			
	CH083DN	CH083DNI		•		3-pole + Neutral	4	3				
	CH084D	CH084DI		•		4-pole	4	3				
	CH141D	CH141DICH1		•	†	1-pole	1.5	6		_		
	CH141DMS	-14X51	UL/cURus 600Vac/dc, 40A (5 Watt) IEC 690Vac,	•		1-pole + Microswitch	1.5	6				
	CH141DNX	-		•		1 Neutral Pole	1.5	6				
	CH141DN	CH141DNI		•		1-pole + Neutral	3	3				
CH14	CH142D	CH142DI		(5 Watt)	•	†	2-pole	3	3	0.5.40	0.0 M (00' - 11)	
14X51	CH143D	CH143DI			•	†	3-pole	4.5	2			
	CH143DMS	-		•		3-pole + Microswitch	4.5	2	2.5-16mm <sup>2</sup> (14-6 AWG)	3.0 N•m (26in-lb)		
	CH143DN	CH143DNI		•		3-pole + Neutral	6	1				
	CH143DNMS	-	50A	•		3-pole + Neutral + Microswitch	6	1				
	CH144D	CH144DI		•		4-pole	6	1				
	CH221B	Net		•	†	1-pole	2	6				
	CH221BMS	Not	UL/cURus 600Vac/dc, 100A (9.5 Watt) IEC 690Vac,	•		1-pole + Microswitch	2	6				
	CH221BNX	Available		600Vac/dc, 100A (9.5 Watt) IEC 690Vac,	•		1 Neutral Pole	2	6			
	CH221BN	with			100A (9.5 Watt) IEC	•		1-pole + Neutral	4	3		
CH22	CH222B	local				•	†	2-pole	4	3	0.5.502 (4.4.4.0)(0)	4 O N (OF: Ib)
22X58	CH223B	neon				•	†	3-pole	6	2	2.5-50mm <sup>2</sup> (14-1 AWG)	4.0 N•m (35in-lb)
	CH223BMS	indication				•		3-pole + Microswitch	6	2		
	CH223BN	(remote			•	†	3-pole + Neutral	8	1			
	CH223BNMS	microswitch	125A	•		3-pole + Neutral + Microswitch	8	1				
	CH224B	only)		•		4-pole	8	1				

<sup>†</sup> UL Recognized (cURus)

## Recommended Cooper Bussmann™ Fuses:

**8x32** IEC Cylindrical - C08 Series

10x38 North American Class CC Fuses - LP-CC, FNQ-R, KTK-R

Fuses - FNQ, KTK, AGU, KLM, BAF, FNM, FWA, FWC, C10 Series, PV Series

14x51 Fuses - FWX, FWH, FWP & NON, C14 Series

22x58 Fuses - FWP, C22 Series

#### **Manual Multi-phase Construction** (8x32, 10x38, 14x51mm)

Additional poles can be added by using the accessories shown on page 2 of this data sheet. The following components are required for each additional pole, up to a maximum of 4-poles.

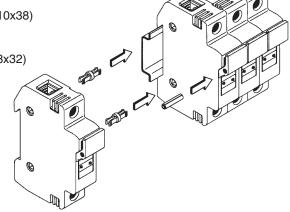
#### Part Number Description

JV-L Multi-pole Connector Kit (10x38)

CH810-HP 8x32 Handle Pin CH14-HP 14x51mm Handle Pin

AL-D Multi-pole Connector Kit (8x32)

**Contact Cooper Bussmann Application Engineering for more information.** 



0210 BU-SB10208 Page 2 of 6 Data Sheet 2053

<sup>††</sup> UL LIsted (cULus)

<sup>\*</sup>Holder width as compared to standard, i.e., 1 = 17.5mm module 2 = 35mm.

<sup>\*\*90</sup>V miminum required for illumination

# Accessories for use with the new CH Series of Modular Fuseholders

(For diagram of multi-phase construction, see page 2)

Accessory	For Use with Fuse Holders	Part Number	No. of Poles	Box Quantity
Multi-Phase Connection Links	CH08 and CH14 Series	AL-D	_	12
Multi-Phase Connection Kit*	CHM and CHCC Series	JV-L	-	_
Multi-Phase Handle Pins	CH08 Series	CH810-HP	_	12
Walti-i Hase Handle i ilis	CH14 Series	CH14-HP	_	12
	CH08 Series	C08NL	_	
Neutral Links	CH14 Series	C14NL	_	10
	CH22 Series	C22NL	_	
Operated-Fuse Micro-Switches	CH141 Series	CH14MS-1D	1	5
Operated-1 use Milcro-Switches	CH143 Series	CH14MS-3D	3	2
PLC Module (see page 6 for details)	CHM and CHCC Series	CH-PLC†	1	1
IP20 Kit	CH22 Series	CH22IP20	_	12
Lock Support	CH22 Series	CH22LS	_	5

<sup>\*</sup>Kit contains 3-Spring pins and 6-connection links †UL Listed (cULus)





Connection Links



Multi-Phase Handle Pins



Neutral Links





Programmable Logic Controller (PLC)

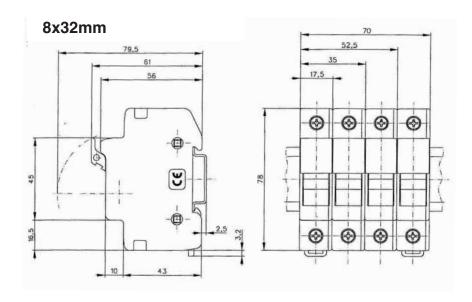




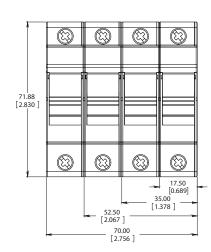
0210 BU-SB10208 Page 3 of 6 Data Sheet 2053

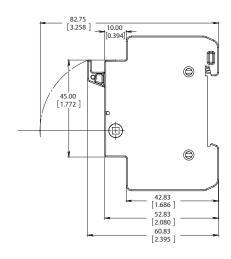


# **Dimensions - mm (in)**

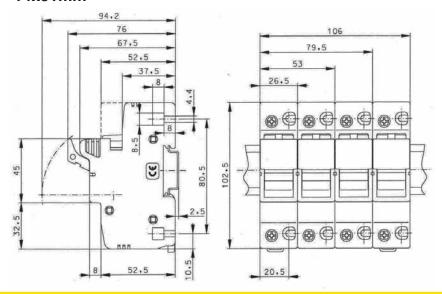


# 10x38mm





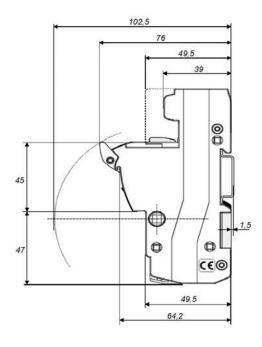
# 14x51mm

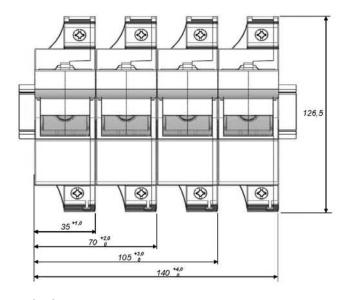


0210 BU-SB10208 Page 4 of 6 Data Sheet 2053 **COOPER Bussmann** 

# **Dimensions - mm (in)**

## 22x58mm





# **Using High Speed Fuses (Semiconductor Protection)**

The CH Series of modular fuse holders may be used in conjunction with Class gR and aR high speed fuses. The continuous load current should not exceed that shown in the tables below for specific high speed fuse types/amp ratings so that the watts loss of the fuse does not exceed the watts loss capability of the holder. High speed fuses may also need to be derated based on specific application and ambient temperature.

CHM Series (10x38)

High Speed Fuse	Maximum Continuous Amps	High Speed Fuse	Maximum Continuous Amps		
FWA-5A10F	5	FWC-6A10F	6		
FWA-10A10F	10	FWC-8A10F	8		
FWA-15A10F	14	FWC-10A10F	10		
FWA-20A10F	18	FWC-12A10F	12		
FWA-25A10F	20	FWC-16A10F	15		
FWA-30A10F	24	FWC-20A10F	16		
-	-	FWC-25A10F	19		
_	-	FWC-32A10F	21		

CH22 Series (22x58)

High Speed Fuse	Maximum Continuous Amps
FWP-20A22F	20
FWP-25A22F	25
FWP-32A22F	32
FWP-40A22F	40
FWP-50A22F	50
FWP-63A22F	58
FWP-80A22F	66
FWP-100A22F	78

# CH14 Series (14x51)

	,						
High Speed Fuse	Maximum Continuous Amps	High Speed Fuse	Maximum Continuous Amps	High Speed Fuse	Maximum Continuous Amps	High Speed Fuse	Maximum Continuous Amps
FWX-5A14F	5	FWH-5A14F	5	FWP-5A14F	5	FWP-32A14F	27
FWX-10A14F	10	FWH-10A14F	10	FWP-10A14F	10	FWP-40A14F	32
FWX-15A14F	15	FWH-15A14F	14	FWP-15A14F	14	FWP-50A14F	38
FWX-20A14F	20	FWH-20A14F	18	FWP-20A14F	18	-	-
FWX-25A14F	24	FWH-25A14F	21	FWP-25A14F	21	-	-
FWX-30A14F	27	FWH-30A14F	22	FWP-30A14F	22	-	-


Please contact Cooper Bussmann Application Engineering for more information regarding high speed fuse application.

0210 BU-SB10208 Page 5 of 6 Data Sheet 2053



# Remote Fuse Monitoring Accessory - CH-PLC

UL Class CC, Midget and IEC 10x38 fuses





## **Description**

A resetable three-phase remote fuse monitor that integrates with a Programmable Logic Controller (PLC) or other monitoring and control equipment.

#### **Specifications:**

- Power Input: 24Vdc / 5mASensing Voltage: 600V/30mA
- Output Signals: Digital 0Vdc (Low), 24Vdc (High)
  - 0Vdc Low Fuse is good
  - 24Vdc High Fuse has opened

When the fuse opens, the output signal is sent high and will remain high until the unit is reset

- · Rated Impulse Voltage: 8kV
- Local Indication: Two distinct LEDs indicate unit power (green) and open fuse (red). Upon the replacement of the fuse, the actuation of the reset switch will reset the open fuse LED
- · Flammability Rating: UL 94V0

#### Wiring:

 For power, signal and ground connections use 22-24AWG (0.25mm²) 300V rated wire

## **Emissions and Immunity Testing:**

- Electrostatic Discharge IEC 61000-4-2
- Electrical Fast Transient/Burst IEC 6100-4-4
- · Surge Immunity IEC61000-4-5

#### Packaging:

- · The CH-PLC is packaged individually
- · A single unit monitors up to three phases
- Package includes 0.11" (2.8mm) quick connects for power, signal and ground connections

## Minimum Circuit Voltage:

 Minimum circuit voltage required across the CH holder is 100Vac for the remote indication device to operate

### Installation Technique:

 Mounts on the left side of the fuse holder and mechanically interlocks with the fuse holder switch handle with hardware provided

#### IP20 Rating: Yes

#### **Environmental Data:**

Storage and Operating Temperature: -20°C to 75°C

#### **Agency Information:**

- UL 508
- · cULus to CSA Standard 22.2 No.14

#### **PLC Programming:**

- The CH-PLC signal line is designed to provide a digital input to a PLC I/O card.
- Programmable Logic Control program must be written to properly interpret the input signal to the PLC.

Data Sheet 2053

• The PLC program should check for consecutive high signals before taking action on a critical process.

De-energize all circuits before installing or removing any CH-PLC devices and follow all prescribed safety procedures.

The only controlled copy of this Data Sheet is the electronic read-only version located on the Cooper Bussmann Network Drive. All other copies of this document are by definition uncontrolled. This bulletin is intended to clearly present comprehensive product data and provide technical information that will help the end user with design applications. Cooper Bussmann reserves the right, without notice, to change design or construction of any products and to discontinue or limit distribution of any products. Cooper Bussmann also reserves the right to change or update, without notice, any technical information contained in this bulletin. Once a product has been selected, it should be tested by the user in all possible applications.

© 2010 Cooper Bussmann St. Louis, MO 63178 www.cooperbussmann.com

