

Chipsmall Limited consists of a professional team with an average of over 10 year of expertise in the distribution of electronic components. Based in Hongkong, we have already established firm and mutual-benefit business relationships with customers from, Europe, America and south Asia, supplying obsolete and hard-to-find components to meet their specific needs.

With the principle of "Quality Parts, Customers Priority, Honest Operation, and Considerate Service", our business mainly focus on the distribution of electronic components. Line cards we deal with include Microchip, ALPS, ROHM, Xilinx, Pulse, ON, Everlight and Freescale. Main products comprise IC, Modules, Potentiometer, IC Socket, Relay, Connector. Our parts cover such applications as commercial, industrial, and automotives areas.

We are looking forward to setting up business relationship with you and hope to provide you with the best service and solution. Let us make a better world for our industry!



Contact us

Tel: +86-755-8981 8866 Fax: +86-755-8427 6832

Email & Skype: info@chipsmall.com Web: www.chipsmall.com

Address: A1208, Overseas Decoration Building, #122 Zhenhua RD., Futian, Shenzhen, China









CH Modular, IP20 finger-safe DIN-Rail holders for Class CC, midget and PV fuses





Catalog symbol:

- CHCC (Class CC)
- CHM_ (UL® midget/IEC 10x38)
- CHPV_ (13/32 x 1-1/2 and 10x38 photovoltaic)

Description:

Eaton's Bussmann™ series CH DIN-Rail fuse holders are for UL Class CC and midget fuses, and IEC 10x38 fuses. They are available with and without indication in 1-, 2- and 3-pole IP20 finger-safe versions. A variety of accessories extends their application flexibility and they may be ganged together to meet specific application requirements.

For other Bussmann series CH fuse holders, please see the following data sheets.

Fuse class	Fuse size	Data sheet No.
Class J	30 and 60A	2141
	8x32mm	720147
IEC	14x51mm	10080
	22x58mm	10015

Specifications:

Ratings

- Volts
 - 600 V (or less) UL
 - 690 V (or less) IEC
 - 1000 Vdc (or less) photovoltaic (PV)
- Amps
 - 30 A UL
 - 32 A IEC
- Short-Circuit Current Rating (SCCR)
 - 33 kA photovoltaic
 - 200 kA RMS Sym. (CHCC, CHM*)
- * CHM SCCR is fuse interrupting rating dependent.

Agency information

- UL Listed File E14853, Guide IZLT, Recognized IZLT2
- UL Listed to E348242 and Guide IZMR (CHPV)
- CSA® File 47235, CHPV and CHM -Class 6225-30, CHCC - Class 6225-01
- IEC 60269-2 (CHM, CHPV)
- CCC
- · RoHS compliant

Mounting

• 35mm DIN-Rail

Wire range

- 75°C and 90°C Cu
- #18 to #4 (0.8mm² to 21.1mm²)
 - Solid
 - Stranded
 - Fine stranded

Terminals

- Single or dual conductors
- · Comb busbar
- Torque 30 Lb-In (3.4 N•m) maximum

Flammability

• UL 94V0, self-extinguishing

Storage and operating temperature

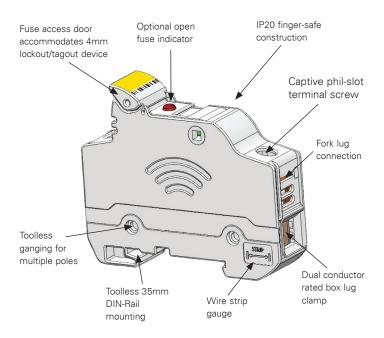
- -4°F (-20°C) to 194°F (90°C) indicating
- -4°F (-20°C) to 248°F (120°C) non-indicating

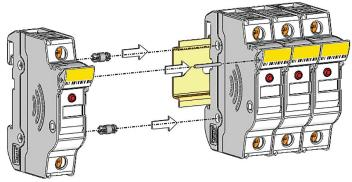


Features and benefits:

- High SCCR rated, UL Listed Class CC holder with optional open fuse indication for 600 Vac/dc and 48V dc (see catalog number table for details).
- Enhanced safety with IP20 finger-safe construction.
- UL Recognized midget and IEC 10x38 holders with factory assembled neutral pole option.
- · Agency ratings up to 1000 Vdc for use with PV fuses.
- Available remote PLC indication module.
- Wiring flexibility with terminals rated for use with 75°C or 90°C solid, stranded and fine stranded wire, and spade terminals and comb-bus bars. (Use any higher temperature insulations at the 90°C ampacity.)
- · Complete range of UL Listed and high SCCR rated one- and threephase finger-safe comb-bus bars and power feed lugs.

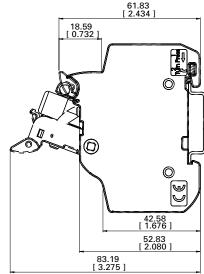
Features:

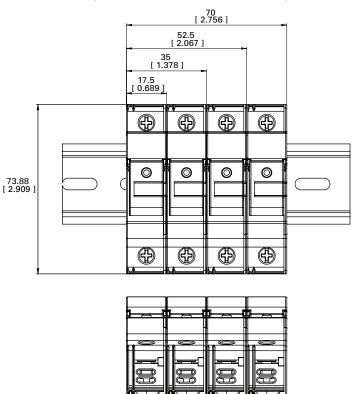


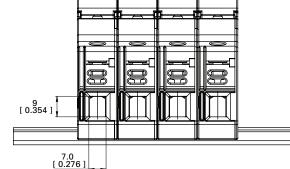


Gang multiple poles to meet application requirements using kit catalog number JV-L (gangs up to four poles).

Dimensions - mm (in):









UL midget and IEC 10x38 CHM holder catalog numbers

Catalog number		Volts and a	mps			Recommended				
With indication*	Without indication	UL	IEC	Agency marks	Poles	SCCR	Bussmann series fuses			
CHM1DIU	CHM1DU	_	COO \ //20 A	UR, CSA, IEC 60269-2, CCC	1	_	BAF, BAN, FNM, FNQ, FWA, FWC,			
CHM2DIU	CHM2DU	_			2	-				
CHM3DIU	CHM3DU	- 600 V/30 A			3					
CHM4DIU	CHM4DU	- 600 V/30 A	690 V/32 A		4	200 kA**				
CHM1DNIU	CHM1DNU	_		JEC 00000 0	1 + neutral	RMS Sym.				
CHM3DNIU	CHM3DNU	,		IEC 60269-2	3 + neutral	-	KLM, KTK, AGU, C10G , C10M			
CHM1DI-48U	_	48 Vdc/30 A	48 Vdc/32 A	UR, CSA, IEC 60269-2, CCC	1	-				
_	CHM1DNXU	_	690V/32 A	IEC 60269-2	-	N/A	N/A			
CHM1DCIU	CHM1DCU				1		600/690V			
CHM2DCIU	CHM2DCU	_	000 Vdc, 690 V, 32 A		2	-	BAF, BAN, FNM, FNQ, FWA, FWC,			
CHM3DCIU	CHM3DCU	_			3					
CHM4DCIU	CHM4DCU	600 Vac, 1000 Vdc, 30 A		690 V, 32 A	000 Vdc, 690 V, 32 A	UR, CSA, IEC 60269-2	IEC 60269-2		RMS	RMS Sym., 33 kA DC
526.6 5W.1266						1000Vdc PV-(amp)A10F, PV10M-(amp)				

^{*} All models require 90V minimum for illumination, except CHM1DI-48U that requires 15V minimum.



UL Class CC CHCC holder catalog numbers

Catalog number		_				
With indication*	Without indication	Volts / amps	Agency marks	Poles	SCCR	Recommended Bussmann series fuses
CHCC1DIU	CHCC1DU			1	200 kA RMS	LP-CC,
CHCC2DIU	CHCC2DU	600 V/30 A	III CCA CCC	2		
CHCC3DIU	CHCC3DU	_	UL, CSA, CCC	3	Sym.	FNQ-R, KTK-R
CHCC1DI-48U	_	48 Vdc/30 A	_	1	33 kA DC	

^{*} All models require 90V minimum for illumination, except CHCC1DI-48U that requires 15V minimum.

UL and IEC photovoltaic CHPV holder catalog numbers



Catalog number						
With indication	Without indication	Volts / amps	Agency marks	Poles	SCCR	Recommended Bussmann series fuses
CHPV1IU	CHPV1U		UL, CSA, , UL	1		PV-(amp)A10F,
CHPV2IU	CHPV2U	⁻ 1000 Vdc/30 A	4248-18, IEC 60269-1, CCC	2	⁻ 33 kA DC	PV10M-(amp)

^{*} All models require 90V minimum for illumination.

^{**} SCCR is limited to the interrupting rating of the installed fuse or 200kA, which ever is less.

CH Modular, IP20 finger-safe DIN-Rail holders for Class CC, midget and PV fuses

Accessories:

Bussmann series CH modular fuse holders can be applied using a variety of accessories that facilitate or simplify installation.

35mm DIN-Rails

- · Constructed of high strength stainless steel
- · Sold in 1 meter lengths
- · Available in high- or low-profile versions

Catalog numbers	Profile	Height
DRL35MMLO	Low	7.5mm
DRL35MMHI	High	15mm

Comb busbars



- Easily distribute power in single-or three-phase systems
- Flexible cut-to-length busbars do not compromise the finger-safe protection (requires using endcaps)
- 100 kA SCCR when protected by a max 200 A Class J fuse
- Single-phase busbars rated to 1000 Vdc and 100 A
- Three-phase busbars rated to 600 Vac/dc and 100 A
- Power feed terminals for single-and three-phase systems

Specifications:

Agency information

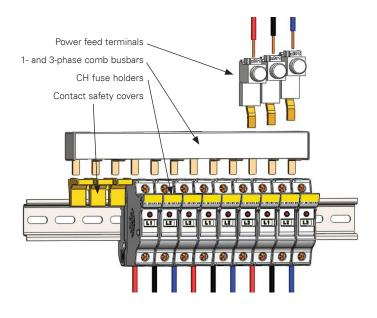
• UL 508, File E195399

Pitch

• 17.8mm

Ratings

- Volts
 - 600 Vac/dc max. (three-phase)
 - 1000 Vdc/600Vac max. (single-phase)
- Amps 100 A max.
- SCCR
 - 10 kA (default)
 - 100 kA (with upstream Class J max 200 A fuses)




Single-phase comb busbars



Available in 3, 6, 9, 12,15 and 57 pin constructions.

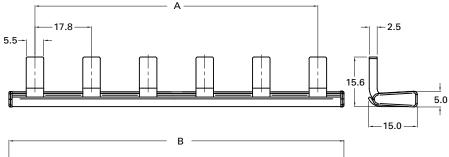
Three-phase comb busbars

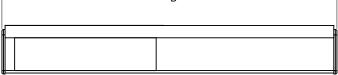


Available in 6, 9, 12, 15 and 57 pin constructions.

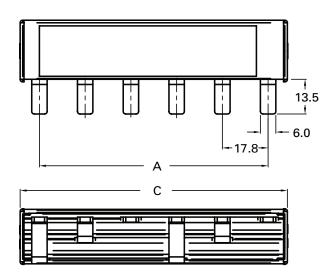
Comb busbar dimensions - mm:

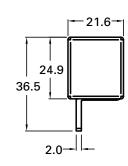
Single-phase





Three-phase





Single- and three-phase dimensions - mm

Poles	Α	В	С
3	35.6	52	_
6	89.0	106	104
9	142.4	160	159
12	195.8	208	214
15	249.2	272	266
57	996.8	1012	1009

All 15-pole or fewer comb busbars come with endcaps installed. If a comb busbar will be cut-to-length, order additional endcaps to maintain electrical protection.

End caps are sold in carton quantities of 50. Order ECAP1P for single-phase and ECAPMP for three phase.

Comb busbar catalog numbers:

Catalog number	Phase	Voltage	Amps	Number of pins	Endcaps
BB1P100M3				3	
BB1P100M6				6	— With endcaps assembled. If cut to
BB1P100M9	- 4000 / /		9	length, order additional endcaps	
BB1P100M12	— Single-phase	1000 vac	1000 Vdc 100 A		separately.
BB1P100M15	_			15	_
BB1P100M57					Without endcaps (order separately)
BB3P100M6				6	
BB3P100M9	-				With endcaps assembled. If cut to
BB3P100M12	Three-phase	600 V	100 A	12	 length, order additional endcaps separately.
BB3P100M15	_			15	
BB3P100M57				57 pin cuttable	Without endcaps (order separately)

Power feed terminals:

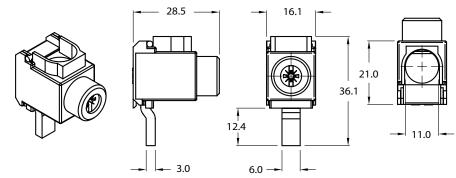
PWR1PLP



Single-phase, low profile power feed terminal

Ratings

- Volts 1000 Vac/dc
- Amps 115 A
- Wire range 1/0-10 AWG Cu, max torque 50 lb-in (5.6 N•m)
- Wire temp. rating 60°C*



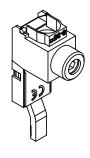
PWR35MM

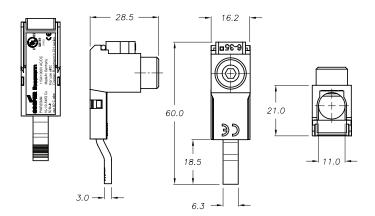


35mm² three-phase power feed terminal for three-phase busbars

Ratings

- Volts 1000 Vac/dc
- Amps 115 A
- Wire range 1/0-10 AWG Cu, max torque 50 lb-in (5.6 N•m)
- Wire temp. rating 60°C*





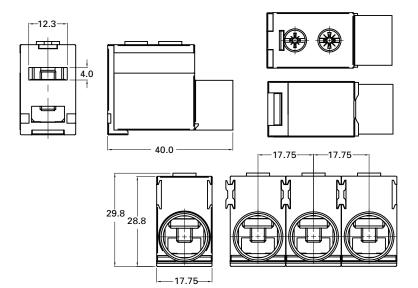
PWR50MM



50mm² direct feed power terminal

Ratings

- Volts 1000 Vac/dc
- Amps 115 A
- Wire range 1-14AWG Cu, max torque 35 lb-in (3.9 N•m)
- Wire temp. rating 75°C*



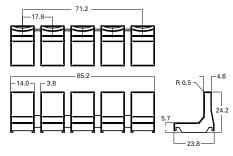
^{*} Higher temperature rated wire may be used with appropriate derating.

Comb busbar safety covers and end caps: FSCVR



Spare comb busbar pin safety protection covers (used to cover exposed pins on comb busbars). Sold in quantity of ten strips of five covers each. (FSCVR comes with five covers on a strip. Minimum order is 10 strips or 50 safety covers total.)



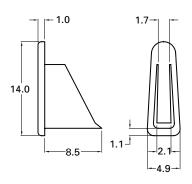


ECAP1P



End cap for single-phase comb busbars. Sold in quantity of fifty.

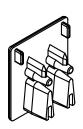


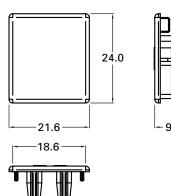


ECAPMP



End cap for three-phase comb busbars. Sold in quantity of fifty.







Accessory catalog numbers

Catalog number	Description	Carton quantity
PWR1PLP	Single-phase low-profile power feed terminal (115 A, 1000 Vac/dc)	10
PWR35MM	35mm² power feed terminal for three-phase busbar (115 A, 1000 Vac/dc)	10
PWR50MM	50mm ² direct power feed terminal (1000 Vac/dc)	10
ECAP1P	Single-phase busbar endcap	50
ECAPMP	Three-phase comb busbar end cap	50
FSCVR	Spare comb busbar pin safety protection covers	10 strips of five covers each, total 50 individual covers

CH Modular, IP20 finger-safe DIN-Rail holders for Class CC, midget and PV fuses

PLC remote fuse monitor



The Bussmann series resettable remote fuse monitor permits easy integration with a Programmable Logic Controller (PLC) or other monitoring and control equipment. Signals up to three-phases.

Specifications:

- Power input: 24 Vdc / 5 mA
- Sensing voltage: 600 V/30 mA
- Digital output signals
 - 0 Vdc (low) fuse is good
 - 24 Vdc (high) fuse has opened

When the fuse opens, the output signal is sent high and will remain high until the unit is reset.

- · Rated impulse voltage
 - 8 kV
- · Local indication
 - Two distinct LEDs indicate unit power (green) and open fuse (red)
 - Upon fuse replacement, the actuation of the reset switch will reset the open fuse LED
- · Flammability rating
 - UL 94V0

Wiring

For power, signal and ground connections use shielded twisted pair $22\text{-}24~\text{AWG}~(0.34\text{-}0.25~\text{mm}^2)~300~\text{V}$ rated wire.

Minimum circuit voltage

 Minimum circuit voltage required across the CH holder is 100 Vac for the remote indication device to operate

Installation

 Mounts on the left side of the fuse holder and mechanically interlocks with the fuse holder switch handle with hardware provided

Degree of protection

• Finger-safe IP20

Storage and operating temperature

• -4°F (-20°C) to 167°F (75°C)

Agency information

- UL 508
- cULus to CSA Standard 22.2 No.14

PLC programming

- The CH-PLC signal line is designed to provide a digital input to a PLC I/O card
- Programmable Logic Control program must be written to properly interpret the input signal to the PLC
- The PLC program should check for consecutive high signals before taking action on a critical process

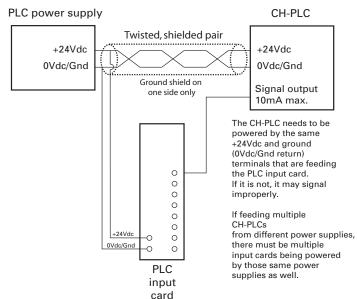
Packaging

- · The CH-PLC is packaged individually
- · A single unit monitors up to three phases
- Package includes 0.11" (2.8mm) quick connects for power, signal and ground connections

To order

• Specify catalog number CH-PLC

PLC wiring schematic



The only controlled copy of this data sheet is the electronic read-only version located on the Eaton network drive. All other copies of this document are by definition uncontrolled. This bulletin is intended to clearly present comprehensive product data and provide technical information that will help the end user with design applications. Eaton reserves the right, without notice, to change design or construction of any products and to discontinue or limit distribution of any products. Eaton also reserves the right to change or update, without notice, any technical information contained in this bulletin. Once a product has been selected, it should be tested by the user in all possible applications.

Eaton

1000 Eaton Boulevard Cleveland, OH 44122 Eaton.com

Bussmann Division 114 Old State Road Ellisville, MO 63021 United States Eaton.com/bussmannseries

© 2016 Eaton All Rights Reserved Printed in USA Publication No. 10430 — BU-MC15033 August 2016 Eaton and Bussmann are valuable trademarks of Eaton in the US and other countries. You are not permitted to use the Eaton trademarks without prior written consent of Eaton.

CSA is a registered trademark of the Canadian Standards Group. UL is a registered trademark of the Underwriters Laboratories, Inc.

For Eaton's Bussmann series product information, call 1-855-287-7626 or visit: Eaton.com/bussmannseries

Follow us on social media to get the latest product and support information.











