

Chipsmall Limited consists of a professional team with an average of over 10 year of expertise in the distribution of electronic components. Based in Hongkong, we have already established firm and mutual-benefit business relationships with customers from, Europe, America and south Asia, supplying obsolete and hard-to-find components to meet their specific needs.

With the principle of "Quality Parts, Customers Priority, Honest Operation, and Considerate Service", our business mainly focus on the distribution of electronic components. Line cards we deal with include Microchip, ALPS, ROHM, Xilinx, Pulse, ON, Everlight and Freescale. Main products comprise IC, Modules, Potentiometer, IC Socket, Relay, Connector. Our parts cover such applications as commercial, industrial, and automotives areas.

We are looking forward to setting up business relationship with you and hope to provide you with the best service and solution. Let us make a better world for our industry!



Contact us

Tel: +86-755-8981 8866 Fax: +86-755-8427 6832

Email & Skype: info@chipsmall.com Web: www.chipsmall.com

Address: A1208, Overseas Decoration Building, #122 Zhenhua RD., Futian, Shenzhen, China







Ergonomic multifunction joysticks

Distinctive features and specifications



Hall effect sensors	
Ergonomic and versatile design	
1 and 2 axis configurations	
Redundant outputs available	
Available with CAN bus and USB outputs	
Industry common mounting cutout	
and hole pattern	

MECHANICAL (FOR X AND Y AXIS)

Break Out Force: 5.6N (1.26lbf)Operating Force: 7.6N (1.70lbf)

Maximum Applied Force: 649.4N (146lbf)
Mechanical Angle of Movement: 40° (±20°)

Expected Life: 10 million cycles
Material: Glass reinforced nylon

Lever Action (Centering): Spring centering

ENVIRONMENTAL

- Operating Temperature: -40°C to 85°C (-40°F to 185°F)
- Storage Temperature: -40°C to 85°C (-40°F to 185°F)
- EMC Immunity Level (V/M): IEC 61000-4-3:2006
- EMC Emissions Level: IEC 61000-4-8:2009
- ESD: IEC 61000-4-2:2008

ELECTRICAL SENSOR

- Supply Voltage Range: 5.00V±0.01V
- Ratiometric output voltage: See options
- Reverse Polarity Max: -10V
- Transient Overvoltage Max: 16V
- Output Impedance: 2Ω
- Return to Center Voltage Tolerance: ±200mV initial
- Supply Current: 13mA per sensor

STANDARD PUSHBUTTON SWITCH CHARACTERISTICS/RATINGS

- Max Current / Voltage Rating with Resistive Load: 400mA 32VAC - 100mA 50VDC - 125mA 125VAC
- Low Level: 10mA @ 30mV (depending on the chosen switch)
- Electrical Life: 1 million cycles 5A @ 28 VDC resistive snap-action (depending on the chosen switch)
- Mechanical Life: 1 million cycles
- Environmental Seal: IP67
- Action: Momentary, pushbutton
- Operating Force: 7N±3N (1.57lbf±0.67lbf)
- Total Travel: 1.9mm (0.07in) ±0.3mm (0.01in)

CAN OUTPUT VERSION

- Supply Voltage Range (VDC): 6V to 35V
- CAN Versions: CAN bus J1939, CANopen

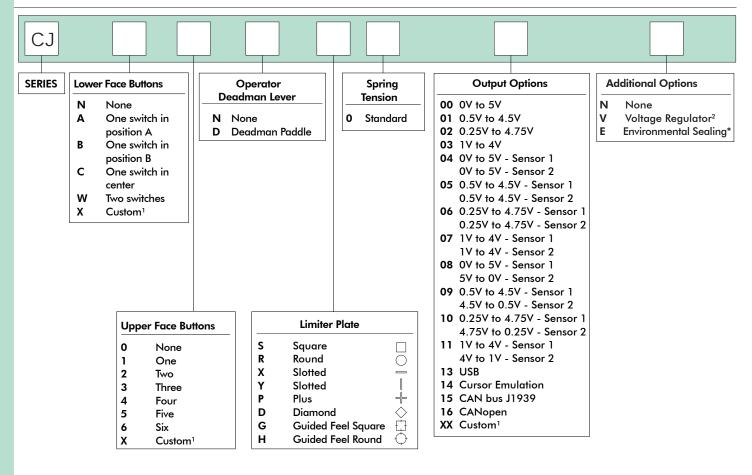
NOTES:

- All values are nominal.
- Exact specifications may be subject to configuration.
- Contact Technical Support for the performance of your specific configuration.

Note: The company reserves the right to change specifications without notice

Ergonomic multifunction joysticks

Overview



NOTES:


- 1. Contact Technical Support for custom options.
- 2. Not available on dual output.



*Environmental sealing level available up to IP63. Dependent upon handle configuration.

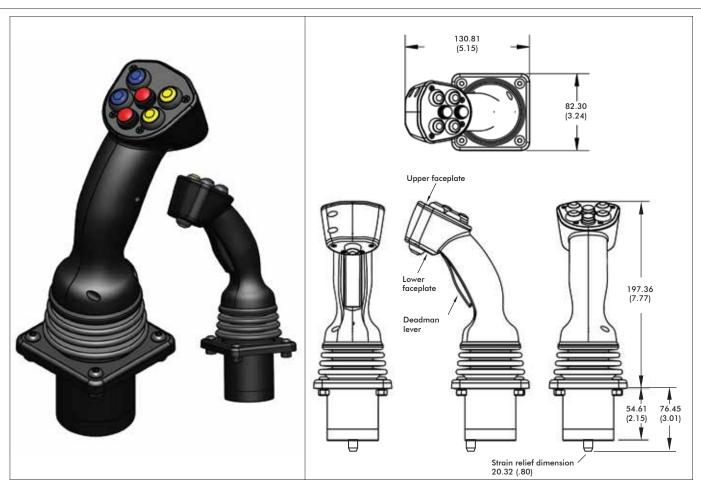


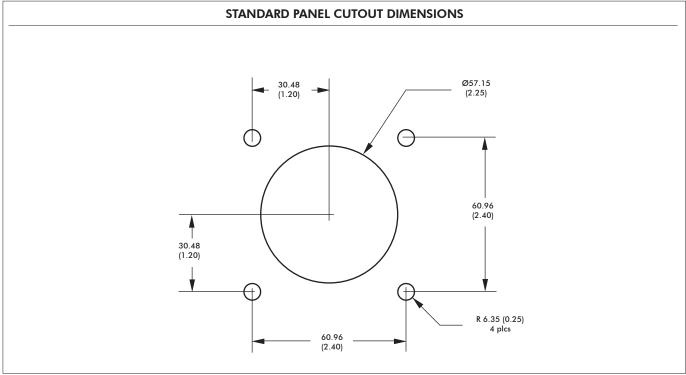
Mounting accessories. Standard hardware includes: 4 Phil. screws (6-32x7/8).



Ergonomic multifunction joysticks

Overview






NOTE:

Dimensions are in mm/(in).

Note: The company reserves the right to change specifications without notice.

Ergonomic multifunction joysticks

Overview



¹ Voltage outputs are ratiometric to supply voltage

Ergonomic multifunction joysticks

Overview

USB

USB

Featuring USB 2.0 HID compliant interface, APEM's USB joysticks are recognized as standard HID "game controller" devices. Adhering to the HID specification, APEM's USB joysticks are plug-and-play with most versions of Windows. Joystick button and axis assignments are dependent upon the controlled application.

FEATURES

- USB 2.0 HID compliant "game controller" device
- Easy to install and operate
- Functions determined by controlled application

SUPPLIED WIRING

USB: USB Male Type A Connector with overmolded cable

CURSOR EMULATION

The Cursor Emulation option converts multi-axis joystick output into a mouse, trackball, or cursor control device. The joystick's internal microprocessor converts absolute axis position into a cursor velocity, which is translated as a relative trackball or mouse position.

APPLICATIONS

The Cursor Emulation option is ideal for vehicle applications subjected to dirt and high vibration which makes operating a traditional cursor control device difficult. The Cursor Emulation option is widely used in shipboard and military applications.

FEATURES

- · HID compliant "pointing device"
- Plug-and-play with USB option

SUPPLIED WIRING

USB: USB Male Type A Connector with overmolded cable

Note: The company reserves the right to change specifications without notice

Ergonomic multifunction joysticks

Overview

CAN BUS

CAN bus J1939

APEM's CJ CAN bus joysticks conform to the SAE J1939 serial bus specification used for communications between electronic control units and vehicle components. The CJ CAN bus option provides I/O extension for up to 24 digital and 11 analog inputs.

ELECTRICAL SPECIFICATIONS					
Supply Voltage:	6VDC to 35 VDC				
 Supply Current: 	15mA min. +5mA per LED. +10mA per axis				

WIRING SPECIFICATION				
 Red Wire: Black Wire: Green Wire: White Wire: Blue Wire: Orange Wire: 	Supply Power Ground CAN high data CAN low data Identifier Select LSB Identifier Select MSB			

ENVIRONMENTAL			
Operating temperature:Storage temperature:	-25°C to +70°C (-13°F to +158°F) -40°C to +70°C (-40°F to +158°F)		

CONNECTOR OPTIONS:

• Cable assembly with Deutsch DT04 style plugs

CAN bus CONFIGURATION

• Contact Technical Support for assistance

CANopen

• Contact Technical Support for assistance with CANopen configuration.

Ergonomic multifunction joysticks

Overview

ADDITIONAL OUTPUT OPTIONS

VOLTAGE REGULATOR

The Voltage Regulator is a multi-wired analog option used to mate to a variety of industrial control voltages. The Voltage Regulator may be used when the supply or output voltage is greater than 5V or when bipolar output is required.

User Specified Output Voltage:

- 0-5VDC
- 0-10VDC
- ±5VDC
- ±10VDC

ELECTRICAL SPECIFICATIONS

Supply Voltage: (Output Voltage + 1VDC) to 30VDC Supply Current: 90mA max

