# imall

Chipsmall Limited consists of a professional team with an average of over 10 year of expertise in the distribution of electronic components. Based in Hongkong, we have already established firm and mutual-benefit business relationships with customers from, Europe, America and south Asia, supplying obsolete and hard-to-find components to meet their specific needs.

With the principle of "Quality Parts, Customers Priority, Honest Operation, and Considerate Service", our business mainly focus on the distribution of electronic components. Line cards we deal with include Microchip, ALPS, ROHM, Xilinx, Pulse, ON, Everlight and Freescale. Main products comprise IC, Modules, Potentiometer, IC Socket, Relay, Connector. Our parts cover such applications as commercial, industrial, and automotives areas.

We are looking forward to setting up business relationship with you and hope to provide you with the best service and solution. Let us make a better world for our industry!



# Contact us

Tel: +86-755-8981 8866 Fax: +86-755-8427 6832 Email & Skype: info@chipsmall.com Web: www.chipsmall.com Address: A1208, Overseas Decoration Building, #122 Zhenhua RD., Futian, Shenzhen, China



# Simple 90V, 25mA, Temperature Compensated, Constant Current, LED Driver IC

#### **Features**

- 5.0 90V operating range (V<sub>A-B</sub>)
- 25mA ±10% at 5.0 90V
- ▶ 0.01%/°C typical temperature coefficient
- No external components (two terminal device)
- Can be paralleled for higher current

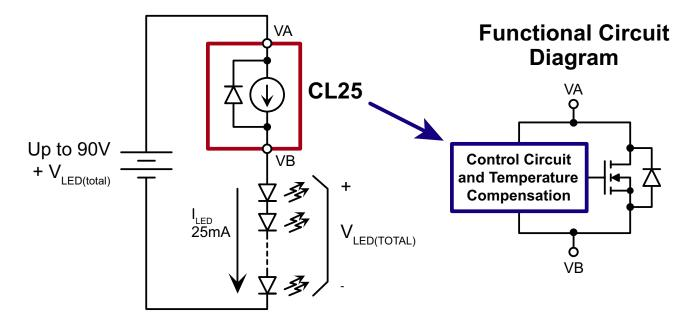
# Applications

- LED channel lighting
- Industrial lamp indicators
- Accent lighting

#### **General Description**

The Supertex CL25 is a high voltage, temperature compensated, constant current source. The device is trimmed to provide a constant current of 25mA±10% at an input voltage of 5.0 - 90V. No external components are required. The device can be used as a two terminal constant current source or constant current sink.

A typical application for the CL25 is to drive LEDs with a constant current of 25mA. Multiple CL2s can also be used in parallel to provide higher currents such as 50mA, 75mA or 100mA. The device is available in TO-92 and TO-243AA (SOT-89) packaging.



#### **Typical Application Circuit**

# **Ordering Information**

Dovice	Package Options						
Device	TO-92	TO-243AA (SOT-89)					
CL25	CL25N3-G	CL25N8-G					

-G indicates package is RoHS compliant ('Green')



# **Thermal Characteristics**

Package	Power Dissipation @T <sub>A</sub> = 25°C (W)	θ <sub>JC</sub> (°C/W)	θ <sub>JA</sub> (°C/W)		
TO-92	0.6	125	170		
TO-243AA (SOT-89)	1.3*	15	78*		

\* Mounted on FR4 board; 25mm x 25mm x 1.57mm

# **Absolute Maximum Ratings**

Parameter	Value
Operating voltage, $V_{A-B}$	100V
Operating junction temperature, $T_J$	-40°C to +125°C
Storage temperature, T <sub>s</sub>	-55°C to +150°C


Absolute Maximum Ratings are those values beyond which damage to the device may occur. Functional operation under these conditions is not implied. Continuous operation of the device at the absolute rating level may affect device reliability. All voltages are referenced to device ground.

# **Electrical Characteristics**

 $(T_A = 25^{\circ}C \text{ unless otherwise specified})$ 

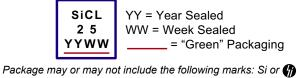
Sym	Parameter		Тур	Мах	Units	Conditions
V <sub>A-B</sub>	Operating voltage	5.0	-	90	V	
I <sub>A-B</sub>	Current regulation	22.5	25	27.5	mA	V <sub>A-B</sub> = 5.0V - 90V
$\Delta I_{A-B} / \Delta T$	I <sub>A-B</sub> temperature coefficient	-	0.01	-	%/ºC	$V_{A-B} = 45V, T_{J} = -40^{\circ}C \text{ to } +100^{\circ}C$
TJ	Operating junction temperature	-40	-	125	°C	
R <sub>A-B</sub>	Dynamic resistance	-	300	-	kΩ	

**Pin Configuration** 

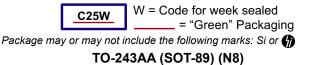


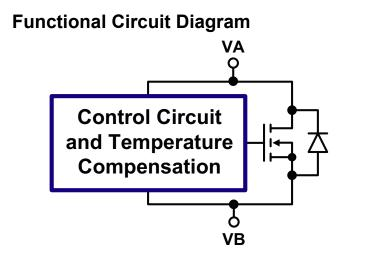
NC = No Connect

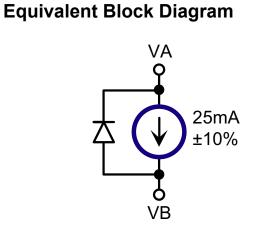
# **Product Marking**



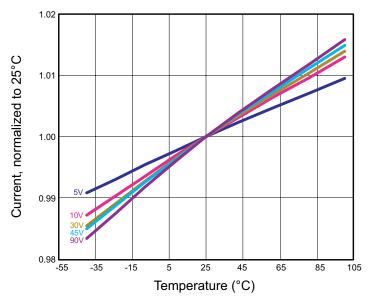
TO-92 (N3)



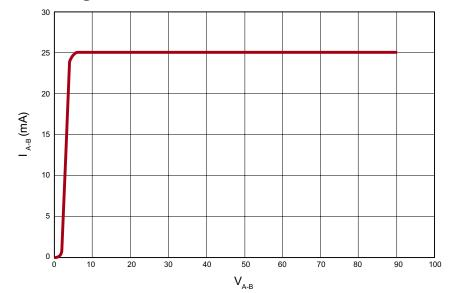




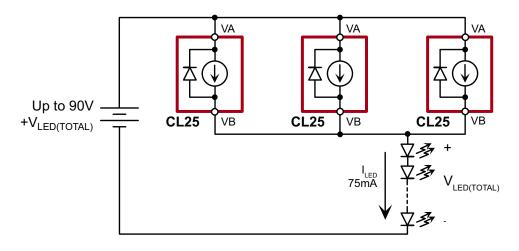
# **Temperature Characteristics**



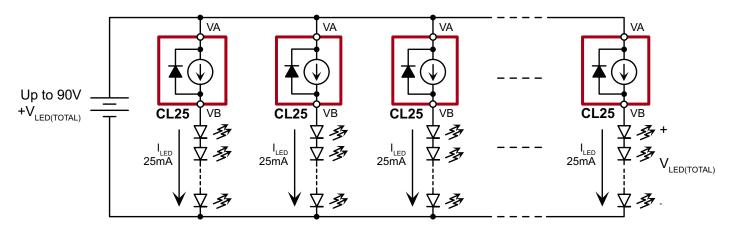
**Output Current vs Voltage** 



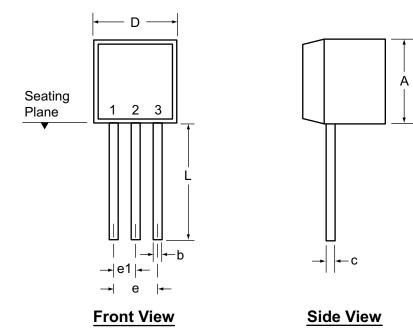
# **CL25 for Multiple LED Strings**

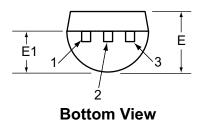


# **CL25 for Higher Current**



# 3-Lead TO-92 Package Outline (N3)





Symbol		Α	b	С	D	E	E1	е	e1	L
Dimensions (inches)	MIN	.170	.014†	.014 <sup>†</sup>	.175	.125	.080	.095	.045	.500
	NOM	-	-	-	-	-	-	-	-	-
	MAX	.210	.022†	.022†	.205	.165	.105	.105	.055	.610*

JEDEC Registration TO-92.

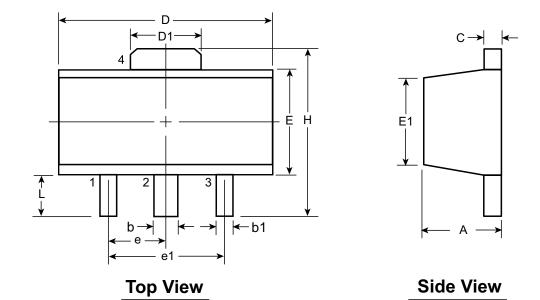
\* This dimension is not specified in the JEDEC drawing.

*†* This dimension differs from the JEDEC drawing.

Drawings not to scale.

Supertex Doc.#: DSPD-3TO92N3, Version E041009.

# 3-Lead TO-243AA (SOT-89) Package Outline (N8)



Symbo	ol	Α	b	b1	С	D	D1	E	E1	е	e1	Н	L
Dimensions (mm)	MIN	1.40	0.44	0.36	0.35	4.40	1.62	2.29	2.00†		3.00 BSC	3.94	0.73 <sup>†</sup>
	NOM	-	-	-	-	-	-	-	-			-	-
	MAX	1.60	0.56	0.48	0.44	4.60	1.83	2.60	2.29		200	4.25	1.20

JEDEC Registration TO-243, Variation AA, Issue C, July 1986.

*†* This dimension differs from the JEDEC drawing

Drawings not to scale.

Supertex Doc. #: DSPD-3TO243AAN8, Version F111010.

**Supertex inc.** does not recommend the use of its products in life support applications, and will not knowingly sell them for use in such applications unless it receives an adequate "product liability indemnification insurance agreement." **Supertex inc.** does not assume responsibility for use of devices described, and limits its liability to the replacement of the devices determined defective due to workmanship. No responsibility is assumed for possible omissions and inaccuracies. Circuitry and specifications are subject to change without notice. For the latest product specifications refer to the **Supertex inc.** (website: http://www.supertex.com)

©2011 Supertex inc. All rights reserved. Unauthorized use or reproduction is prohibited.