

Chipsmall Limited consists of a professional team with an average of over 10 year of expertise in the distribution of electronic components. Based in Hongkong, we have already established firm and mutual-benefit business relationships with customers from, Europe, America and south Asia, supplying obsolete and hard-to-find components to meet their specific needs.

With the principle of "Quality Parts, Customers Priority, Honest Operation, and Considerate Service", our business mainly focus on the distribution of electronic components. Line cards we deal with include Microchip, ALPS, ROHM, Xilinx, Pulse, ON, Everlight and Freescale. Main products comprise IC, Modules, Potentiometer, IC Socket, Relay, Connector. Our parts cover such applications as commercial, industrial, and automotives areas.

We are looking forward to setting up business relationship with you and hope to provide you with the best service and solution. Let us make a better world for our industry!



Contact us

Tel: +86-755-8981 8866 Fax: +86-755-8427 6832

Email & Skype: info@chipsmall.com Web: www.chipsmall.com

Address: A1208, Overseas Decoration Building, #122 Zhenhua RD., Futian, Shenzhen, China










Cree® PLCC4 3 in 1 SMD LED CLV1A-FKB



PRODUCT DESCRIPTION

Cree PLCC full-color LEDs offer highintensity light output and a wide viewing angle in an industry-standard package. Designed to work in a wide array of environmental conditions, Cree PLCC full-color LEDs are suited for indoor video screen, decorative lighting and amusement applications.

FEATURES

- Size (mm):3.2 x 2.8
- Dominant Wavelength: Red (619 - 624nm)
 Green (520 - 540nm)
 Blue (460 - 480nm)
- Luminous Intensity (mcd)
 Red (355 900)
 Green (560 1400)
 Blue (180 505)
- Moisture Sensitivity Level: 5a
- Lead-Free
- RoHS Compliant

APPLICATIONS

- Full-Color Video Screen
- · Decorative lighting
- Amusement



ABSOLUTE MAXIMUM RATINGS $(T_A = 25^{\circ}C)$

Items	Symbol	Ab	IIia			
Items		R	G	В	Unit	
Forward Current Note 1	$I_{_{\rm F}}$	50	25	25	mA	
Peak Forward Current Note 2	I_{FP}	200	100	100	mA	
Reverse Voltage	V_R	5	5	5	V	
Power Dissipation	$P_{_{D}}$	130	100	100	mW	
Operation Temperature	T_{opr}		°C			
Storage Temperature	T_{stg}		-40 ~ +100			
Junction Temperature	T _J	110	110	110	°C	
Junction/ambient 1 chip on	R _{THJA}	450	400	450	°C/W	
Junction/ambient 3 chips on	R _{THJA}	650 580 680		680	°C/W	
Junction/solder point 1 chip on	R _{THJS}	300	280	300	°C/W	
Junction/solder point 3 chips on	R _{THJS}	450	430	480	°C/W	

Note: 1. Single-color light.

2. Pulse width ≤ 0.1 msec, duty $\leq 1/10$.

TYPICAL ELECTRICAL & OPTICAL CHARACTERISTICS $(T_A = 25^{\circ}C)$

Characteristics	Condition	Symbol		Unit		
Characteristics			R	G	В	Unit
Dominant Wavelength	I _F = 20 mA	λ _{DOM}	619~624	520~540	460~480	nm
Spectral bandwidth at 50% I_{REL} max	$I_F = 20 \text{ mA}$	Δλ	24	38	28	nm
Famurand Vallege	I _F = 20 mA	$V_{F(avg)}$	2.0	3.2	3.2	V
Forward Voltage		$V_{F(max)}$	2.6	4.0	4.0	V
Luminous Intensity	I _F = 20 mA	I _{V(min)}	355	560	180	mcd
		$I_{V(avg)}$	550	850	320	mcd
Reverse Current (max)	$V_R = 5 V$	I_R	10	10	10	μΑ



INTENSITY BIN LIMIT ($I_F = 20 \text{ mA}$)

Red

Bin Code	Min.(mcd)	Max.(mcd)			
Н	355	450			
hj	403	505			
J	450	560			
km	505	635			
K	560	710			
np	635	805			
М	710	900			

Green

-:: ·							
Min.(mcd)	Max.(mcd)						
560	710						
635	805						
710	900						
805	1010						
900	1120						
1010	1260						
1120	1400						
	560 635 710 805 900 1010						

Blue

Bin Code	Min.(mcd)	Max.(mcd)				
Е	180	224				
bc	202	252				
F	224	280				
de	252	318				
G	280	355				
fg	318	403				
Н	355	450				
hj	403	505				

Tolerance of measurement of luminous intensity is $\pm 10\%$.

COLOR BIN LIMIT ($I_F = 20 \text{ mA}$)

Red

Bin Code	Min.(nm)	Max.(nm)		
RB	619	624		

Green

Bin Code	Min.(nm)	Max.(nm)
G7	520	525
G23	522.5	527.5
G8	525	530
G45	527.5	532.5
G9	530	535
G67	532.5	537.5
Ga	535	540

Blue

Bin Code	Min.(nm)	Max.(nm)
В3	460	465
B23	462.5	467.5
B4	465	470
B45	467.5	472.5
B5	470	475
B67	472.5	477.5
В6	475	480

Tolerance of measurement of dominant wavelength is ± 1 nm.



ORDER CODE TABLE*

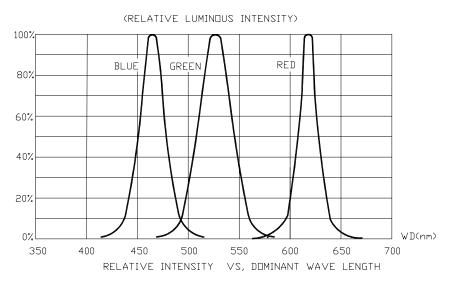
		Luminous In	tensity (mcd)	Dominant Wavelength (nm)	
Kit Number	Color	Min.	Max.	Color Bin	Min. (nm)	Color Bin	Max. (nm)	Package
	Red	355	900	RB	619	RB	624	Reel
CLV1A-FKB-CHMKPEHBB7a363	Green	560	1400	G7	520	Ga	540	Reel
	Blue	180	450	В3	460	В6	480	Reel
	Red	355	900	RB	619	RB	624	Reel
CLV1A-FKB-CHMKPEHBB7a463	Green	560	1400	G7	520	Ga	540	Reel
	Blue	180	450	B4	465	В6	480	Reel
	Red	Any 1 Intensity bin f	rom H(355) - K(710)	RB	619	RB	624	Reel
CLV1A-FKB-CH1K1E1BB7R3S3	Green	Any 1 Intensity bin from K(560) - N(1120)		Any 1 hue bin from G7(520) - Ga(540)				Reel
	Blue	Any 1 Intensity bin f	rom E(180) - G(355)	Any 1 h	ue bin from	B3(460) -	B5(475)	Reel
	Red	Any 1 Intensity bin f	rom H(355) - K(710)	RB	619	RB	624	Reel
CLV1A-FKB-CH1K1E1BB7R4S3	Green	Any 1 Intensity bin fr	Any 1 hue bin from G7(520) - Ga(540)				Reel	
	Blue	Any 1 Intensity bin f	rom E(180) - G(355)	Any 1 h	ue bin from	B4(465) -	B6(480)	Reel
	Red	Any 1 Intensity bin f	from J(450) - M(900)	RB	619	RB	624	Reel
CLV1A-FKB-CJ1M1F1BB7R3S3	Green	Any 1 Intensity bin fr	rom M(710) - P(1400)	Any 1 h	ue bin from	n G7(520) -	Ga(540)	Reel
	Blue	Any 1 Intensity bin f	from F(224) - H(450)	Any 1 h	ue bin from	n B3(460) -	B5(475)	Reel
	Red	Any 1 Intensity bin f	from J(450) - M(900)	RB	619	RB	624	Reel
CLV1A-FKB-CJ1M1F1BB7R4S3	Green	Any 1 Intensity bin fr	rom M(710) - P(1400)	Any 1 h	ue bin from	n G7(520) -	Ga(540)	Reel
	Blue	Any 1 Intensity bin f	from F(224) - H(450)	Any 1 h	ue bin from	n B4(465) -	B6(480)	Reel
CLV1A-FKB-CK1N1G1BB7R4S3	Red	Any 1 Intensity bin f	rom K(560) - M(900)	RB	619	RB	624	Reel
	Green	Any 1 Intensity bin fr	rom N(900) - P(1400)	Any 1 h	ue bin from	n G7(520) -	Ga(540)	Reel
	Blue	Any 1 Intensity bin f	rom G(280) - H(450)	Any 1 h	ue bin from	B4(465) -	B6(480)	Reel

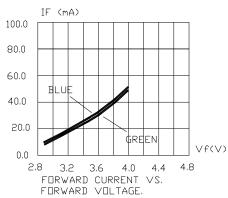
Notes:

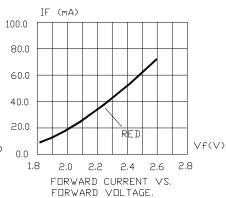
- 1. The above kit numbers represent the order codes which include multiple intensity-bin and color-bin codes. Only one intensity-bin code and one color-bin code will be shipped on each reel. Single intensity-bin code and single color-bin code will be orderable in certain quantities. For example, any 1 intensity bin from H M means only 1 intensity bin (H or J or K or M) will be shipped by Cree. For example, any 1 color bin from G7 Ga means only 1 color bin (G7 or G8 or G9 or Ga) will be shipped by Cree.
- 2. Please refer to the "Cree LED Lamp Reliability Test Standards" document for reliability test conditions.
- 3. Please refer to the "Cree LED Lamp Soldering & Handling" document for information about how to use this LED product safely.

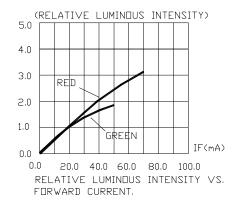


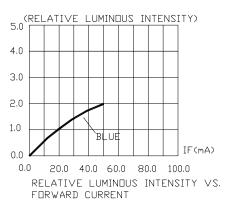
GRAPHS







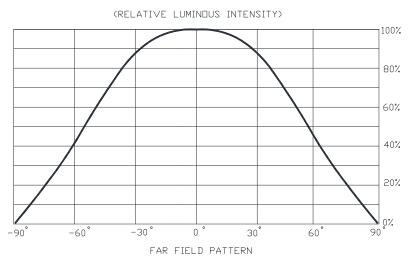


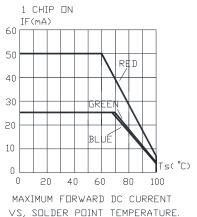


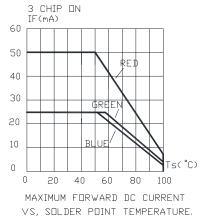
The above data are collected from statistical figures that do not necessarily correspond to the actual parameters of each single LED. Hence, these data will be changed without further notice.

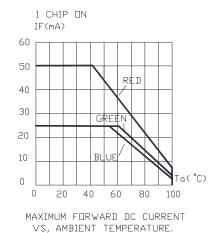


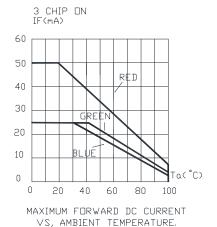
GRAPHS









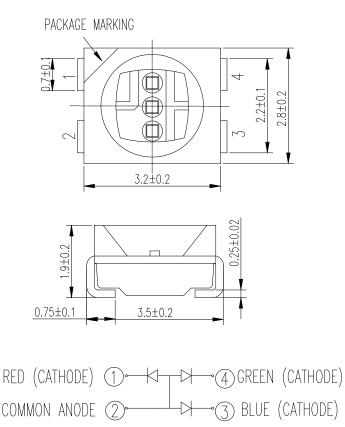


The above data are collected from statistical figures that do not necessarily correspond to the actual parameters of each single LED. Hence, these data will be changed without further notice.



MECHANICAL DIMENSIONS

All dimensions are in mm.



NOTES

RoHS Compliance

The levels of environmentally sensitive, persistent biologically toxic (PBT), persistent organic pollutants (POP), or otherwise restricted materials in this product are below the maximum concentration values (also referred to as the threshold limits) permitted for such substances, or are used in an exempted application, in accordance with EU Directive 2002/95/EC on the restriction of the use of certain hazardous substances in electrical and electronic equipment (RoHS), as amended through April 21, 2006.

Vision Advisory Claim

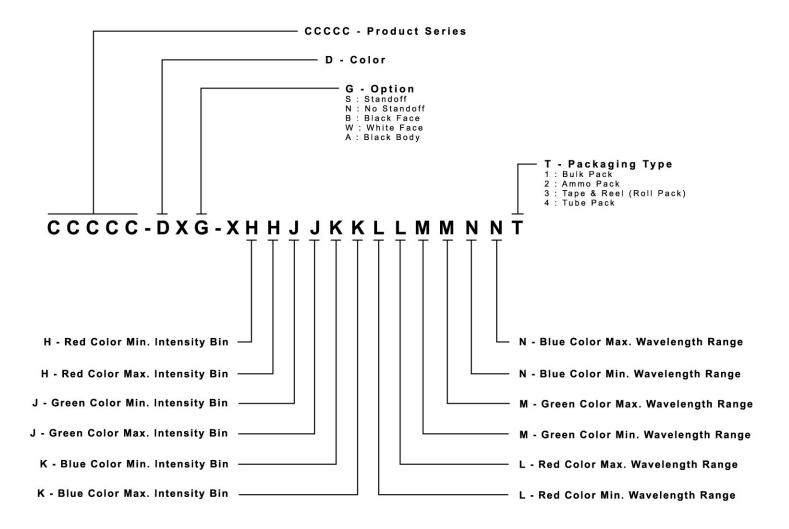
Users should be cautioned not to stare at the light of this LED product. The bright light can damage the eye.



KIT NUMBER SYSTEM

Cree LED lamps are tested and sorted into performance bins. A bin is specified by ranges of color, forward voltage, and brightness. Sorted LEDs are packaged for shipping in various convenient options. Please refer to the "Cree LED Lamp Packaging Standard" document for more information about shipping and packaging options.

Cree LEDs are sold by order codes in combinations of bins called kits. Order codes are configured in the following manner:





PACKAGING

- The CLV1A-FKB is rated as a MSL 5a product.
- The boxes are not water resistant and they must be kept away from water and moisture.
- The LEDs are packed in cardboard boxes after packaging in normal or anti-electrostatic bags.
- Cardboard boxes will be used to protect the LEDs from mechanical shocks during transportation.
- The reel pack is applied in SMD LED.
- Max 2000 pcs per reel.

