

Chipsmall Limited consists of a professional team with an average of over 10 year of expertise in the distribution of electronic components. Based in Hongkong, we have already established firm and mutual-benefit business relationships with customers from, Europe, America and south Asia, supplying obsolete and hard-to-find components to meet their specific needs.

With the principle of "Quality Parts, Customers Priority, Honest Operation, and Considerate Service", our business mainly focus on the distribution of electronic components. Line cards we deal with include Microchip, ALPS, ROHM, Xilinx, Pulse, ON, Everlight and Freescale. Main products comprise IC, Modules, Potentiometer, IC Socket, Relay, Connector. Our parts cover such applications as commercial, industrial, and automotives areas.

We are looking forward to setting up business relationship with you and hope to provide you with the best service and solution. Let us make a better world for our industry!



Contact us

Tel: +86-755-8981 8866 Fax: +86-755-8427 6832

Email & Skype: info@chipsmall.com Web: www.chipsmall.com

Address: A1208, Overseas Decoration Building, #122 Zhenhua RD., Futian, Shenzhen, China







Molded Ultra-Mini DYAD™





Features

- Small size
- SMT-compatible
- Easily formed leads
- Sputtered ruthenium contacts
- · Hermetically sealed contacts
- Fast switching speed up to 500Hz
- · Wide range of available magnetic sensitivities
- · Superior mechanical strength
- · Enhanced for better auto placement

Applications

- Security
 - Proximity sensing
 - Smoke alarms
- Automotive
 - Level sensor
 - Lamp current sensor
- Relays

Standard Test Coil

The magnetic force (expressed in NI, AT or Ampere Turns) required to cause the reed switch contacts to close is called the pull-in or operate value.

	CM5
Part #	Coil-1
Coil Definition	NARM1 CTC01
Coil Resistance	1200Ω
Number of Turns	5,000
Wire Size	0.0399mm (AWG 46)
Bobbin Diameter (inside cell)	3.96mm
Winding Length	10.4mm

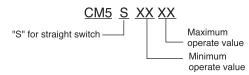
⁽¹⁾ Consult factory for test procedure.

Description

SRC Devices Molded Ultra-Mini DYAD™ is well suited for small signal switching applications. The small size lends itself to surface mountable applications; working well on higher density PC boards. The Molded Ultra-Mini DYAD™ has sputtered ruthenium contacts and an extraordinary strength achieved by a patented laser sealing of the leads. In low level or dry switching environments, switches typically exceed 1 billion operations. In addition, the molding process provides a solid plastic outer shell. This plastic shell provides superior mechanical strength, eliminates concerns over handling glass switches, and provides an ideal solution for high speed, automated assembly environments.

Ordering Information

A complete part number is represented by the digits to the right. For example, CM5S1030 is a MOLDED ULTRA-MINI DYAD™ with a minimum operate value of 10NI and a maximum of 30NI. Refer to the switch operating specification charts for available ranges. Special ranges are available upon request.



Surface Mount Molded Ultra-Mini DYAD Refer to operating characteristics table for complete part number.

Molded Ultra-Mini DYAD™

Part #	Operate Range (NI)¹
CM5S1015	10 to 15
CM5S1020	10 to 20
CM5S1030	10 to 30
CM5S1520	15 to 20
CM5S1525	15 to 25
CM5S2025	20 to 25

Molded Ultra-Mini DYAD™ Surface Mount

Part #	Operate Range (NI)1,2,3
CM5-2319	10 to 15
CM5-2315	10 to 20
CM5-2376	10 to 30
CM5-2325	15 to 20
CM5-2341	15 to 25
CM5-2378	20 to 25

¹ Tolerance = ± 1.5NI

www.srcdevices.com 1

The reed switch shall be placed in the test coil with the gap centered in the core of the coil winding Test leads and their clips must be non-magnetic.

The longitudinal axis of the test coil and the test switch shall be vertical.

² Full Blade Sensitivity

³ Surface Mount Switches are packaged 3,000 parts per reel



CM₅

Absolute Maximum Ratings (@ 25° C)

Parameter	Min	Тур	Max	Units
Switching Voltage				
CM5 - Molded Ultra Mini-DYAD™	-	-	175	Volts
Switching Current				
CM5 - Molded Ultra Mini-DYAD™	-	-	0.25	Amps
Carry Current				
CM5 - Molded Ultra Mini-DYAD™	-	-	0.50	Amps
Switching Frequency				
CM5 - Molded Ultra Mini-DYAD™	-	-	500	Hz
Contact Resistance				
CM5 - Molded Ultra Mini-DYAD™	-	-	300	mΩ

(See detailed specifications for more information.)

Absolute Maximum Ratings are stress ratings. Stresses in excess of these ratings can cause permanent damage to the device. Functional operation of the device at these or any other conditions beyond those indicated in the operational sections of this data sheet is not implied. Exposure of the device to the absolute maximum ratings for extended period may degrade the device and effect its reliability.

Specifications

All parameters are at 25°C unless otherwise stated.

PARAMETER	CONDITIONS	SYMBOL	MIN	TYP	MAX	UNITS
Contact Ratings						
Operate ampere turns range	Full Blade Tolerance = ± 1.5Nl	AT	10	-	30	NI
Release ampere turns range	Full Blade Tolerance = ± 1.5Nl	AT	5	-	30	NI
5Switching Voltage	Max DC/PeakAC Resistive	$V_{\scriptscriptstyle L}$	-	-	175	VDC
Switching Current	Max DC/PeakAC Resistive	اً	-	-	250	mAmps
Carry Current	Max DC/PeakAC Resistive	I _c	-	-	0.5	Amps
Contact Rating	Max DC/PeakAC Resistive	_	-	-	5	VA
Life Expectancy	1V, 10mA Signal Level	-	-	1000	-	x10 ⁶ Ops
	10V, 10mA Low Level	-	-	500	-	-x10 ⁶ Ops
	50V, 100mA Telecom Load	-	-	2	-	x10 ⁶ Ops
	100V, 100mA Rated Loads	-	-	2	-	x10 ⁶ Ops
Static Contact Resistance	50mV, 10mA ⁽¹⁾	CR	-	120	300	mΩ
Contact Material		-	-	Ru	-	-
Switch Specifications						
Insulation Resistance ⁽²⁾	100V, 25°C, 40% RH	IR	10 ⁹	1011	-	Ω
Capacitance	Across Open Contacts	-	-	0.3	-	pF
Dielectric Strength ⁽⁵⁾	Between Contacts	-	200	-	-	VDC/Peak AC
Operate Time,	At nominal coil voltage,	T _{OP}	-	-	0.4	ms
including bounce	10Hz Square Wave					
Release Time	Zener-Diode Suppression(3)	T _{REL}	-	-	0.1	ms
Environmental Ratings						
Storage Temperature		T _A	-40	-	+125	°C
Operating Temperature		T _o	-40	-	+125	°C
Soldering Temperature			-	-	+265	°C
Vibration	5Hz - 200Hz	G	-	-	20	-Gs
Shock	11±1ms, ½ Sine Wave	S	-	-	30	Gs
Shock - survivability	11±1ms, 1/2 Sine Wave	S	-	-	500	Gs

⁽¹⁾ Contact resistance measured with 4 terminal method, 1.1" between test leads

 $^{^{(2)}}$ >10¹² Ω is available upon request

⁽³⁾ A 24V zener in series with a diode across the coil

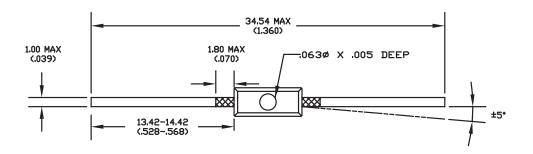
⁽⁴⁾ Use caution not to exceed vibration resistance limits while ultrasonically cleaning. Contact SRC Devices.

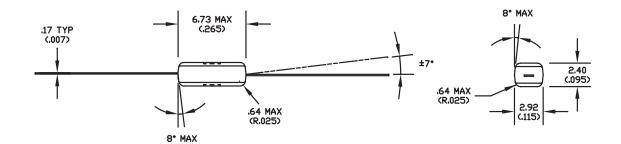
Engineering for more details/ recommendations

^{(5) 15} ampere turn minimum



Mechanical Dimensions





NOTES:

www.srcdevices.com

- 1. SURFACE MATTE FINISH VDI 18-21
- 2. XXX AREA NOT SUITABLE FOR SOLDERING

3