

Chipsmall Limited consists of a professional team with an average of over 10 year of expertise in the distribution of electronic components. Based in Hongkong, we have already established firm and mutual-benefit business relationships with customers from, Europe, America and south Asia, supplying obsolete and hard-to-find components to meet their specific needs.

With the principle of "Quality Parts, Customers Priority, Honest Operation, and Considerate Service", our business mainly focus on the distribution of electronic components. Line cards we deal with include Microchip, ALPS, ROHM, Xilinx, Pulse, ON, Everlight and Freescale. Main products comprise IC, Modules, Potentiometer, IC Socket, Relay, Connector. Our parts cover such applications as commercial, industrial, and automotives areas.

We are looking forward to setting up business relationship with you and hope to provide you with the best service and solution. Let us make a better world for our industry!



Contact us

Tel: +86-755-8981 8866 Fax: +86-755-8427 6832

Email & Skype: info@chipsmall.com Web: www.chipsmall.com

Address: A1208, Overseas Decoration Building, #122 Zhenhua RD., Futian, Shenzhen, China







CN Series Double Pole Power Rocker Switches

Features/Benefits

- Illuminated versions available
- Multiple actuator and termination styles
- Robust design
- Custom version upon request
- RoHS compliant



Typical Applications

- Appliances
- Office equipment
- Computers and peripherals
- Off-road vehicles
- Industrial machines
- **HVAC** units
- Transportation





Specifications

CONTACT RATING:

See table for Q and QA ratings on the last page of this series. ELECTRICAL LIFE: 10,000 make and break cycles at full load.

INSULATION RESISTANCE: $10^8 \Omega$ min.

DIELECTRIC STRENGTH: 1,500 VRMS @ sea level. OPERATING TEMPERATURE: -20°C to +85°C

HOUSING AND ACTUATOR: 6/6 nylon (UL94V-2), black, matte finish.

ILLUMINATED ACTUATOR: Polycarbonate, matte finish. CENTER CONTACTS: Silver plated, copper alloy.

END CONTACTS: Silver plated AgSu02ln03.

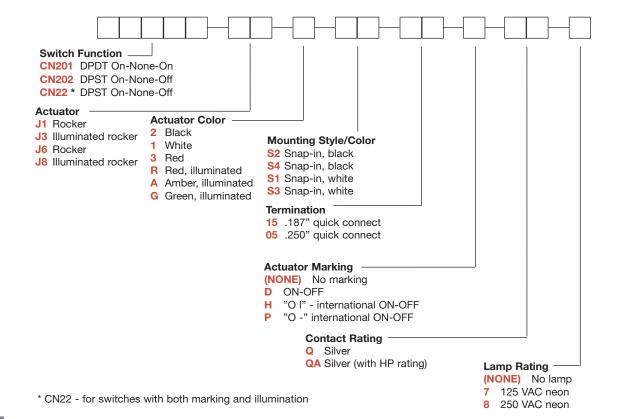
ALL TERMINALS: Silver plated, copper alloy.

Note: Specifications and materials listed above are for switches with standard options. For information on specific and custom switches, consult Customer Service Center.

Materials

Build-A-Switch

To order, simply select desired option from each category and place in the appropriate box. Available options are shown and described on pages G-99 through G-101. For additional options not shown in catalog, consult Customer Service Center.





Dimensions are shown: Inches (mm) Specifications and dimensions subject to change

CN Series Double Pole Power Rocker Switches

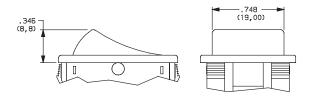
SWITCH FUNCTION

		SWITCH FUNCTION		CONNECTED TERMINALS				
		Pos. 1	Pos. 2	Pos. 3	Pos. 1	Pos. 2	Pos. 3	
			4	4			4	
NO. POLES	MODEL NO.	C&K r	marking on oppos	ite side	C&K ma	arking on opposite si	de	SCHEMATIC
DP	CN201	ON	NONE	ON	2-1	N/A	2-3 6-5	1A 2A 3A 1B 2B 3B
DP	CN202	ON	NONE	OFF	4-5		OPEN	1A 2A
	CN22 *	ON	NONE	OFF				Version
* CN22 - f	or switches w	ith both mar	king and illum	nination				
		.7 [.]		-1.240 (31,5)	.079 (2,0)	.992 (25, 2)		
Shown ir	n Pos. 1	.972 (24,7)	.280 (7,1)	2b 3b	031 (0,8) .394	.858	.187	

ACTUATOR -----

J1 ROCKER

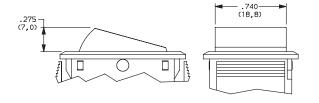
J3 ILLUMINATED ROCKER



NOTE: J1 & J3 actuators available with Q contact rating only. J3 actuator available with CN202 & CN22 switch function only.



J8 ILLUMINATED ROCKER



NOTE: J6 & J8 actuators available with QA contact rating only. J6 actuator available with CN201 & CN202 switch functions, J8 actuator available with CN202 & CN22 switch function only.



Dimensions are shown: Inches (mm) Specifications and dimensions subject to change

CN Series

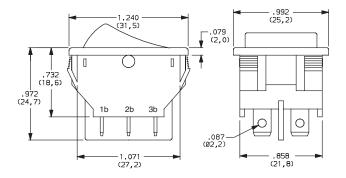
Double Pole Power Rocker Switches

ACTUATOR COLOR

OPTION CODE	ACTUATOR COLOR		
2	BLACK		
1	WHITE		
3	RED		
R	RED, ILLUMINATED		
Α	AMBER, ILLUMINATED		
G	GREEN, ILLUMINATED		

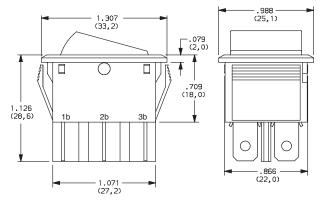
S2 SNAP-IN, BLACK

\$1 SNAP-IN, WHITE



\$4 SNAP-IN, BLACK

\$3 SNAP-IN, WHITE



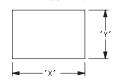
NOTE: Available with 15 termination and Q contact rating only.

Shown in Pos. 1

PANEL MOUNTING

NOTE: Available with 05 termination and QA contact rating only.

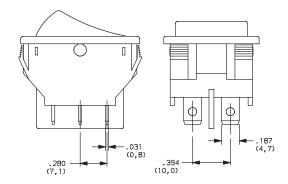
Shown in Pos. 1



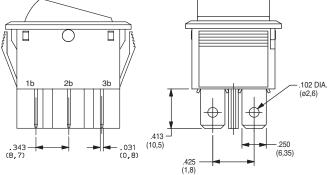
PANEL THICKNESS	"X"	"Y"	
0.030-0.049 (0,75-1,25)	1.190004 (30,2-0,1)	0.874+.004 (22,2+0,1)	
0.049-0.079 (1,25-2,0)	1.197004 (30,4-0,1)	0.874+.004 (22,2+0,1)	
0.079-0.118 (2,0-3,0)	1.213004 (30,8-0,1)	0.874+.004 (22,2+0,1)	

TERMINATION ------

15 .187" QUICK CONNECT



05 .250" QUICK CONNECT



NOTE: Available with S3 & S4 mounting styles and QA contact rating, CN201 & CN202 switch functions only.

Shown in Pos. 1



Dimensions are shown: Inches (mm)
Specifications and dimensions subject to change

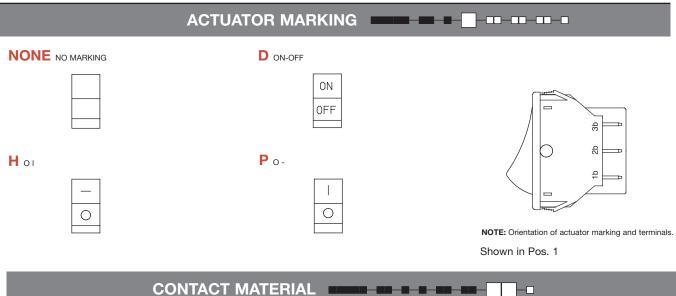
 $\label{eq:NOTE: Available with S1 \& S2 mounting style and Q contact rating only. \\$ Shown in Pos. 1



Rocker



CN Series Double Pole Power Rocker Switches



OPTION CODE	CONTACT AND TERMINAL MATERIAL	RATINGS		
Q		POWER	16A @ 125C 1/3 HP @ 125 V AC 10A @ 250 V AC 1/2HP @ 250 V AC	
QA	SILVER		16A @ 125 VAC, 1/8 HP @ 125 V AC; 10 A @ 250 VAC, 1/3 HP @ 250 V AC	

 $^{^{\}star}$ Note: See Technical Data section of this catalog for RoHS compliant and compatible definitions and specifications.



LAMP RATING

(NONE) NO LAMP

7 125 VAC 33kΩ NEON

8 250 VAC 150kΩ NEON

NOTE: Lamp rating for J3 & J8 actuator options.



