

Chipsmall Limited consists of a professional team with an average of over 10 year of expertise in the distribution of electronic components. Based in Hongkong, we have already established firm and mutual-benefit business relationships with customers from, Europe, America and south Asia, supplying obsolete and hard-to-find components to meet their specific needs.

With the principle of "Quality Parts, Customers Priority, Honest Operation, and Considerate Service", our business mainly focus on the distribution of electronic components. Line cards we deal with include Microchip, ALPS, ROHM, Xilinx, Pulse, ON, Everlight and Freescale. Main products comprise IC, Modules, Potentiometer, IC Socket, Relay, Connector. Our parts cover such applications as commercial, industrial, and automotives areas.

We are looking forward to setting up business relationship with you and hope to provide you with the best service and solution. Let us make a better world for our industry!



# Contact us

Tel: +86-755-8981 8866 Fax: +86-755-8427 6832

Email & Skype: info@chipsmall.com Web: www.chipsmall.com

Address: A1208, Overseas Decoration Building, #122 Zhenhua RD., Futian, Shenzhen, China









05/07/2012

1 of 5 page

#### **DESCRIPTION: 2.0 A PELTIER MODULE** SERIES: CP20

#### **FEATURES**

- solid state device
- small and lightweight
- precise temperature control
- quiet operation





MODEL	input voltage	input current	output Qmax¹		output ∆Tmax²	
	max (V)	max (A)	<b>T</b> <sub>h</sub> =27°C (W)	T <sub>h</sub> =50°C (W)	T <sub>h</sub> =27°C (°C)	<b>T</b> <sub>h</sub> = <b>50°C</b> (°C)
CP20151	3.8	2	3.7	4.0	66	72
CP20251	8.6	2	8.5	9.4	66	72
CP20351	15.4	2	15.2	16.9	66	72

Notes:

1. maximum cooling capacity at  $I_{max'}$   $V_{max'}$  and  $\Delta T$ =0°C 2. maximum temperature difference at  $I_{max'}$   $V_{max'}$  and Q=0W (maximum parameters are measured in a vacuum)

#### **PART NUMBER KEY**

Base Number Thickness Length/Width:  $1 = 15 \times 15 \text{ mm}$  $2 = 20 \times 20 \text{ mm}$  $3 = 30 \times 30 \text{ mm}$ 

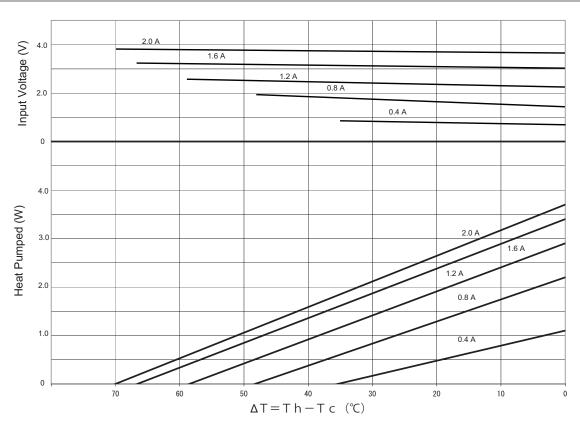
#### **GENERAL**

parameter	conditions/description	min	typ	max	units
	CP20151	1.44	1.6	1.76	Ω
internal resistance <sup>3</sup>	CP20251	3.33	3.7	4.07	Ω
	CP20351	6.03	6.7	7.37	Ω
solder melting temperature	connection between termoelectric pairs			138	°C
assembly compression				98.07 10	N/cm <sup>2</sup> kgf/cm <sup>2</sup>
hot side plate				80	°C
MTBF				200,000	hours

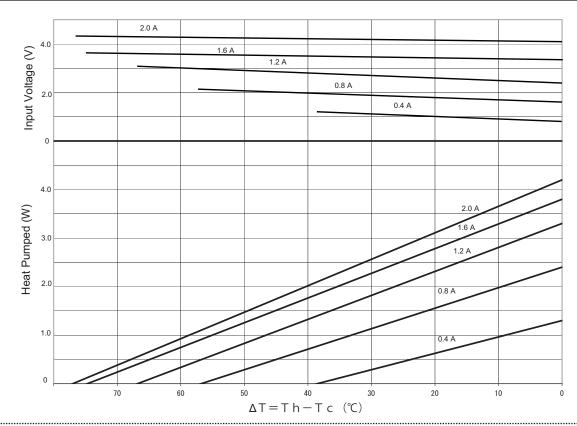
3. measured by AC 4-terminal method at 25°C  $\,$ Notes:

For further information and product selection refer to peltier applicaftion notes.pdf 

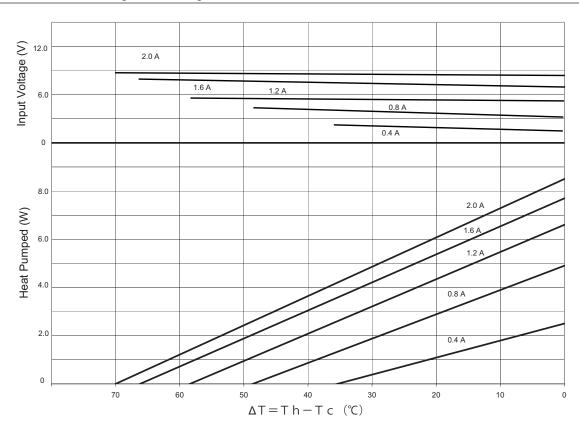
## CP20151 PERFORMANCE (Th=27°C)



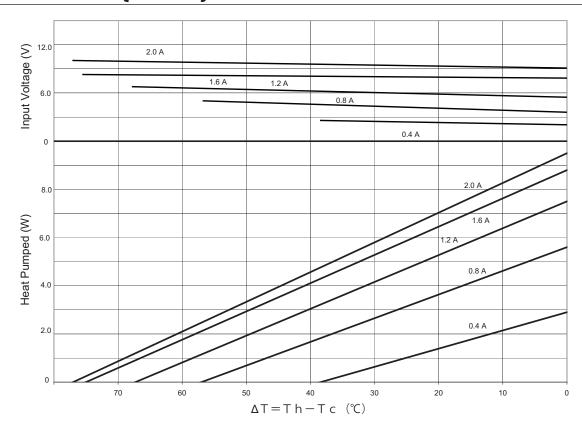
### CP20151 PERFORMANCE (Th=50°C)



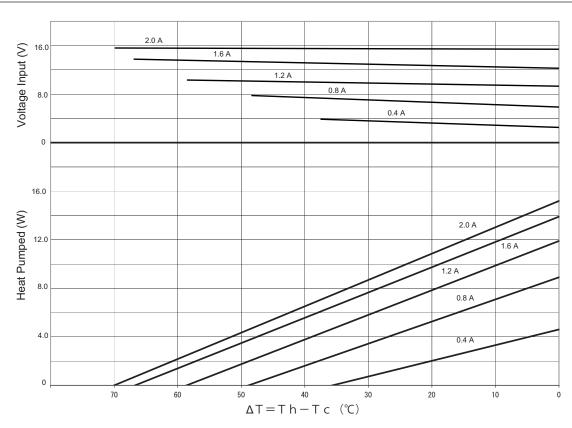
## CP20251 PERFORMANCE (Th=27°C)



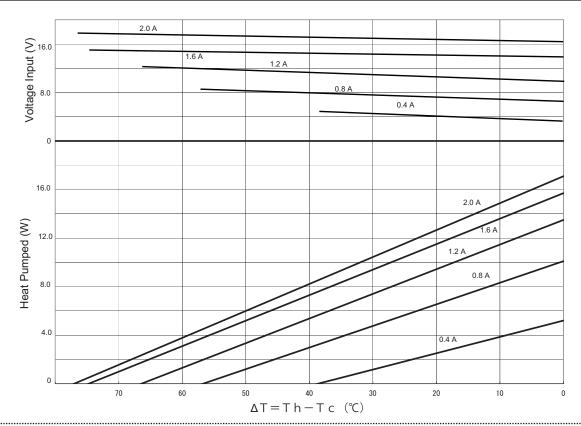
### CP20251 PERFORMANCE (Th=50°C)



## CP20351 PERFORMANCE (Th=27°C)

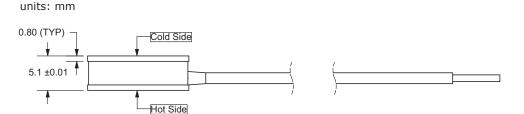


# CP20351 PERFORMANCE (Th=50°C)

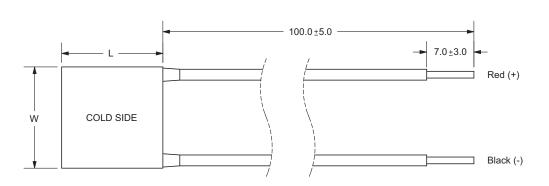


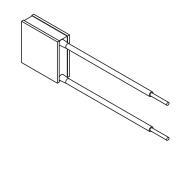
#### CUI Inc | SERIES: CP20 | DESCRIPTION: 2.0 A PELTIER MODULE

#### **MECHANICAL DRAWING**



	MATERIAL	PLATING
ceramic plate	$Al_20_3$ (Alumina)	
sealer	silicon rubber RTV	
lead wire	UL1430 (22AWG)	tin
joint cover	silicon rubber RTV	





MODEL	LENGTH x WIDTH (mm)
CP20151	15 x 15 ±0.3
CP20251	20 x 20 ±0.3
CP20351	30 x 30 ±0.3

#### **REVISION HISTORY**

rev.	description	date	
1.0	initial release	09/03/2009	
1.01	applied new template	05/07/2012	

The revision history provided is for informational purposes only and is believed to be accurate.



Headquarters 20050 SW 112th Ave. Tualatin, OR 97062 800.275.4899

Fax 503.612.2383 cui.com techsupport@cui.com

CUI offers a one (1) year limited warranty. Complete warranty information is listed on our website.

CUI reserves the right to make changes to the product at any time without notice. Information provided by CUI is believed to be accurate and reliable. However, no responsibility is assumed by CUI for its use, nor for any infringements of patents or other rights of third parties which may result from its use.

CUI products are not authorized or warranted for use as critical components in equipment that requires an extremely high level of reliability. A critical component is any component of a life support device or system whose failure to perform can be reasonably expected to cause the failure of the life support device or system, or to