mail

Chipsmall Limited consists of a professional team with an average of over 10 year of expertise in the distribution of electronic components. Based in Hongkong, we have already established firm and mutual-benefit business relationships with customers from, Europe, America and south Asia, supplying obsolete and hard-to-find components to meet their specific needs.

With the principle of "Quality Parts, Customers Priority, Honest Operation, and Considerate Service", our business mainly focus on the distribution of electronic components. Line cards we deal with include Microchip, ALPS, ROHM, Xilinx, Pulse, ON, Everlight and Freescale. Main products comprise IC, Modules, Potentiometer, IC Socket, Relay, Connector. Our parts cover such applications as commercial, industrial, and automotives areas.

We are looking forward to setting up business relationship with you and hope to provide you with the best service and solution. Let us make a better world for our industry!



Contact us

Tel: +86-755-8981 8866 Fax: +86-755-8427 6832 Email & Skype: info@chipsmall.com Web: www.chipsmall.com Address: A1208, Overseas Decoration Building, #122 Zhenhua RD., Futian, Shenzhen, China



CREE 🚖

PRODUCT FAMILY DATA SHEET

Cree[®] P4 LED CP41A-RDS/ADS CP41A-RFS/AFS CP41A-RHS/AHS

PRODUCT DESCRIPTION

This revolutionary package design allows the lighting designer to reduce the number of LEDs required and provide a more uniform and unique illuminated appearance than with other LED solutions.

This is possible through the efficient optical-package design and highcurrent capabilities. The low-profile package can be easily coupled with reflectors or lenses to efficiently distribute light and provide the desired lit appearance. This product family employs green and blue LED materials, which allows designers to match the color of many lighting applications such as vehicle signal lamps and amusement lighting.

FEATURES

- Size (mm): 7.6 x 7.6
- Color and Typical Dominant Wavelength: Red (624nm) Amber(591nm)
- Luminous Flux (mlm) CP41A-RDS:(4400-8730) CP41A-RFS:(4400-8730) CP41A-RHS:(4400-8730) CP41A-ADS:(4400-11000) CP41A-AFS:(4400-11000)
- Lead Free
- RoHS Compliant



APPLICATIONS

- Channel Letter
- Amusement

ABSOLUTE MAXIMUM RATINGS ($T_A = 25^{\circ}C$)

Items	Symbol	Absolute Maximum Rating	Unit	
		Red/Amber		
Forward Current	I _F	70 Note1	mA	
Peak Forward Current Note2	I _{FP}	100	mA	
Reverse Voltage	V _R	5	V	
Deven Dissignation	P _D (Red)	238	mW	
Power Dissipation	P _D (Amber)	224	mW	
Operation Temperature	T _{opr}	-40 ~ +100	°C	
Storage Temperature	T _{stg}	-40 ~ +100	°C	
Lead Soldering Temperature	T _{sol}	Max. 260°C for 5 sec. max. (3 mm from the base of the epoxy bulb)		
Electrostatic Discharge Classification (MIL-STD-883E)	ESD	Class 2		

Note:

1. A heat sink is recommended if the device is operated at ambient temperatures higher than 25°C.

2. Pulse width ≤ 0.1 msec, duty $\leq 1/10$.

TYPICAL ELECTRICAL & OPTICAL CHARACTERISTICS (T_A = 25^{\circ}C)

Characteristics		Color	Symbol	Condition	Unit	Minimum	Typical	Maximum
		Red	V _F	$I_{F} = 70 \text{ mA}$	V		2.3	3.2
Forward Voltage		Amber	V _F	$I_{F} = 70 \text{ mA}$	V		2.5	3.2
Reverse Current		Red/Amber	I _R	$V_{R} = 5 V$	μΑ			100
Dominant Wayalanath		Red	$\lambda_{\rm D}$	$I_{F} = 70 \text{ mA}$	nm	620	624	630
Dominant Wavelength		Amber	$\lambda_{_{D}}$	I _F = 70 mA	nm	587	591	596
		CP41A-RDS (40 degree)	Φ _v	$I_{F} = 70 \text{ mA}$	mlm	4400	5500	
	Red	CP41A-RFS (70 degree)	Φ _v	$I_{F} = 70 \text{ mA}$	mlm	4400	6000	
Luminous Flux		CP41A-RHS (100 degree)	Φ _v	$I_{F} = 70 \text{ mA}$	mlm	4400	6500	
Luminous Flux		CP41A-ADS (40 degree)	Φ _v	$I_{F} = 70 \text{ mA}$	mlm	4400	6200	
	Amber	CP41A-AFS (70 degree)	Φ_{v}	$I_{F} = 70 \text{ mA}$	mlm	4400	6600	
		CP41A-AHS (100 degree)	Φ _v	$I_{F} = 70 \text{ mA}$	mlm	4400	7200	
		CP41A-RDS/ADS	201/2	$I_{F} = 70 \text{ mA}$	deg		40	
50% Power Angle		CP41A-RFS/AFS	201/2	$I_{F} = 70 \text{ mA}$	deg		70	
		CP41A-RHS/AHS	201/2	$I_{F} = 70 \text{ mA}$	deg		100	



FLUX BIN LIMIT ($I_F = 70 \text{ mA}$)

Red

CP41A-RDS/RFS/RHS (40/70/100 degree)

Bin Code	Min.(mlm)	Max.(mlm)
LO	4400	5500
M0	5500	6600
NO	6600	8730

Amber

CP41A-ADS/AFS/AHS (40/70/100 degree)

Bin Code	Min.(mlm)	Max.(mlm)
LO	4400	5500
M0	5500	6600
NO	6600	8730
PO	8730	11000

 \bullet Tolerance of measurement of luminous flux is $\pm 15\%$

COLOR BIN LIMIT ($I_F = 70 \text{ mA}$)

Red		
Bin Code	Min.(nm)	Max.(nm)
RJ	620	630

Amber		
Bin Code	Min.(nm)	Max.(nm)
A3	587	590
A4	590	593
A5	593	596

 \bullet Tolerance of measurement of dominant wavelength is $\pm 1 \mbox{ nm}$

VF BIN LIMIT ($I_F = 70 \text{ mA}$)

Red		
Bin Code	Min.(V)	Max.(V)
23	2.0	2.2
24	2.2	2.4
25	2.4	2.6
26	2.6	2.8
27	2.8	3.0
28	3.0	3.2

Amber						
Bin Code	Bin Code Min.(V)					
23	2.0	2.2				
24	2.2	2.4				
25	2.4	2.6				
26	2.6	2.8				
27	2.8	3.0				
28	3.0	3.2				

• Tolerance of measurement of VF is ± 0.05 V.

CREE ≑

ORDER CODE TABLE*

	Color Kit Number			Luminous	Flux (mlm)	Dominant Wavelength			
Color		Viewing Angle	Min.	Max.	Color Bin	Min. (nm)	Color Bin	Max. (nm)	
Red	CP41A-RDS-CL0N0JJ4	40	4400	8730	RJ	620	RJ	630	

		Viewing	Luminous	Flux (mlm)	[Dominant V	Vavelengti	h
Color	Color Kit Number	Viewing Angle	Min.	Max.	Color Bin	Min. (nm)	Color Bin	Max. (nm)
Red	CP41A-RFS-CL0N0JJ4	70	4400	8730	RJ	620	RJ	630

		Viewing	Luminous	Flux (mlm)	L	Dominant \	Vavelengti	า
Color	Kit Number	Viewing Angle	Min.	Max.	Color Bin	Min. (nm)	Color Bin	Max. (nm)
Red	CP41A-RHS-CL0N0JJ4	100	4400	8730	RJ	620	RJ	630
Red	CP41A-RHS-CM0N0JJ4	100	5500	8730	RJ	620	RJ	630

		Viewing	Luminous	Flux (mlm)	I	Dominant \	Navelengt	h
Color	Kit Number	Viewing Angle	Min.	Max.	Color Bin	Min. (nm)	Color Bin	Max. (nm)
Amber	CP41A-ADS-CL0P0354	40	4400	11000	A3	587	A5	596
Amber	CP41A-ADS-CL0P0454	40	4400	11000	A4	590	A5	596

Color	Kit Number	Viewing Angle	Luminous Flux (mlm)		Dominant Wavelength			
			Min.	Max.	Color Bin	Min. (nm)	Color Bin	Max. (nm)
Amber	CP41A-AFS-CL0P0354	70	4400	11000	A3	587	A5	596
Amber	CP41A-AFS-CL0P0454	70	4400	11000	A4	590	A5	596
Amber	CP41A-AFS-CM0P0354	70	5500	11000	A3	587	A5	596

Color	Kit Number	Viewing Angle	Luminous Flux (mlm)		Dominant Wavelength			
			Min.	Max.	Color Bin	Min. (nm)	Color Bin	Max. (nm)
Amber	CP41A-AHS-CL0P0354	100	4400	11000	A3	587	A5	596
Amber	CP41A-AHS-CM0P0354	100	5500	11000	A3	587	A5	596
Amber	CP41A-AHS-CM0P0454	100	5500	11000	A4	590	A5	596

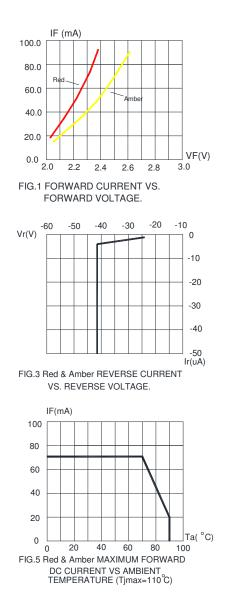
Notes:

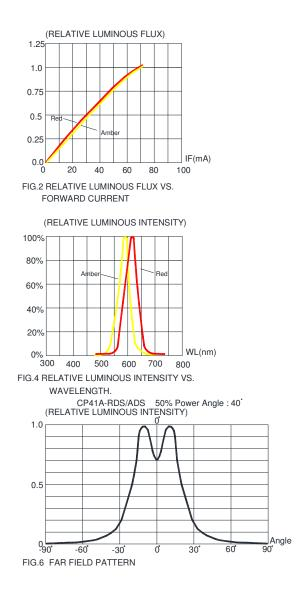
1. The above kit numbers represent order codes which include multiple flux-bin and color-bin codes. Only one flux-bin code and one color-bin code will be shipped on each reel. And single flux-bin code, single color bin-codes will not be orderable.

- 2. Please refer to the "Cree LED Lamp Reliability Test Standards" document for reliability test conditions.
- 3. Please refer to the "Cree LED Lamp Soldering & Handling" document for information about how to use this LED product safely.



GRAPHS

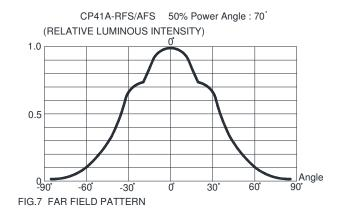


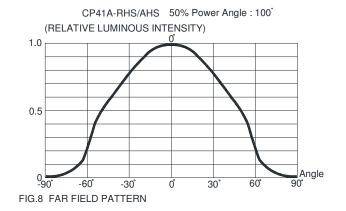


The above data are collected from statistical figures that do not necessarily correspond to the actual parameters of each single LED. Hence, these data will be changed without further notice.



Cree P4 LED CP41A-RDS/ADS CP41A-RFS/RFS CP41A-RHS/AHS







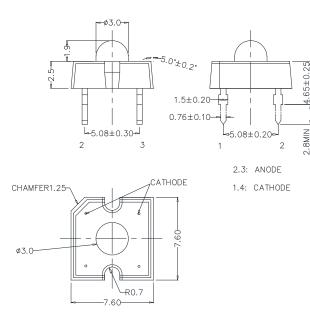
MECHANICAL DIMENSIONS

All dimensions are in mm. Tolerance is ± 0.25 mm unless otherwise noted.

An epoxy meniscus extend about 1.5 mm down the leads.

All metal burr dimension is 0.2 mm max.

CP41A-RDS/ADS:



-ø3.0-55 5.0°±0.2° 25, 6±0.2 1.5±0.20-0.76±0.10--5.08±0.30-5.08±0.20 2.8MIN 2 3 1 2 2.3: ANODE CATHODE CHAMFER1.25 1.4: CATHODE ø3.0 -R0.7

7.60-

NOTES

RoHS Compliance

The levels of environmentally sensitive, persistent biologically toxic (PBT), persistent organic pollutants (POP), or otherwise restricted materials in this product are below the maximum concentration values (also referred to as the threshold limits) permitted for such substances, or are used in an exempted application, in accordance with EU Directive 2002/95/ EC on the restriction of the use of certain hazardous substances in electrical and electronic equipment (RoHS), as amended through April 21, 2006.

Vision Advisory Claim

Users should be cautioned not to stare at the light of this LED product. The bright light can damage the eye.

CP41A-RFS/AFS:



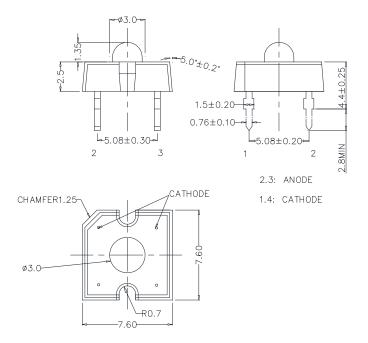
MECHANICAL DIMENSIONS

All dimensions are in mm. Tolerance is ± 0.25 mm unless otherwise noted.

An epoxy meniscus extend about 1.5 mm down the leads.

All metal burr dimension is 0.2 mm max.

CP41A-RHS/AHS:



NOTES

RoHS Compliance

The levels of environmentally sensitive, persistent biologically toxic (PBT), persistent organic pollutants (POP), or otherwise restricted materials in this product are below the maximum concentration values (also referred to as the threshold limits) permitted for such substances, or are used in an exempted application, in accordance with EU Directive 2002/95/ EC on the restriction of the use of certain hazardous substances in electrical and electronic equipment (RoHS), as amended through April 21, 2006.

Vision Advisory Claim

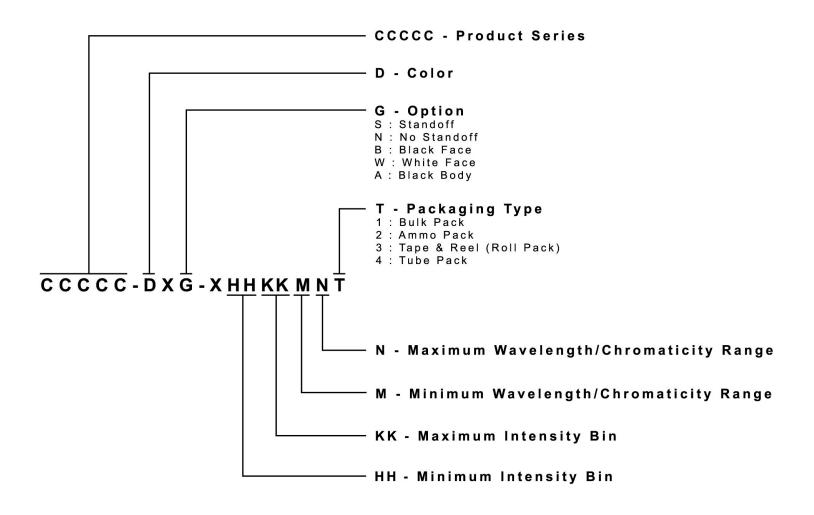
Users should be cautioned not to stare at the light of this LED product. The bright light can damage the eye.



KIT NUMBER SYSTEM

All dimensions in mm.Cree LED lamps are tested and sorted into performance bins. A bin is specified by ranges of color, forward voltage, and brightness. Sorted LEDs are packaged for shipping in various convenient options. Please refer to the "Cree LED Lamp Packaging Standard" document for more information about shipping and packaging options.

Cree LEDs are sold by order codes in combinations of bins called kits. Order codes are configured in the following manner:





PACKAGING

Features:

- The LEDs are packed in cardboard boxes after packaging in normal or anti-electrostatic bags.
- Cardboard boxes will be used to protect the LEDs from mechanical shock during transportation.
- The boxes are not water resistant, and they must be kept away from water and moisture.
- The Tube Pack type of packaging.
- Max 60 pcs per tube.

