

Chipsmall Limited consists of a professional team with an average of over 10 year of expertise in the distribution of electronic components. Based in Hongkong, we have already established firm and mutual-benefit business relationships with customers from, Europe, America and south Asia, supplying obsolete and hard-to-find components to meet their specific needs.

With the principle of "Quality Parts, Customers Priority, Honest Operation, and Considerate Service", our business mainly focus on the distribution of electronic components. Line cards we deal with include Microchip, ALPS, ROHM, Xilinx, Pulse, ON, Everlight and Freescale. Main products comprise IC, Modules, Potentiometer, IC Socket, Relay, Connector. Our parts cover such applications as commercial, industrial, and automotives areas.

We are looking forward to setting up business relationship with you and hope to provide you with the best service and solution. Let us make a better world for our industry!



# Contact us

Tel: +86-755-8981 8866 Fax: +86-755-8427 6832

Email & Skype: info@chipsmall.com Web: www.chipsmall.com

Address: A1208, Overseas Decoration Building, #122 Zhenhua RD., Futian, Shenzhen, China









page 1 of 5

date 11/12/2007

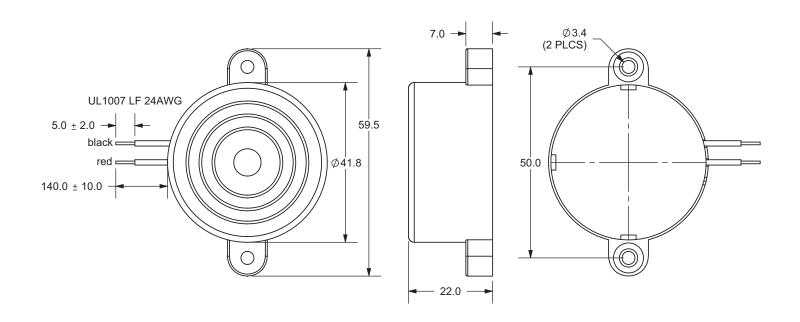
PART NUMBER: CPE-422AC DESCRIPTION: piezo audio indicators

## **SPECIFICATONS**

operating frequency	3.0 ± 0.5 KHz	
operating voltage range	60 ~ 250 V AC/V DC	AC/DC non-polar
current consumption	13 mA max.	at 220 V AC
sound pressure level	92 db min.	at 30 cm/220 V AC
rated voltage	220 V AC	
tone	continuous	
operating tempurature	-30 ~ +85° C	
storage tempurature	-40 ~ +95° C	
dimensions	Ø41.8 x H22.0 mm	
weight	22.5 g max.	
material	ABS UL-94 1/16" high heat	t (black)
terminal	wire type	
RoHS	yes	

## **APPEARANCE DRAWING**

tolerance: ±0.5 units: mm



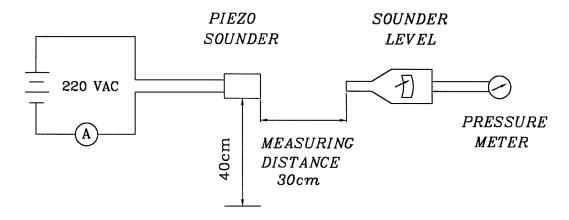


page 2 of 5

date 11/12/2007

PART NUMBER: CPE-422AC DESCRIPTION: piezo audio indicators

#### **MEASUREMENT METHOD**

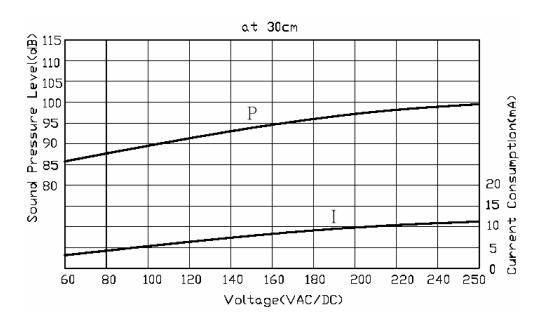


S.P.L. Measuring Circuit

Mic: RION S.P.L. meter UC30 or equivalent

S.G.: Hewlett Packard 33120A function gernerator or equivalent

#### **CURRENT CONSUMPTION/SOUND PRESSURE LEVEL**





page 3 of 5

date 11/12/2007

PART NUMBER: CPE-422AC DESCRIPTION: piezo audio indicators

#### **MECHANICAL CHARACTERISTICS**

item	test condition		evaluation standard
solderability	erability  Stripped wires are immersed in rosin for 5 seconds and then immersed in solder bath of 270 ±5°C for 3 ±1 seconds.		90% min. of the lead terminals
			will be wet with solder
			(except the edge of the terminal).
lead wire pull strength	The pull force sha	Il be applied to lead wire:	
	Horizontal	3.0N for 30 seconds	No damage or cutting off.
	Vertical	2.0N for 30 seconds	
vibration	The buzzer shall be measured after applying		The value of oscillation
	a vibration amplitude of 1.5 mm with 10 to		frequency/current consumption
	55 Hz band of vibration frequency to each of		should be ±10% of the initial
	the 3 perpendicular directions for 2 hours.		measurements. The SPL should
drop test	The part will be dr	opped from a height of	be within ±10dB compared with
	75 cm onto a 40 mm thick wooden board 3		the initial measurement.
	times in 3 axes (X	, Y, Z) for a total of 9 drops.	

## **ENVIRONMENT TEST**

item	test condition	evaluation standard
high temp. test	After being placed in a chamber at +95°C for 240 hours.	
low temp. test	After being placed in a chamber at -40°C for 240 hours.	
humidity test	After being placed in a chamber at +40°C and 90±5% relative humidity for 240 hours.	
temp. cycle test	The part shall be subjected to 5 cycles. One cycle will consist of:  +95°C  +25°C  +25°C  -40°C  0.5hr 0.5hr 0.25 0.5hr 0.5hr 0.25  3hours	The buzzer will be measured after being placed at +25°C for 4 hours. The value of the oscillation frequency/current consumption should be ±10% compared to the initial measurements. The SPL should be within ±10dB compared to the initial measurements.



page 4 of 5

date 11/12/2007

PART NUMBER: CPE-422AC DESCRIPTION: piezo audio indicators

#### **RELIABILITY TEST**

item	test condition	evaluation standard
operating (life test)	Continuous life test:	The buzzer will be measured after
	The part will be subjected to 48 hours of	being placed at +25°C for 4
	continuous operation at +70°C with rated	hours. The value of the
	voltage applied.	oscillation frequency/current consumption should be ±10%
	2. Intermittent life test:	compared to the initial
	A duty cycle of 1 minute on, 1 minutes off, a	measurements. The SPL should
	minimum of 5,000 times at room temp	be within ±10dB compared to
	(+25 ±2°C) with rated voltage applied.	the initial measurements.

## **TEST CONDITIONS**

standard test condition	a) tempurature: +5 ~ +35°C	b) humidity: 45 - 85%	c) pressure: 860-1060 mbar
judgement test condition	a) tempurature: +25 ±2°C	b) humidity: 60 - 70%	c) pressure: 860-1060 mbar

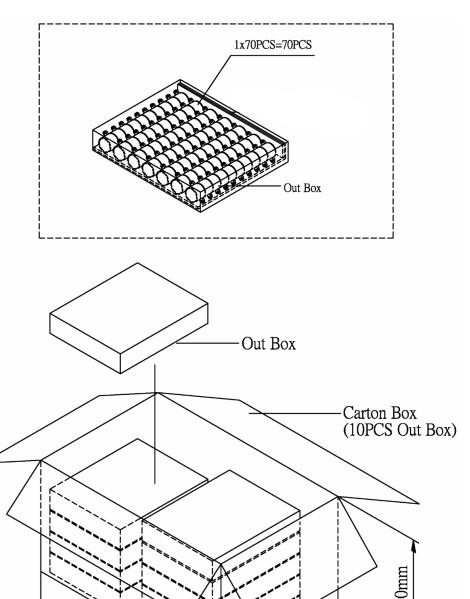


page 5 of 5

date 11/12/2007

PART NUMBER: CPE-422AC DESCRIPTION: piezo audio indicators

## **PACKAGING**



Out Box	310mmx248mmx49mm	1x70PCS=70PCS
Carton Box	550mmx330mmx290mm	70PCSx10=700PCS