

Chipsmall Limited consists of a professional team with an average of over 10 year of expertise in the distribution of electronic components. Based in Hongkong, we have already established firm and mutual-benefit business relationships with customers from, Europe, America and south Asia, supplying obsolete and hard-to-find components to meet their specific needs.

With the principle of "Quality Parts, Customers Priority, Honest Operation, and Considerate Service", our business mainly focus on the distribution of electronic components. Line cards we deal with include Microchip, ALPS, ROHM, Xilinx, Pulse, ON, Everlight and Freescale. Main products comprise IC, Modules, Potentiometer, IC Socket, Relay, Connector. Our parts cover such applications as commercial, industrial, and automotives areas.

We are looking forward to setting up business relationship with you and hope to provide you with the best service and solution. Let us make a better world for our industry!



Contact us

Tel: +86-755-8981 8866 Fax: +86-755-8427 6832

Email & Skype: info@chipsmall.com Web: www.chipsmall.com

Address: A1208, Overseas Decoration Building, #122 Zhenhua RD., Futian, Shenzhen, China







DIN RAIL / PANEL MOUNT, TRUE RMS



Single Element - 0.79" Window 0.5 to 150 AAC Input Range



Two Element - 0 .26" Window 0.5 to 30 AAC Input Range



Three Element - 0.26" Window 0.5 to 30 AAC Input Range

The **CR4100** Series True RMS Current Transducers and Transmitters are designed for applications where AC current waveforms are not purely sinusoidal. More precise and accurate than other transducers, these devices are ideal in chopped wave and phase fired control systems.

Applications

Phase fired controlled heaters Quickly varying motor loads Chopped wave form drivers Harmonic currents

Features

35mm DIN Rail or Panel Mount Available with 0-5 VDC, 0-10 VDC, 4-20 mADC output 24 VDC powered Use with external current transformers Highest precision available

Connection diagram printed on case

Regulatory Agencies

Recognized to meet UL 61010B-1 Constructed to meet CAN/CSA-C22.2, No. 61010-1-2004 Meets requirement of IEC 61010-1 and BS EN 61010-1







E199795

Use a 5 Amp Secondary Current Transformer to extend the ranges of all CR Magnetics Current Transducers



All single phase current
transducers are available in split
core design. Simply put an "S" at
the end of the prefix*
I.E. CR4110S-10
* Not UL Recognized

Add suffix for input range

PART NUMBERS					
CR4110(S)	•		Single element with 0 - 5 VDC output (split core design)		
CR4111(S)	•		Single element with 0 - 10 VDC output (split core design)		
CR4120(S)	-		Single element with 4 - 20 mADC output (split core design)		
CR4150	-		Two element with 0 - 5 VDC output **		
CR4160	•		Two element with 4 to 20 mADC output **		
CR4170	-		Three element with 0 - 5 VDC output **		
CR4180	-		Three element with 4 - 20 mADC output **		
*Two and three element transducers are available only in ranges of 0.5 to 30 AAC					

10	-	0-10 AAC *
15	-	0-15 AAC *
20	-	0-20 AAC *
25	-	0-25 AAC **
30	-	0-30 AAC **
40	•	0-40 AAC
50	-	0-50 AAC
75	•	0-75 AAC
100	•	0-100 AAC
150	-	0-1 <i>5</i> 0 AAC

0-5 AAC **

Ranges available up to and including 600 AAC

E-mail: sales@crmagnetics.com

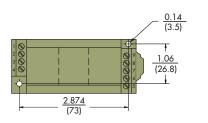


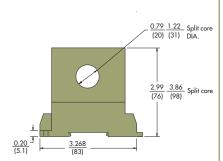
3500 Scarlet Oak Blvd. St. Louis MO USA 63122 V: 636-343-8518 F: 636-343-5119

DIN RAIL / PANEL MOUNT, TRUE RMS

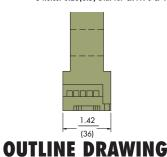
SPECIFICATIONS

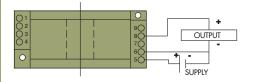
Basic Accuracy: 0.5% Linearity: 10% to 100% FS Calibration: True RMS Sensing Thermal Drift: 500 PPM/°C Operating Temperature: 0°C to +60°C Installation Category: CAT II Pollution Degree: 2 Insulation Voltage: 2500 VDC Vibration Tested To: IEC 60068-2-6,1995	Response Time:
Altitude:	CR4150



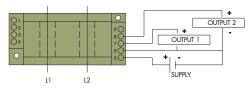


1 hole: 0.79(20) Dia. for CR4110, CR4111& 4120 (shown) 2 holes: 0.26(6.5) Dia. for CR4150 & 4160 3 holes: 0.26(6.5) Dia. for CR4170 & 4180

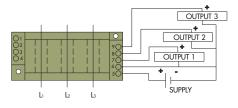




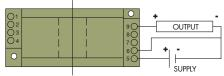
CR4110 One Element 0 - 5 VDC Output **CR4111** One Element 0 - 10 VDC Output



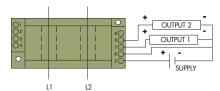
CR4150 Two Element 0 - 5 VDC Output



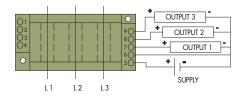
CR4170 Three Element 0 - 5 VDC Output



CR4120 One Element 4 - 20 mADC Output



CR4160 Two Element 4 - 20 mADC Output



CR4180 Three Element 4 - 20 mADC Output

CONNECTION DIAGRAM

NOTE: The building installation must have a switch or circuit-breaker that is in close proximity and within easy reach of the operator. The switch or circuit breaker shall be marked as the disconnecting device for the equipment.



3500 Scarlet Oak Blvd. St. Louis MO USA 63122 V: 636-343-8518 F: 636-343-5119

Web: http://www.crmagnetics.com 33 E-mail: sales@crmagnetics.com