# imall

Chipsmall Limited consists of a professional team with an average of over 10 year of expertise in the distribution of electronic components. Based in Hongkong, we have already established firm and mutual-benefit business relationships with customers from, Europe, America and south Asia, supplying obsolete and hard-to-find components to meet their specific needs.

With the principle of "Quality Parts, Customers Priority, Honest Operation, and Considerate Service", our business mainly focus on the distribution of electronic components. Line cards we deal with include Microchip, ALPS, ROHM, Xilinx, Pulse, ON, Everlight and Freescale. Main products comprise IC, Modules, Potentiometer, IC Socket, Relay, Connector. Our parts cover such applications as commercial, industrial, and automotives areas.

We are looking forward to setting up business relationship with you and hope to provide you with the best service and solution. Let us make a better world for our industry!



## Contact us

Tel: +86-755-8981 8866 Fax: +86-755-8427 6832 Email & Skype: info@chipsmall.com Web: www.chipsmall.com Address: A1208, Overseas Decoration Building, #122 Zhenhua RD., Futian, Shenzhen, China





## CR8FM-12B

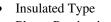
600V-8A-Thyristor

Medium Power Use

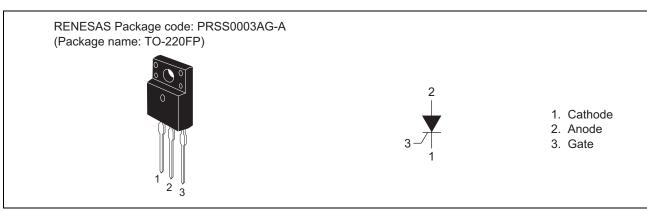
#### Features

- I<sub>T (AV)</sub> : 8 A
- V<sub>DRM</sub> : 600 V
- I<sub>GT</sub> : 15 mA
- Viso : 2000 V

### Outline



Planar Passivation Type



## Applications

Switching mode power supply, regulator for autocycle, motor control, heater control, and other general purpose control applications

### Maximum Ratings

Parameter	Symbol	Voltage class	Unit	
	Symbol	12		
Repetitive peak reverse voltage	V <sub>RRM</sub>	600	V	
Non-repetitive peak reverse voltage	V <sub>RSM</sub>	720	V	
DC reverse voltage	V <sub>R(DC)</sub>	480	V	
Repetitive peak off-state voltage	V <sub>DRM</sub>	600	V	
DC off-state voltage	V <sub>D(DC)</sub>	480	V	

R07DS1099EJ0100 Rev.1.00 Aug 02, 2013



#### CR8FM-12B

Parameter	Symbol	Ratings	Unit	Conditions
RMS on-state current	I <sub>T (RMS)</sub>	12.6	А	
Average on-state current	I <sub>T (AV)</sub>	8	A	Commercial frequency, sine half wave 180° conduction, Tc = 106°C
Surge on-state current	I <sub>TSM</sub>	120	A	60Hz sine half wave 1 full cycle, peak value, non-repetitive
I <sup>2</sup> t for fusing	l <sup>2</sup> t	60	A <sup>2</sup> s	Value corresponding to 1 cycle of half wave 60Hz, surge on-state current
Peak gate power dissipation	P <sub>GM</sub>	5	W	
Average gate power dissipation	P <sub>G (AV)</sub>	0.5	W	
Peak gate forward voltage	V <sub>FGM</sub>	6	V	
Peak gate reverse voltage	V <sub>RGM</sub>	10	V	
Peak gate forward current	I <sub>FGM</sub>	2	А	
Junction temperature	Tj	- 40 to +150	°C	
Storage temperature	Tstg	- 40 to +150	°C	
Mass	—	1.9	g	Typical value
Isolation voltage	Viso	2000	V	Ta = 25°C, AC 1 minute, each terminal to case

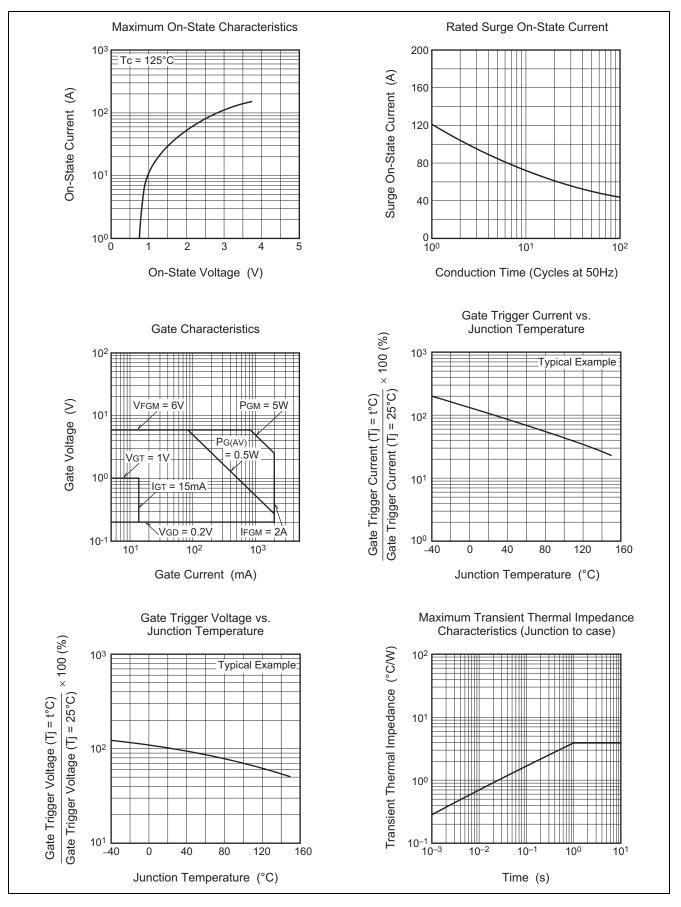
## **Electrical Characteristics**

Parameter	Symbol	Min.	Тур.	Max.	Unit	Test conditions
Repetitive peak reverse current	I <sub>RRM</sub>	_	_	2.0	mA	Tj = 125°C, V <sub>RRM</sub> applied
		—	—	5.0	mA	$Tj = 150^{\circ}C, V_{RRM}$ applied
Repetitive peak off-state current	I <sub>DRM</sub>	—	—	2.0	mA	Tj = 125°C, V <sub>DRM</sub> applied
		—	—	5.0	mA	Tj = 150°C, V <sub>DRM</sub> applied
On-state voltage	V <sub>TM</sub>	—	—	1.4	V	$Tc = 25^{\circ}C, I_{TM} = 25 A,$
						instantaneous value
Gate trigger voltage	V <sub>GT</sub>	—	—	1.0	V	$Tj = 25^{\circ}C, V_D = 6 V, I_T = 1 A$
Gate non-trigger voltage	$V_{GD}$	0.2	_		V	$Tj = 125^{\circ}C, V_{D} = 1/2 V_{DRM}$
		0.1	—		V	$Tj = 150^{\circ}C, V_D = 1/2 V_{DRM}$
Gate trigger current	I <sub>GT</sub>	—	—	15	mA	$Tj = 25^{\circ}C, V_D = 6 V, I_T = 1 A$
Holding current	Ін	—	15		mA	$Tj = 25^{\circ}C, V_{D} = 12 V$
Thermal resistance	R <sub>th(j-c)</sub>	—	—	3.7	°C/W	Junction to case Note1

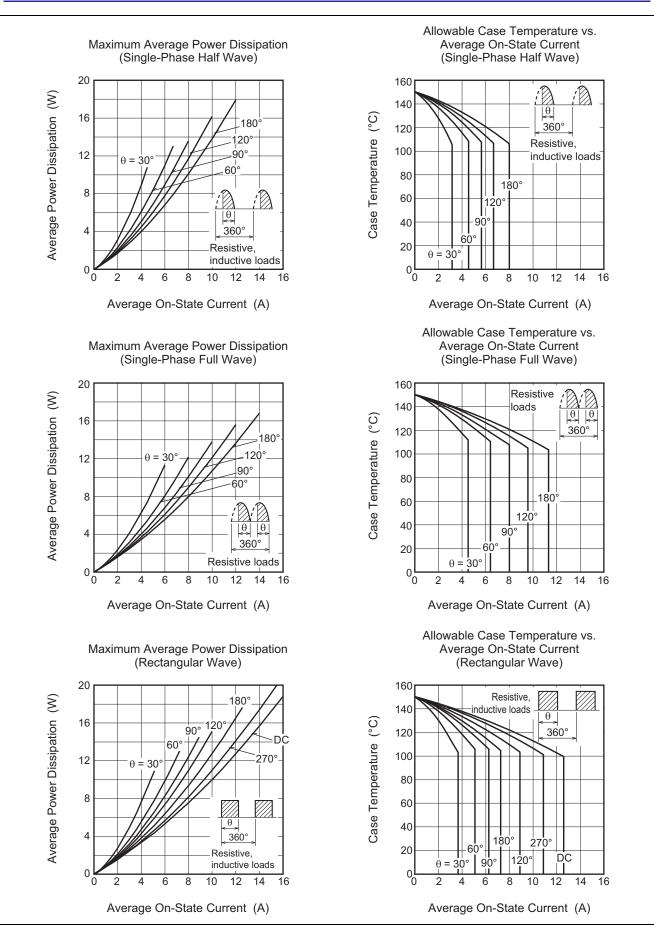
Notes: 1. The contact thermal resistance  $R_{th (c-f)}$  in case of greasing is  $0.5^{\circ}C/W$ .

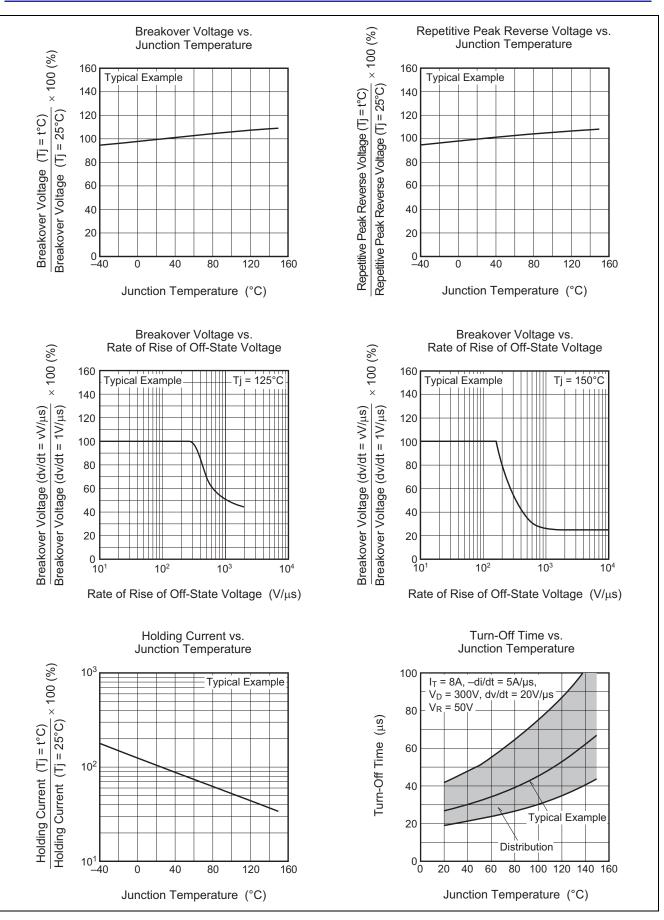


#### **Performance Curves**

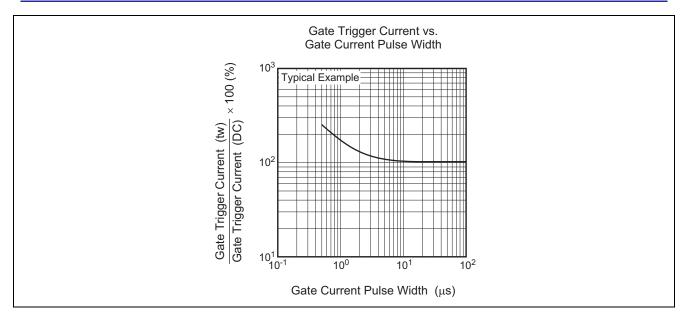






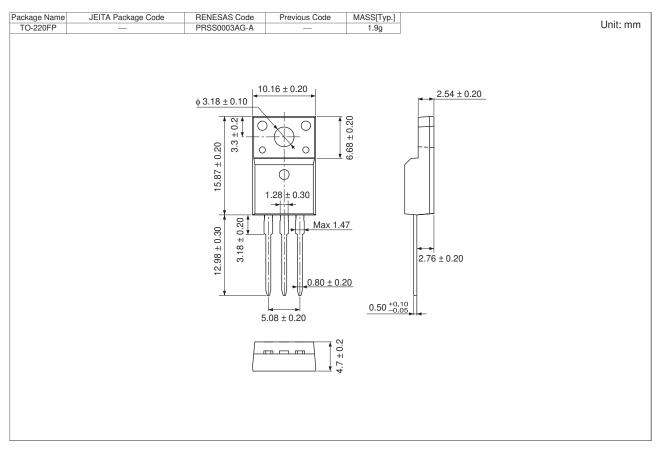








### **Package Dimensions**



#### **Ordering Information**

Orderable Part Number	Packing	Quantity	Remark
CR8FM-12B#BB0	Tube	50 pcs.	Straight type

Note : Please confirm the specification about the shipping in detail.



#### Notice

- Descriptions of circuits, software and other related information in this document are provided only to illustrate the operation of semiconductor products and application examples. You are fully responsible for the incorporation of these circuits, software, and information in the design of your equipment. Renesas Electronics assumes no responsibility for any losses incurred by you or third parties arising from the use of these circuits, software, or information.
- Renesas Electronics has used reasonable care in preparing the information included in this document, but Renesas Electronics does not warrant that such information is error free. Renesas Electronics assumes no liability whatsoever for any damages incurred by you resulting from errors in or omissions from the information included herein.
- Reness Electronics does not assume any liability for infragment of patents, copyrights, or other intellectual property rights of third parties by or arising from the use of Renessa Electronics by a second s
- technical information described in this document. No license, express, implied or otherwise, is granted hereby under any patents, copyrights or other intellectual property rights of Renesas Electronics or others.
- 4. You should not alter, modify, copy, or otherwise misappropriate any Renesas Electronics product, whether in whole or in part. Renesas Electronics assumes no responsibility for any losses incurred by you or third parties arising from such alteration, modification, copy or otherwise misappropriation of Renesas Electronics product.
- 5. Renesas Electronics products are classified according to the following two quality grades: "Standard" and "High Quality". The recommended applications for each Renesas Electronics product depends on the product's quality grade, as indicated below.

\*Standard": Computers; office equipment; communications equipment; test and measurement equipment; audio and visual equipment; home electronic appliances; machine tools; personal electronic equipment; and industrial robots etc.

"High Quality": Transportation equipment (automobiles, trains, ships, etc.); traffic control systems; anti-disaster systems; anti-crime systems; and safety equipment etc.

Renesas Electronics products are neither intended nor authorized for use in products or systems that may pose a direct threat to human life or bodily injury (artificial life support devices or systems, surgical implantations etc.), or may cause serious property damages (nuclear reactor control systems, military equipment etc.). You must check the quality grade of each Renesas Electronics product before using it in a particular application. You may not use any Renesas Electronics product for any application for which it is not intended. Renesas Electronics shall not be in any way liable for any damages or losses incurred by you or third parties arising from the use of any Renesas Electronics product for which the product is not intended by Renesas Electronics.

- 6. You should use the Renesas Electronics products described in this document within the range specified by Renesas Electronics, especially with respect to the maximum rating, operating supply voltage range, movement power voltage range, heat radiation characteristics, installation and other product characteristics. Renesas Electronics shall have no liability for malfunctions or damages arising out of the use of Renesas Electronics products beyond such specified ranges.
- 7. Although Renesas Electronics endeavors to improve the quality and reliability of its products, semiconductor products have specific characteristics such as the occurrence of failure at a certain rate and malfunctions under certain use conditions. Further, Renesas Electronics products are not subject to radiation resistance design. Please be sure to implement safety measures to guard them against the possibility of physical injury, and injury or damage caused by fire in the event of the failure of a Renesas Electronics product, such as safety design for hardware and software including but not limited to redundancy, fire control and malfunction prevention, appropriate treatment for aging degradation or any other appropriate measures. Because the evaluation of microcomputer software alone is very difficult, please evaluate the safety of the final products or systems manufactured by you.
- 8. Please contact a Renesas Electronics sales office for details as to environmental matters such as the environmental compatibility of each Renesas Electronics product. Please use Renesas Electronics products in compliance with all applicable laws and regulations that regulate the inclusion or use of controlled substances, including without limitation, the EU RoHS Directive. Renesas Electronics assumes no liability for damages or losses occurring as a result of your noncompliance with applicable laws and regulations.
- 9. Renesas Electronics products and technology may not be used for or incorporated into any products or systems whose manufacture, use, or sale is prohibited under any applicable domestic or foreign laws or regulations. You should not use Renesas Electronics products or technology described in this document for any purpose relating to military applications or use by the military, including but not limited to the development of weapons of mass destruction. When exporting the Renesas Electronics products or technology described in this document, you should comply with the applicable export control laws and regulations.
- 10. It is the responsibility of the buyer or distributor of Renesas Electronics products, who distributes, disposes of, or otherwise places the product with a third party, to notify such third party in advance of the contents and conditions set forth in this document, Renesas Electronics assumes no responsibility for any losses incurred by you or third parties as a result of unauthorized use of Renesas Electronics products.
- 11. This document may not be reproduced or duplicated in any form, in whole or in part, without prior written consent of Renesas Electronics.
- 12. Please contact a Renesas Electronics sales office if you have any questions regarding the information contained in this document or Renesas Electronics products, or if you have any other inquiries.
- (Note 1) "Renesas Electronics" as used in this document means Renesas Electronics Corporation and also includes its majority-owned subsidiaries.

(Note 2) "Renesas Electronics product(s)" means any product developed or manufactured by or for Renesas Electronics.



#### SALES OFFICES

Refer to "http://www.renesas.com/" for the latest and detailed information

#### **Renesas Electronics Corporation**

http://www.renesas.com

 Renesas Electronics America Inc.

 2880 Scott Boulevard Santa Clara, CA 95050-2554, U.S.A.

 Tel: +1-408-588-6000, Fax: +1-408-588-6130

 Renesas Electronics Canada Limited

 1011 Nicholson Road, Newmarket, Ontario L3Y 9C3, Canada

 Tei: +1-905-898-5441, Fax: +1-905-898-3220

 Renesas Electronics Europe Limited

 Dukes Meadow, Millboard Road, Bourne End, Buckinghamshire, SL8 5FH, U.K

 Tei: +44-1628-651-700, Fax: +444-1628-651-804

 Renesas Electronics Europe GmbH

 Arcadiastrasse 10, 40472 Disseldorf, Germany

 Tei: +49-211-65030, Fax: +449-111-6503-1327

 Renesas Electronics (Shanghal) Co., Ltd.

 7th Floor, Quantum Plaza, No.27 ZhiChunLu Haidian District, Beijing 100083, P.R.China

 Tei: +861-0-8235-1155, Fax: +862-10-8235-7679

 Renesas Electronics (Shanghal) Co., Ltd.

 Unit 204, 205, AZIA Center, No.1233 Lujiazui Bing Rd., Pudong District, Shanghai 200120, China

 Tei: +862-78587-71818, Fax: +862-2086-9022/9044

 Renesas Electronics Hong Kong Limited

 Unit 100-11613, 16FL, Tower 2, Grand Century Place, 193 Prince Edward Road West, Mongkok, Kowloon, Hong Kong

 Tei: +862-2886-9318, Fax: +852-2886-9022/9044

 Renesas Electronics Taiwan Co., Ltd.

 137, No. 335, Fu Shing North Road, Taipei, Taiwan

 Tei: +862-24175-9600, Fax: +862-24175-9670
</tr