

Chipsmall Limited consists of a professional team with an average of over 10 year of expertise in the distribution of electronic components. Based in Hongkong, we have already established firm and mutual-benefit business relationships with customers from, Europe, America and south Asia, supplying obsolete and hard-to-find components to meet their specific needs.

With the principle of "Quality Parts, Customers Priority, Honest Operation, and Considerate Service", our business mainly focus on the distribution of electronic components. Line cards we deal with include Microchip, ALPS, ROHM, Xilinx, Pulse, ON, Everlight and Freescale. Main products comprise IC, Modules, Potentiometer, IC Socket, Relay, Connector. Our parts cover such applications as commercial, industrial, and automotives areas.

We are looking forward to setting up business relationship with you and hope to provide you with the best service and solution. Let us make a better world for our industry!



# Contact us

Tel: +86-755-8981 8866 Fax: +86-755-8427 6832

Email & Skype: info@chipsmall.com Web: www.chipsmall.com

Address: A1208, Overseas Decoration Building, #122 Zhenhua RD., Futian, Shenzhen, China









## **Features**

- Anti-surge
- Wide resistance range
- RoHS compliant\*

## **Applications**

- Pulse power applications
- High voltage applications
- Consumer electronics
- Telecommunications
- Power supplies

## CRS Series - High Power Anti-Surge Chip Resistor

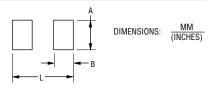
#### **Electrical Characteristics**

Characteristic	CRS0805	CRS1206	CRS2010	CRS2512
Power Rating @ 70°C	0.25 W	0.5 W	1 W	2 W
Operating Temperature Range		-55 °C to	+155 °C	
Maximum Working Voltage	150 V	200 V	200 V	300 V
Maximum Overload Voltage	300 V	400 V	400 V	600 V
Resistance Range / Temperature Coefficient	1 to 9.9 ohms / ±200 PPM/°C 10 ohms to 1 megohm / ±100 PPM/°C			
Tolerance / Standard Resistance Values	1 % / E96 + E24 5 % / E24			

#### **Performance Characteristics**

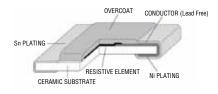
Test	Conditions	Specification
Short Time Overload	2 times rated voltage or maximum overload voltage for 5 seconds.	ΔR ≤±(2 % + 0.1 Ω)
Solderability	245 ±5 °C for 3 ±0.5 seconds.	Over 95 % coverage
Resistance to Solder Heat	260 ±5 °C for 10 ± 1 seconds.	ΔR ≤±(1 % + 0.1 Ω)
Load Life Humidity	40 ±2 °C, 90 to 95 %. 1.5 hours ON, 0.5 hours OFF for 1000 hours at rated power.	ΔR ≤±(3 % + 0.1 Ω)
Load Life	70 °C. 1.5 hours ON, 0.5 hours OFF for 1000 hours at rated power.	ΔR ≤±(3 % + 0.1 Ω)
Temperature Cycle	-55 °C (30 min.), +25 °C (2~3 min.), +155 °C (30 min.), +25 °C (2~3 min.) for five cycles.	ΔR ≤±(1 % + 0.05 Ω)

### **Recommended Solder Pad Layout**

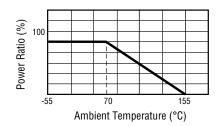


Model	Dimension			
wodei	Α	В	L	
CRS0805	1.30	1.15	3.50	
	(0.051)	(0.045)	(0.138)	
CRS1206	1.80	1.30	4.70	
	(0.071)	(0.051)	(0.185)	
CRS2010	3.00	1.50	6.80	
	(0.118)	(0.059)	(0.268)	
CRS2512	3.70	2.45	7.60	
	(0.146)	(0.096)	(0.299)	

#### Construction

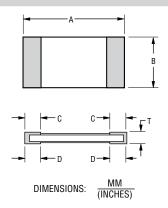


## **Derating Curve**



#### **Product Dimensions**

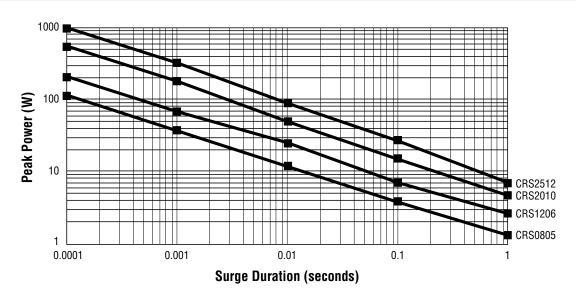
Model	Dimension				
Wodei	Α	В	С	D	Т
CRS0805	$2.00 \pm 0.10$	1.25 ± 0.10	$0.40 \pm 0.20$	$0.40 \pm 0.20$	$0.50 \pm 0.10$
Ch30605	$(0.079 \pm 0.004)$	$(0.049 \pm 0.004)$	$(0.016 \pm 0.008)$	$(0.016 \pm 0.008)$	$(0.020 \pm 0.004)$
CRS1206	$3.10 \pm 0.10$	1.60 ± 0.10	$0.50 \pm 0.20$	$0.50 \pm 0.20$	$0.55 \pm 0.10$
CH31200	$(0.122 \pm 0.004)$	$(0.063 \pm 0.004)$	$(0.020 \pm 0.008)$	$(0.020 \pm 0.008)$	$(0.022 \pm 0.004)$
CRS2010	$5.00 \pm 0.20$	$2.50 \pm 0.20$	$0.60 \pm 0.25$	$0.60 \pm 0.25$	0.55 ± 0.10
Ch32010	$(0.197 \pm 0.008)$	$(0.098 \pm 0.008)$	$(0.024 \pm 0.010)$	$(0.024 \pm 0.010)$	$(0.022 \pm 0.004)$
CRS2512	6.40 ± 0.20	$3.20 \pm 0.20$	$0.60 \pm 0.25$	1.80 ± 0.25	0.60 ± 0.15
Ch32512	$(0.252 \pm 0.008)$	$(0.126 \pm 0.008)$	$(0.024 \pm 0.010)$	$(0.071 \pm 0.010)$	$(0.024 \pm 0.006)$

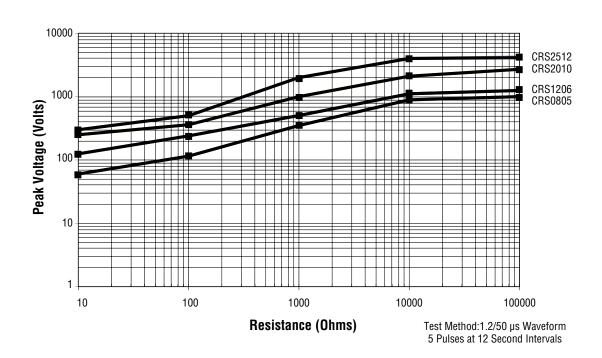


 $<sup>^*</sup>$ RoHS Directive 2002/95/EC Jan. 27, 2003 including annex and RoHS Recast 2011/65/EU June 8, 2011. Specifications are subject to change without notice.

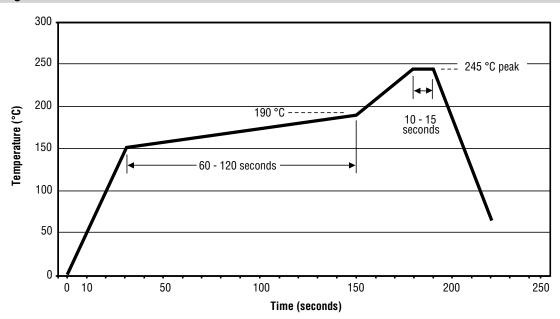
The device characteristics and parameters in this data sheet can and do vary in different applications and actual device performance may vary over time. Users should verify actual device performance in their specific applications.

### **Surge Performance**

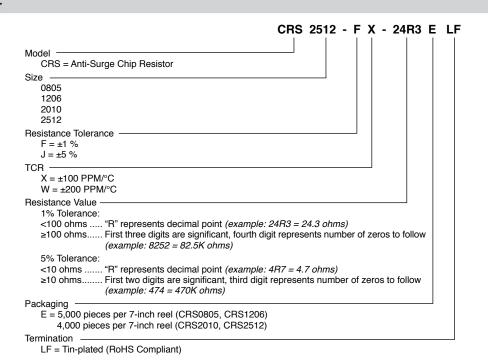




### **Soldering Profile**



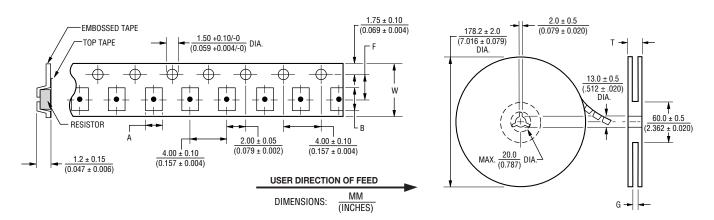
#### **How to Order**



## **CRS Series - High Power Anti-Surge Chip Resistor**

## **BOURNS**®

### Packaging Dimensions (Conforms to EIA RS-481A)



Model	Dimension			
Wodei	Α	A B		W
CRS0805	1.65 ± 0.20	$2.40 \pm 0.20$	$3.50 \pm 0.05$	$8.00 \pm 0.30$
CH30603	$(0.065 \pm 0.008)$	$(0.094 \pm 0.008)$	$(0.138 \pm 0.002)$	$(0.315 \pm 0.012)$
CRS1206	$2.00 \pm 0.20$	$3.60 \pm 0.10$	$3.50 \pm 0.05$	$8.00 \pm 0.30$
Ch31200	$(0.079 \pm 0.008)$	$(0.142 \pm 0.004)$	$(0.138 \pm 0.002)$	$(0.315 \pm 0.012)$
CRS2010	$2.80 \pm 0.20$	$5.50 \pm 0.20$	$5.50 \pm 0.05$	$12.00 \pm 0.30$
Ch32010	$(0.110 \pm 0.008)$	$(0.217 \pm 0.008)$	$(0.217 \pm 0.002)$	$(0.472 \pm 0.012)$
CRS2512	$3.50 \pm 0.20$	$6.70 \pm 0.20$	$5.50 \pm 0.05$	12.00 ± 0.30
	$(0.138 \pm 0.008)$	$(0.264 \pm 0.008)$	$(0.217 \pm 0.002)$	$(0.472 \pm 0.012)$

Model Pcs.		Dimension		
Wodei	per Reel	G	T (MAX.)	
CRS0805	F 000	10.00 ± 1.50	20.00	
CRS1206	5,000	$0.394 \pm 0.059$	(0.587)	
CRS2010	4.000	13.80 ± 1.50	16.70	
CRS2512	4,000	$(0.543 \pm 0.059)$	(0.657)	

## **BOURNS**®

Asia-Pacific: Tel: +886-2 2562-4117 • Email: asiacus@bourns.com

EMEA: Tel: +36 88 520 390 • Email: eurocus@bourns.com

The Americas: Tel: +1-951 781-5500 • Email: americus@bourns.com

www.bourns.com