imall

Chipsmall Limited consists of a professional team with an average of over 10 year of expertise in the distribution of electronic components. Based in Hongkong, we have already established firm and mutual-benefit business relationships with customers from, Europe, America and south Asia, supplying obsolete and hard-to-find components to meet their specific needs.

With the principle of "Quality Parts, Customers Priority, Honest Operation, and Considerate Service", our business mainly focus on the distribution of electronic components. Line cards we deal with include Microchip, ALPS, ROHM, Xilinx, Pulse, ON, Everlight and Freescale. Main products comprise IC, Modules, Potentiometer, IC Socket, Relay, Connector. Our parts cover such applications as commercial, industrial, and automotives areas.

We are looking forward to setting up business relationship with you and hope to provide you with the best service and solution. Let us make a better world for our industry!



Contact us

Tel: +86-755-8981 8866 Fax: +86-755-8427 6832 Email & Skype: info@chipsmall.com Web: www.chipsmall.com Address: A1208, Overseas Decoration Building, #122 Zhenhua RD., Futian, Shenzhen, China







Software and **Support Activation** Quick Start Guide Peonle



Welcome to the Freescale Software Development tools and support activation guide. This document guides you through the registration and activation of your Freescale Software and Support contracts.

- Section 1: How to register your software product and access your software
- Section 2: How to download and license your products
- Section 3: Describes the different registration codes and product options
- Section 4: How to register your support entitlements
- Section 5: Managing Accounts: Shared and personal accounts

NOTE: For additional information on any of the topics in this quick start, refer to the CodeWarrior Suite FAQs at www.freescale.com/ CodeWarriorSuitesFAQ

Step-by-Step Activation Instructions

Register your Software!

You may have acquired your software through the Freescale web site or an Authorized Freescale Distributor.As a result, you have received the registration code labeled on your physical product delivery, or through your order confirmation e-mail.

This registration code is needed to register your software or support contract.



Figure 1: Freescale SW case



Below is an example of the digital download confirmation e-mail:



Figure 2: Order recieved e-mail.

If you received this email, click on "Register Now".

Note: If you receive a confirmation email without a registration code, your order may still be in process, please wait until Freescale completes your purchase, and once fulfilled you will receive your Registration Number. You can also get to the software registration code by logging into **www.freescale.com**, and navigating to "View My Orders" from your "My Freescale" homepage

fr	eesca	ale				A8 * -	MCa	i Alimpele	aberra (Sign Out)
d.	th App	ications Software	t & Tools	Tram	ng & Commun	tes Gamp	ie & Duy	About	
-	Order Cor	firmation							
									x Confirmation
	ank you for yo	r butiness Priote grad	this page for y	rear recipi	. ·				
SY CA DD	a 391732 run order has und the status id darect@fice	out your order is also a been subsuried for pr and shapping details or reactle cous to your en off multiple items may be check on your order to must page	ocerosing Y of your orde and contact ship separ	on will be a within t stely a Your Ord	e notified via 24 hours	Payment Method	Rainsaga		Registration Code
	Cristend Fart		Available		USE 30 200 00	Dept			
	Fail Description								pein Kra

Figure 3: Buy Confirmation page

Or go to **www.freescale.com/activation** Please input your license registration code where prompted.

Products Applications Software & Tools Training & Communities Sample & Buy About	
Forestate	
Software and Support Registration	
Product	
Enter Registration Code"	

Figure 4: www.freescale.com/activation



Next, select an account to host your software:

- Select Personal Account to register the product to your personal freescale.com account
- Add or select an existing shared account to share the product with others.

Note: When creating a new shared account, all members you invite will have to be required on freescale.com prior to receiving access to the product.

Freescale	The Carl & Junge Athents (Thigh Out) @ Engend
Products Applications Software & Tools T	aming & Communities Sample & Buy About
Freedow	
Software and Support Registration	
Register Mo. From	
8 0	
Freibult	
Coder/Vernor Development Subs - Professional Edition, Annual Suboct DLA PRO NL_HAJVY/WHE7(change code)	pton, typelar locked License
Account	
Add product to:	
Persenal Account	
	Select
Persenal Account	
Personal Account Per Enternance per loc hol wat to alway with preva-	Servet
Personal Account Por Entenness prices for war to allow with service Entencients - Indential (Shaned)	Select
Persistent Account Per Sontenanna par en not wan to afen ant ormen Presistente - Internal (Ohaned) Par Statemente par en tel este orden en este ettere	
Periodial Accepted The Economics yau do not early to observe with ormers. Proceedings - Millerand (Marcel) For Economics yao do not explore to observe with others. Periodic Accepted (Marcel)	Salved Salved
Particular Account Por Somewares para los of anno some anno some Parasesares interfaced (Danases) Por Somewares para os initiarias to apara anti ortena Por Somewares para a los dans da los mais antimas Por Somewares para en cal and is comes antimas	Select
Parastal Account The University and Calmands The University and Calmands The Streegenser-Instrumentary and a set of set of the Streegenser-Instrumentary and a set of set of the Streegenser Instrumentary and a set of set of the Streegense Streegense Streegense The Streegense Streegense Streegense Streegenses Streegenses	Salved Salved

Figure 5: Account selection

After selecting the account the confirmation page will appear.

Registration Confirmation		
Product	(RoppiD for 547xF100)	
Prepidwied to:	(parge Plascencia Software Account)	
Registered Date	[F11982014]	
Experience Oale	(Panaders)	
Quantity	71	

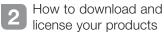
Figure 6: Registration Confirmation Screen

By clicking on "View Products", the product information page will be displayed, from this page you are able to view and access the list of products available to be licensed and or downloaded.

Boftware & Support ProductUst	Produ	ct Information					
Product Search	CodeWarrior Development Suite - Professional						
Order History Recent Product Releases Recent Updates	Delect a vers	en.					
Licensing							
License Lists	Version	Description	Date Available				
	9.2	Codemiante CS for MobileST Processors. Linux Application Edition (Hindows movied) 1989	Jun 1, 2011	Deveload Log			
FAQ	9.2	Code/Variox Exvestigment Studio MobileGT Processor Edition (Vitedovs Hosted) VIIN	Jan 1, 2011	Constitued Log			
Download Help	4.0	Coderitarian DS for Power Architecture, Lanux Application Edition (Mediaus Houted) VML	Jan 1, 2011	Countral Log			
Table at Contents	8.0	Code/Varian DS for Power Architecture, Lanux Platform Editor, Lanux Heated, LINUX.	Jan 1, 2011	Coverised Log			
FAQU	4.8	Coder/Versia DS for Power Architecture, Professional Editor (//Indoon Itunhel) VIIV	2ml 1, 2011	Covericad Log			
	8.7	Code/Twenty for SAPCSIX Publicance (1911	Jan 1, 2011	Conciliant Log			
	0.5	Code/Varias 25 for Freescale 588055 Hybrid Costsuliers Standard Ealthon Vitta	Jan 1, 2011	Deveload Log			
	72	Colevana Development Studio Coliffee Protectore Editor VIII	Jan 1, 2011	Described Los			

Figure 7: Product Information with a single product





You can access your Software products by logging in to Freescale.com > Software Licensing and Support. You can also get to the products from "View My Orders" from your "My Freescale" homepage.

All activated products will be available in the product list

Software & Support	Product Information
Product List	
Product Search	Freescale Software
Order History	
Recent Product Releases	Your choice contains a suite of products. Please select one of the product lines below
Recent Updates	CodeWarrior Development Suite - Basic
Licensing	Code/Warrior Development Suite - Professional MQX Add-on Software
License Lists	
FAQ	
Download Help	
Table of Contents	
FAOs	

Figure 8: Product information with more than one SW.

To activate one of your software products

Click the title of the product that you wish to access, the product details show a list of products you are entitled to license.

14					in call trancor	ne Jorge (Sign Out)
freescale				tent.		Q
Products Application	is Sofwar	t & Tools	Training & Com	nuntes Sample &	Buy About	
mule x Subrard Support x Cole	r/terto Development	Clube - Profession	a a Codettaria fai)	MCU Professional Editors Stated	us Estpar) Fies	
You are a member streatigie lice	nong accounts and	Lare currently vi	wing Jorge Plance	ncie Software Account. (3)	an Accord	
leftware & Support	Product Download					
Product Search	CodeW	arrior for MC	U Profession	Edition (Windows	Eclipse)	
Order History Recent Product Raleases Recent Updates	film	License Kays	Notes			O Countered Hot
Joansing License Lide	Thilythin	will had knowings	without prior writte	liject to expect control laws a n authorization from the com his website to any prohibited	petent prversment authorit	ding this software, you agree we, export or rearport - directly inf-use.
0.0						
Download Help				is, updates, and patches the		0.24
Table of Contents				Code/Harrisr installation is up routitie installed before devi		
EAQ8	Property Capacit support for new devices can be added with Processor Expant Updates A Processor Expant Update assumes the device specific sensor pack has annealy been multiplied. Transfore, the institution order though the following of an time exists and you capacy(s).					
	MOUT	d a Unitate (Car	eral Siddahi			
	Sec. 1	B + Compiler Up	0.00			
		D a Processor E				
	MOUT	LA RTOS Plug	s Condiate			
	Owner	starth service	neth .			
	Device	specific Proces	or Expert Update			
	Fir retails	noturnation rob	trapecite service p	ucht, spitalite or pattient pi	ians mad the into text for a	chie
	Show All	-				5.604
	+ Fields	and the second		0 Fielder	Circlineter.	
	+ installe			42.63	E A Coleviana le Mono Baledi v70 Band	estuders (filedoors fracing) Eiliper
	+ Sever	Past		7.5.9		Serves Park +1 8 Log
	+ Service	Pash		304.94		In Dervice Pack v1 0 0 28
	+ Service	Park.		-443	**************************************	Charging WVCT too Service Pacifi
	+ Service				A CRIMOV - 104 1922/A	

Figure 9: Product Download



On the product download site, you will have access to files, licenses, and also any notes for this product that you may need to add.

Files tab: you will have access to all files related to this product (Installers, Service Packs, Updates and Patches)

Generation of a license file:

- To generate the license that will activate your product, please click on the License Keys tab located below the product title
- The License Information page will appear and will display the license file for your product

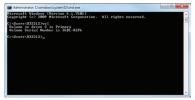
CodeWarri	odeWarrior for MCU Professional Edition (Windows - Eclipse)						
Select All							
Rem Des	cription	CodeWarrior Development Suite - Professional Edition, Annual Subscription, Floating License					
Order Nu Purchase	mber Order Number	CWA-PRO-FL_1-1160827512					
Total Nur	sber of Licenses	1					
License A	pplicable to Product(s)						
Version 10.6	Description Code/Warrier for MCU	Professional Edition (Windows - Eclipse)					
	1 Junible						

Figure 10: License information

- 3. Click on the Generate button located after the Item Description box.
- 4. Enter your host ID information.
 - A. If you are using a Node-Lock License you will be required to enter your Disk Serial Number, Ethernet MAC address or Dongle FlexID

Software & Support Product List	General	te Licenses				
Product Search Order History				Number of Content Academic		
Recent Product Releases Recent Updates		Lowing Applicate to Productive: <u>Strates</u> Descatation 8.8 Code*Conset OS for Prover Architecture, Lanux Platform Editors (Lanux Product) LRUX.				
Licensing License Lats	Node Host D Name	Cisk Serial Number Cisk Serial Number Ethemet Address				
FAQ Deventeed Help	Geralda	FLEX ID				
Table of Contents EAOs						

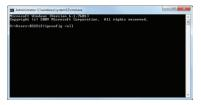
You can get your host details from your system running CMD with the commands "vol" for Disk Serial num (8 digits)





וואַדיעטיסיסtep Activation Instructions (cont.)

Or "ipconfig /all" for Ethernet MAC.



B. For floating license enter your server Disk Serial Num or Ethernet address plus the name or IP address.

Note: Redundant server configuration is optional. If you need to have triple redundancy, please complete the host information for servers 2 and 3. If you have a single server please discard this option and leave the fields blank.

- 5. Click on Generate.
- 6. The View Licenses page appears with the file to activate your product.

		Number of Licenses	Number of Licenses to Cenerate
cense Applicable to Producting Version Description 18.6 Code/Varrier for MCU	Professional Edition (Windows - Eclipse)	1	1*
		* May No	t Be Divided
elect an existing License Host fr	the life of an andre a state and		
visting License Hosts	-Select an existing License Host- *		
erver Host ID *			
erver Name / IP Address *			
ort Iost Description			
ost Description			
ost Description	konse lies can run is a redundart 3 - konse server	dutler. If you want to use this option	, enter both redundant
ost Description	Seense files can run in a redundant 3 - Konne server ny server above, including port numbers. Redundant 1	duster. If you want to use this option isonae servers are not required. (Op	, enter both redundant fonal)
or high-availability environments privers below as well as the pren	Reene files can run is a redundant 1 - Konne server ary server above, including port numbers. Redundant is	cluster. If you want to use this option cause servers are not required. (Op	, enter both redundant forna)
ost Description or high-availability environments mens below as well as the prim ed. Server Host ID	ary server above, including port numbers. Redundant is	cluster. If you want to use this option Genese servers are not required. (Op	, enter both redundant tonal)
ost Description or high-availability environments nivers below as well as the pren ed. Server Host ID erver Name / IP Address	ary server above, including port numbers. Redundant is	skeler. If you want to use this splice Sense servers are not required. (Op	, enter both redundant fonal)
ost Description vr high-avalability environments rvens bekev as well as the prem ed. Server Host ID erver Name / IP Address oft	ary server above, including port numbers. Redundant is	chater. If you want to use this option losses servers are not required. (Op	, enter both redundant forca)
ost Description w high-availability environments wers below as well as the prim rol. Server Host ID erver Name / IP Address oft ost Description	ary server above, including port numbers. Redundant is	cluster. If you want to use this optice bases services are not required. (Op	, enter bolh redundant Bonal
v hgh-availability environments rwes below as well as the prim ed. Server Hest ID rever Name / IP Address xit soft Description ed. Server Host ID	ary terver above, including post numbers. Findundant is	cluder. If you want to use this option costs servers are not required. (Op	, enter both redundant
ost Description	ary terver above, including post numbers. Findundant is	skeler if you want to save this option isome environ are not negated. (Op	Lenter bolb redundant fonal

Click on Save All to save the license files into the appropriate location within your specific software installation. Download the file and locate this license.dat file per the examples below:



וואדיע-step Activation Instructions (cont.)

Classic-CodeWarrior (versions 9.x and lower):

Path = by default is = Program Files\ Freescale\ CodeWarrior for [Platform] [Version]

Example

C:\Program Files\Freescale\CodeWarrior for ColdFire v7.2

Eclipse-based CodeWarrior (versions 10.0 and higher):

Drive\Freescale\ CW [Platform][Version]\ [Platform]

Example

C:\Program Files\Freescale\CW MCU v10.0\MCU



Entitlements and products options

There are different products you may register on your Freescale Software and Support portal.

You can register softwares, Support contracts, Standalone Processor Expert products, Automotive software, enablement and evaluation Softwares.

Here are some examples of these entitlements:

CodeWarrior Software – CodeWarrior Software contains several CodeWarrior products unique to specific Freescale architectures. For more information, please select the link below:

www.freescale.com/webapp/ sps/site/overview.jsp?code=CW_ SUITES&tid=CWH

Examples:

DLA-STANDARD-FL_DDAXXX4548 CWA-PRO-NL_DDAWCZXXXX



Node-Locked vs. Floating Licenses

CodeWarrior Development Suites can be purchased with either a node-locked or floating license model. If you chose the node-locked option, you can either lock your suite to a single computer or to a USB dongle. If you chose the floating license option, you will lock your suite to a license server.

Note: You will find more details about these license options at www.freescale.com/ licensingFAQ

All CodeWarrior Development Suites come with one year of technical support and maintenance, the year of technical support begins on registration date of the suite.

For the CodeWarrior Perpetual Suite, the first year of support and maintenance is included in the price of your initial purchase and must be renewed yearly to continue to receive all the benefits listed below. For the CodeWarrior Annual Subscription Suite, support and maintenance is always bundled with the purchase of the CodeWarrior Development Suite, and the subscription itself must be renewed annually.

With a current Technical Support Contract you receive:

- Access to Technical Support via email, web and phone
- Ability to query outstanding service requests submitted by the customer
- On-line support
- Free product version upgrades within the development suite as they become available
- Access to all CodeWarrior products
 within the development suite
- Service Packs in support of new silicon releases
- · Software patches and updates



Supply-Step Activation Instructions (cont.)

Freescale Support Contracts are offered for MQX[™] RTOS support. QorlQ Linux software development kit (SDK). Laverscape Application Solutions Kit (ASK) and Reference Design System Support. These prioritized support options will streamline your development efforts. whether you are just getting started or aetting deep into your development cycle. Check more information on Section 4.


Examples:

DL-MQXLVL2-P KBPIEYXXXX SDK-SUPPORT OUGQWXXXX

Standalone Products

Processor Expert Software & components is a development system to create, configure, optimize, migrate, and deliver software components that generate source code for Freescale silicon. These are available as licensable add-ons, as well as integrated within Freescale software products such as CodeWarrior.

For the Processor Expert Component add-ons, vou can activate these thru a license key. Combine the features of your processor expert with your CodeWarrior license by copying and pasting the license increments to the CodeWarrior license file



Example

DLP-MCF-TERM-CX TQFASFXXX





Register your Support Contract

Accelerate your design success with prioritized support contracts. You can register these contracts just as you do with Software products.

- 1. Go to **www.freescale.com/activation** to start the registration process.
- 2. Enter valid support contract registration code



3. Select an account to assign the Software Support contract.



 Complete the online form to submit your project details to the support team for final set up.

Note: In order to complete the form, you are required to accept the Agreements Terms. If you do not agree, stop and contact your Freescale representative.



ווישיס step Activation Instructions (cont.)

MQX Support Form	
Company name:	
Entitlement ID:	DL-LVL2MQX-050_VUTMI05081
Project Name:	
Freescale - MCU's or MPU's Part Number:	
MQX RTOS Version:	
Project Overview:	
Development Tools:	
Development Tool Version:	
Accept Agreement terms.	0
Contact 1:	Contact 2:
Name :	Name :
Tomas Isaac Paez Rodriguez	
Email contact:	Email contact
b33911@freescale.com	
Phone Number:	Phone Number:
+52(33)32832100	
Cancel	Submit

Figure 13: Support Project details Form

5. This completes the registration process, a confirmation screen will be displayed.

Registration Confirmation	
hanks for registering [MQX Commercial Support Package - 50 Hours - 12 Mon	ths]
egistered to:Freescale - Hold Account	
egistered Date:11/18/2014	
xpiration Date:11/18/2015	
luantity:1	
upport Hours:0	
eg. Code:DL-LVL2MQX-050_VUTMIO5081	
WLIC_DEFUALT_INS	
eamsite Abstract (WIP)	
efault Instructions	

Figure 14: Confirmation Screen

5 Shared and personal accounts

You are now able to manage your software accounts and share your products.

You will be able to create new Shared accounts when registering a product if you are planning to share this software with your development team.



וואדיע-step Activation Instructions (cont.)

Creating a shared Software account:



- To create a new shared account click on "New Shared Account" on the "Add Product To" section
- 2. Enter a name for the shared account and add the members that will have access.

1.1						
	CodeWarrior Development Suite - Basic Edition, Annual Subscription, Node-locked Licen					
	WA-BASIC-NL_WIKHQU5664					
()	tegister a different product)					
ev	Account:					
Ac	count Name:					
	New Account Name					
Me	mbers: email Address					
Me	mbers:					
Me	mbers: email Address					
Me	mbers: email Address email Address					

Note: Members added in this account must have a registered profile in Freescale.com in order to access to the shared account.

A Shared Account Invitation will be sent to the members added.

Moving between Accounts

Boftware & Support Product List	Your legits (D shows that you are a member on multiple account). Please select the account you wish to use for the current session or logits as another user.				
Product Search	Company Name	Name	Nobel		
Order History Bacast Product Balanter	Presscale - Informal	George Plancencia	(CRIX.NL edit)		
Recent Updates	KP Account	Jorge Pleasencia	(CRAMARI		
	Jurge Plancencia Software Account	Jorge Plescencia	(CRR.N.edt)		
Licensing License Litts	Table, Paul	Jorge Plancencia	(CRR.N. HOR)		
	Pascence_Jorge	Jurge Plandencia	(Chik burdit)		
FAQ	Teshe_Account	George Plancencia	LCR.R.M. editi		
Download Help Table of Contents E4On	(Fyou thick these accounts should be merged please contact (Support.)				

Figure 15: Account Selection, New shared account

You can move between Accounts to select different groups and projects.

You are a member of multiple licer	tsing accounts and are currently viewing Shared Account Te t(Switch Account)		
Software & Support	Product Information		
Product List			
Product Search	Freescale Software		
Order History			
Recent Product Releases	Your choice contains a suite of products. Please select one of the product lines be		
Recent Updates	CodeWarrior Development Suite - Professional		
Licensing	CodeWarrior Development Suite - Standard		
License Lists			



Adding or removing members

You can add or remove members by entering a Service request.

www.freescale.com/webapp/ servicerequest.create_SR.framework and selecting the Category: Software Product Support and the Topic: License Issue.

*Required Fields			
Step 1 :	Category* :	Software Product Support	٠
Step 2 : Topic* :		License Issue	
	0	Cancel Next	







Support

Visit **freescale.com/support** for a list of phone numbers within your region.

Warranty

Visit freescale.com/warranty for complete warranty information.

For more information, visit freescale.com

Freescale and the Freescale logo are trademarks of Freescale Semiconductor, Inc., Reg. U.S. Pat. & Tm. Off. Tower is a trademark of Freescale Semiconductor, Inc. All other product or service names are the property of their respective owners. © 2014 Freescale Semiconductor, Inc.



Doc Number: SWSUPPACTQS REV 0