imall

Chipsmall Limited consists of a professional team with an average of over 10 year of expertise in the distribution of electronic components. Based in Hongkong, we have already established firm and mutual-benefit business relationships with customers from, Europe, America and south Asia, supplying obsolete and hard-to-find components to meet their specific needs.

With the principle of "Quality Parts, Customers Priority, Honest Operation, and Considerate Service", our business mainly focus on the distribution of electronic components. Line cards we deal with include Microchip, ALPS, ROHM, Xilinx, Pulse, ON, Everlight and Freescale. Main products comprise IC, Modules, Potentiometer, IC Socket, Relay, Connector. Our parts cover such applications as commercial, industrial, and automotives areas.

We are looking forward to setting up business relationship with you and hope to provide you with the best service and solution. Let us make a better world for our industry!



Contact us

Tel: +86-755-8981 8866 Fax: +86-755-8427 6832 Email & Skype: info@chipsmall.com Web: www.chipsmall.com Address: A1208, Overseas Decoration Building, #122 Zhenhua RD., Futian, Shenzhen, China





PRODUCT FAMILY DATA SHEET

PRELIMINARY - January 17, 2014

Cree[®] XLamp[®] CXA1310 LED



PRODUCT DESCRIPTION

The XLamp CXA1310 is Cree's newest High Density (HD) LED array, featuring a 6-mm optical source and enabling lighting manufacturers to create a new generation of products that delivers the same intensity and light quality as 20-W ceramic metal halide (CMH) at up to 50 percent lower power. The new HD class of CXA arrays provide unrivaled lumen density that can reduce system cost for the next generation of LED spotlights.

The CXA LED Design Guide provides basic information on the requirements to use the CXA1310 LED successfully in luminaire designs.¹

FEATURES

- Available in 4-step and 2-step EasyWhite[®] bins at 2700 K, 3000 K, 3500 K, 4000 K and 5000 K CCT
- Available in ANSI white bins at 4000 K and 5000 K CCT
- Available in 70-, 80-, 90- and 93-minimum CRI options
- Forward voltage options: 18 V & 36 V
- 85 °C binning and characterization
- Maximum drive current: 900 mA (18 V), 450 mA (36 V)
- 115° viewing angle, uniform chromaticity profile
- Top-side solder connections
- Thermocouple attach point
- NEMA SSL-3 2011 standard flux bins

TABLE OF CONTENTS

Characteristics 2
Operating Limits 3
Flux Characteristics, EasyWhite
Order Codes and Bins - 18 V $\ldots 4$
Flux Characteristics, ANSI White
Order Codes and Bins - 18 V $\ldots 5$
Flux Characteristics, EasyWhite
Order Codes and Bins - 36 V $\ldots \ldots 6$
Flux Characteristics, ANSI White
Order Codes and Bins - 36 V $\ldots \ldots$ 7
Relative Spectral Power Distribution . 8
Electrical Characteristics
Relative Luminous Flux10
Relative Luminous Flux11
Typical Spatial Distribution12
Performance Groups - Brightness12
Performance Groups - Chromaticity.13
Cree EasyWhite Bins Plotted on the
1931 CIE Color Space14
Cree ANSI White Bins Plotted on
the 1931 CIE Color Space15
Bin and Order Code Formats16
Mechanical Dimensions17
Thermal Design18
Notes19
Packaging20

Cree XLamp CXA LED Design Guide, Design Guide DG02, www.cree.com/ xlamp_app_notes/cxa_design_guide



CHARACTERISTICS

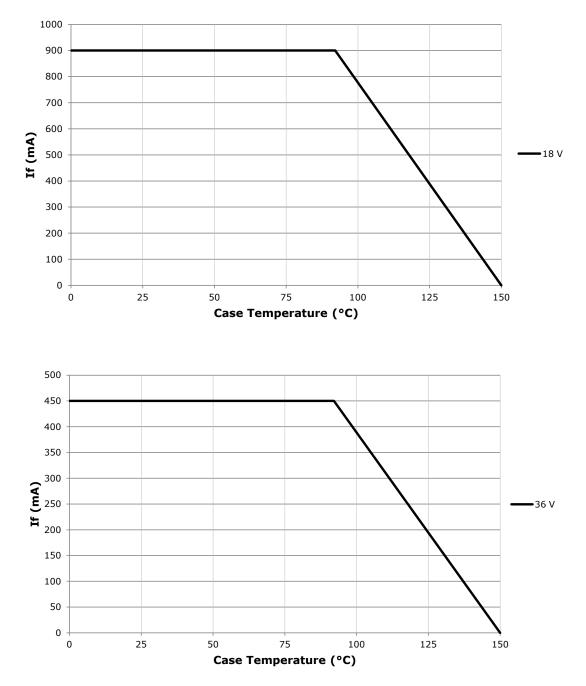
Characteristics	Unit	Minimum	Typical	Maximum
Viewing angle (FWHM)	degrees		115	
ESD withstand voltage (HBM per Mil-Std-883D)	V			8000
DC forward current (18 V)	mA			900*
DC forward current (36 V)	mA			450*
Reverse current	mA			0.1
Forward voltage (18 V, @ 700 mA, 85 °C)	V		18	
Forward voltage (36 V, @ 350 mA, 85 °C)	V			42

* Refer to the Operating Limits section.



OPERATING LIMITS

The maximum current rating of the CXA1310 is dependent on the case temperature (Tc) when the LED has reached thermal equilibrium under steady-state operation. Please refer to the Mechanical Dimensions section on page 3 for the location of the Tc measurement point.





FLUX CHARACTERISTICS, EASYWHITE ORDER CODES AND BINS - 18 V ($I_F = 700 \text{ mA}, T_J = 85 \text{ °C}$)

The following tables provide order codes for XLamp CXA1310 LEDs. For a complete description of the order code nomenclature, please reference Bin and Order Code Formats (page 16).

сст	CRI		Base Order Codes Min. Luminous Flux @ 700 mA		2-	-Step Order Code	4-Step Order Code		
Range	Min	Тур	Group	Flux (lm) @ 85 °C	Flux (lm) @ 25 °C*	Chromaticity Region		Chromaticity Region	
	70	75	K2	1200	1344	50H	CXA1310-0000-000F00K250H	50F	CXA1310-0000-000F00K250F
	70	/5	K4	1290	1445	эли	CXA1310-0000-000F00K450H	JUF	CXA1310-0000-000F00K450F
E000 K	80]4	1120	1255	FOH	CXA1310-0000-000F0HJ450H	50F	CXA1310-0000-000F0HJ450F
5000 K	80		K2	1200	1344	50H	CXA1310-0000-000F0HK250H	SUF	CXA1310-0000-000F0HK250F
	90	95	H2	900	1008	50H	CXA1310-0000-000F0UH250H	50F	CXA1310-0000-000F0UH250F
	90	95	H4	970	1086	эли	CXA1310-0000-000F0UH450H	JUF	CXA1310-0000-000F0UH450F
	70	75	K2	1200	1344	40H	CXA1310-0000-000F00K240H	40F	CXA1310-0000-000F00K240F
	70	/5	K4	1290	1445	400	CXA1310-0000-000F00K440H	40F	CXA1310-0000-000F00K440F
4000 K	80]4	1120	1255	404	CXA1310-0000-000F0HJ440H	405	CXA1310-0000-000F0HJ440F
4000 K	80		K2	1200	1344	40H	CXA1310-0000-000F0HK240H	40F	CXA1310-0000-000F0HK240F
	90	95	H2	900	1008	40H	CXA1310-0000-000F0UH240H	40F	CXA1310-0000-000F0UH240F
	90	95	H4	970	1086	400	CXA1310-0000-000F0UH440H	40F	CXA1310-0000-000F0UH440F
	80		J2	1040	1165	35H	CXA1310-0000-000F00J235H	35F	CXA1310-0000-000F00J235F
3500 K	80]4	1120	1255	5511	CXA1310-0000-000F00J435H	55F	CXA1310-0000-000F00J435F
2200 K	93	95	G4	840	941	35H	CXA1310-0000-000F0YG435H	35F	CXA1310-0000-000F0YG435F
	93	93	H2	900	1008	1166	CXA1310-0000-000F0YH235H	55F	CXA1310-0000-000F0YH235F
	80		J2	1040	1165	30H	CXA1310-0000-000F00J230H	30F	CXA1310-0000-000F00J230F
3000 K	80]4	1120	1255	5011	CXA1310-0000-000F00J430H	306	CXA1310-0000-000F00J430F
3000 K	93	95	G2	780	881	30H	CXA1310-0000-000F0YG230H	30H	CXA1310-0000-000F0YG230F
	93	93	G4	840	941	5011	CXA1310-0000-000F0YG430H	5011	CXA1310-0000-000F0YG430F
	80		H4	970	1086	27H	CXA1310-0000-000F00H427H	27F	CXA1310-0000-000F00H427F
2700 1/	80		J2	1040	1165	2711	CXA1310-0000-000F00J227H	275	CXA1310-0000-000F00J227F
2700 K	02	05	F4	730	831	27H	CXA1310-0000-000F0YF427H	27F	CXA1310-0000-000F0YF427F
93	32	93 95	G2	780	881	2/П	CXA1310-0000-000F0YG227H	2/Г	CXA1310-0000-000F0YG227F

Notes

Cree maintains a tolerance of ±7% on flux and power measurements, ±0.005 on chromaticity (CCx, CCy) measurements and a tolerance of ±2 on CRI measurements.



FLUX CHARACTERISTICS, ANSI WHITE ORDER CODES AND BINS - 18 V ($I_F = 700 \text{ mA}$, $T_J = 85 \text{ °C}$)

The following tables provide order codes for XLamp CXA1310 LEDs. For a complete description of the order code nomenclature, please reference Bin and Order Code Formats (page 16).

CCT Range	CRI			Base Order Cod lin. Luminous F @ 350 mA		Chromaticity Regions	Order Code	
	Min	Тур	Group	Group Flux (lm) Flux (lm) @ 85 °C @ 25 °C*				
	70	75	K2	1200	1344	3A0, 3B0, 3C0, 3D0	CXA1310-0000-000F00K20E3	
	70	/3	K4	1290	1445	3A0, 3B0, 3C0, 3D0	CXA1310-0000-000F00K40E3	
5000 K	80		J4	1120	1255	3A0, 3B0, 3C0, 3D0	CXA1310-0000-000F0HJ40E3	
2000 K	00		K2	1200	1344		CXA1310-0000-000F0HK20E3	
	90	95	H2	900	1008	3A0, 3B0, 3C0, 3D0	CXA1310-0000-000F0UH20E3	
		95	H4	970	1086	JA0, 300, 300, 300	CXA1310-0000-000F0UH40E3	
	70	75	K2	1200	1344	5A0, 5B0, 5C0, 5D0	CXA1310-0000-000F00K20E5	
	70	75	K4	1290	1445	JA0, JD0, JC0, JD0	CXA1310-0000-000F00K40E5	
4000 K	80		J4	1120	1255	5A0, 5B0, 5C0, 5D0	CXA1310-0000-000F0HJ40E5	
4000 K	00		K2	1200	1344	JA0, JD0, JC0, JD0	CXA1310-0000-000F0HK20E5	
	90	95	H2	900	1008	5A0, 5B0, 5C0, 5D0	CXA1310-0000-000F0UH20E5	
	90	50	H4	970	1086	340, 300, 300, 300	CXA1310-0000-000F0UH40E5	

Notes

Cree maintains a tolerance of ±7% on flux and power measurements, ±0.005 on chromaticity (CCx, CCy) measurements and a tolerance of ±2 on CRI measurements.



FLUX CHARACTERISTICS, EASYWHITE ORDER CODES AND BINS - 36 V ($I_F = 350 \text{ mA}, T_J = 85 \text{ °C}$)

The following tables provide order codes for XLamp CXA1310 LEDs. For a complete description of the order code nomenclature, please reference Bin and Order Code Formats (page 16).

сст	CRI		Base Order Codes Min. Luminous Flux @ 350 mA		2.	-Step Order Code	4-Step Order Code		
Range	Min	Тур	Group	Flux (lm) @ 85 °C	Flux (lm) @ 25 °C*	Chromaticity Region		Chromaticity Region	
	70	75	K2	1200	1344	50H	CXA1310-0000-000N00K250H	50F	CXA1310-0000-000N00K250F
	70	75	K4	1290	1445	эли	CXA1310-0000-000N00K450H	JUF	CXA1310-0000-000N00K450F
5000 K	80]4	1120	1255	50H	CXA1310-0000-000N0HJ450H	50F	CXA1310-0000-000N0HJ450F
5000 K	80		K2	1200	1344	эли	CXA1310-0000-000N0HK250H	JUF	CXA1310-0000-000N0HK250F
	90	95	H2	900	1008	50H	CXA1310-0000-000N0UH250H	50F	CXA1310-0000-000N0UH250F
	90	95	H4	970	1086	эли	CXA1310-0000-000N0UH450H	JUF	CXA1310-0000-000N0UH450F
	70	75	K2	1200	1344	40H	CXA1310-0000-000N00K240H	40F	CXA1310-0000-000N00K240F
	70	75	K4	1290	1445	408	CXA1310-0000-000N00K440H	40F	CXA1310-0000-000N00K440F
4000 K	80		J4	1120	1255	4011	CXA1310-0000-000N0HJ440H	405	CXA1310-0000-000N0HJ440F
4000 K	80		K2	1200	1344	40H	CXA1310-0000-000N0HK240H	40F	CXA1310-0000-000N0HK240F
	90	95	H2	900	1008	40H	CXA1310-0000-000N0UH240H	40F	CXA1310-0000-000N0UH240F
	90	95	H4	970	1086	400	CXA1310-0000-000N0UH440H	40F	CXA1310-0000-000N0UH440F
	80		J2	1040	1165	35H	CXA1310-0000-000N00J235H	35F	CXA1310-0000-000N00J235F
2500 1/	80]4	1120	1255	лсс	CXA1310-0000-000N00J435H	222	CXA1310-0000-000N00J435F
3500 K	93	95	G4	840	941	35H	CXA1310-0000-000N0YG435H	35F	CXA1310-0000-000N0YG435F
	92	95	H2	900	1008	лсс	CXA1310-0000-000N0YH235H	222	CXA1310-0000-000N0YH235F
	80		J2	1040	1165	30H	CXA1310-0000-000N00J230H	30F	CXA1310-0000-000N00J230F
3000 K	80]4	1120	1255	2011	CXA1310-0000-000N00J430H	201	CXA1310-0000-000N00J430F
3000 K	02	95	G2	780	881	2011	CXA1310-0000-000N0YG230H	2011	CXA1310-0000-000N0YG230F
	93	95	G4	840	941	30H	CXA1310-0000-000N0YG430H	30H	CXA1310-0000-000N0YG430F
	80		H4	970	1086	274	CXA1310-0000-000N00H427H	275	CXA1310-0000-000N00H427F
2700 1/	80		J2	1040	1165	27H	CXA1310-0000-000N00J227H	27F	CXA1310-0000-000N00J227F
2700 K	0.2	OF	F4	730	831	27H	CXA1310-0000-000N0YF427H	27F	CXA1310-0000-000N0YF427F
93	93	93 95	G2	780	881	2/П	CXA1310-0000-000N0YG227H	2/F	CXA1310-0000-000N0YG227F

Notes

Cree maintains a tolerance of ±7% on flux and power measurements, ±0.005 on chromaticity (CCx, CCy) measurements and a tolerance of ±2 on CRI measurements.



FLUX CHARACTERISTICS, ANSI WHITE ORDER CODES AND BINS - 36 V ($I_F = 350 \text{ mA}$, $T_J = 85 \text{ °C}$)

The following tables provide order codes for XLamp CXA1310 LEDs. For a complete description of the order code nomenclature, please reference Bin and Order Code Formats (page 16).

CCT Range	CRI			Base Order Cod lin. Luminous F @ 350 mA		Chromaticity Regions	Order Code	
	Min	Тур	Group Flux (lm) Flux (lm) @ 85 °C @ 25 °C*					
	70	75	K2	1200	1344	240 280 200 200	CXA1310-0000-000N00K20E3	
	70	/5	K4	1290	1445	3A0, 3B0, 3C0, 3D0	CXA1310-0000-000N00K40E3	
5000 K	80		J4	1120	1255	3A0, 3B0, 3C0, 3D0	CXA1310-0000-000N0HJ40E3	
3000 K	00		K2	1200	1344		CXA1310-0000-000N0HK20E3	
	90	95	H2	900	1008	3A0, 3B0, 3C0, 3D0	CXA1310-0000-000N0UH20E3	
	90	35	H4	970	1086	JA0, JE0, JC0, JE0	CXA1310-0000-000N0UH40E3	
	70	75	K2	1200	1344	5A0, 5B0, 5C0, 5D0	CXA1310-0000-000N00K20E5	
	70	/5	K4	1290	1445	JA0, JD0, JC0, JD0	CXA1310-0000-000N00K40E5	
4000 K	80		J4	1120	1255	5A0, 5B0, 5C0, 5D0	CXA1310-0000-000N0HJ40E5	
4000 K	00		K2	1200	1344	JA0, JD0, JC0, JD0	CXA1310-0000-000N0HK20E5	
	90	95	H2	900	1008	5A0, 5B0, 5C0, 5D0	CXA1310-0000-000N0UH20E5	
	90	50	H4	970	1086	340, 300, 300, 300	CXA1310-0000-000N0UH40E5	

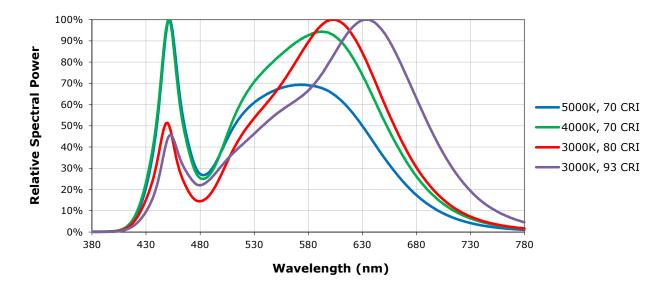
Notes

Cree maintains a tolerance of ±7% on flux and power measurements, ±0.005 on chromaticity (CCx, CCy) measurements and a tolerance of ±2 on CRI measurements.



RELATIVE SPECTRAL POWER DISTRIBUTION (18 V, I_F = 700 \text{ mA}; 36 V, I_F = 350 \text{ mA}, T_J = 85 \text{ °C})

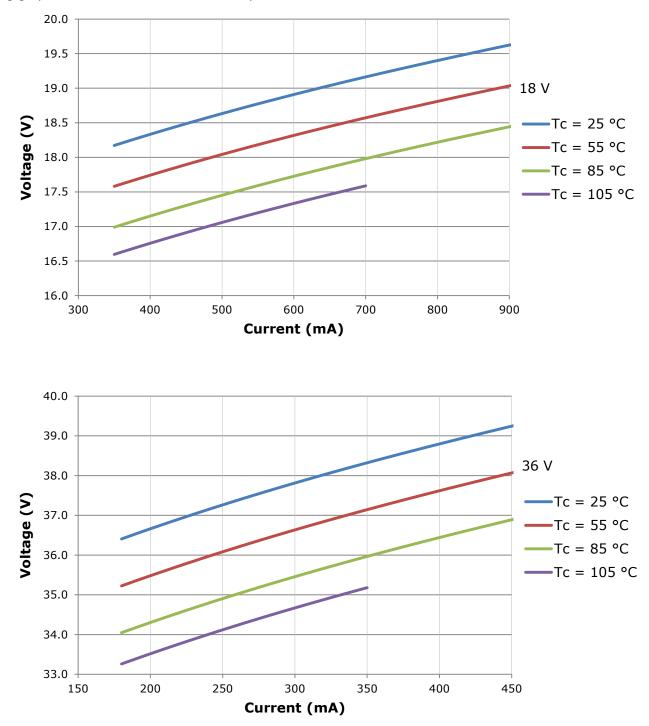
The following graph is the result of a series of pulsed measurements at 350 mA for the 18-V CXA1310 LED and 700 mA for the 36-V CXA1310 LED and $T_1 = 85$ °C.





ELECTRICAL CHARACTERISTICS

The following graph is the result of a series of steady-state measurements.





•

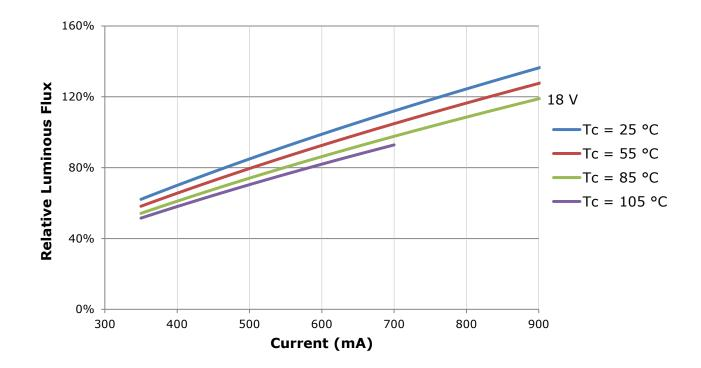
PRELIMINARY - January 17, 2014

RELATIVE LUMINOUS FLUX

The relative luminous flux values provided below are the ratio of:

- · Measurements of CXA1310 at steady-state operation at the given conditions, divided by
- Flux measured during binning, which is a pulsed measurement at 700 mA at $T_1 = 85$ °C for the 18-V CXA1310 LED.

For example, at steady-state operation of Tc = 55 °C, $I_F = 500$ mA, the relative luminous flux ratio is 80% in the chart below. A CXA1310 LED that measures Im during binning will deliver Im (* 0.8) at steady-state operation of Tc = 55 °C, $I_F = 500$ mA.





•

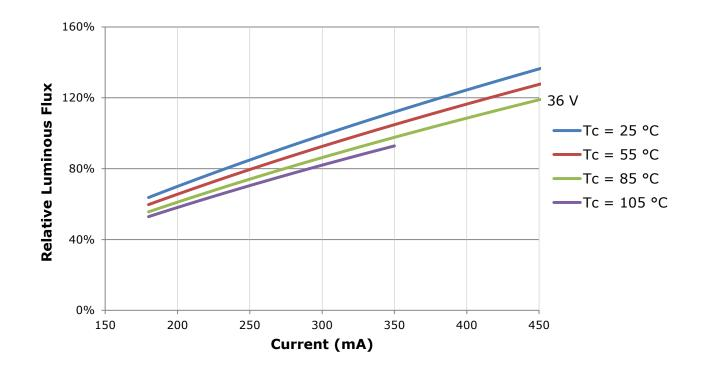
PRELIMINARY - January 17, 2014

RELATIVE LUMINOUS FLUX

The relative luminous flux values provided below are the ratio of:

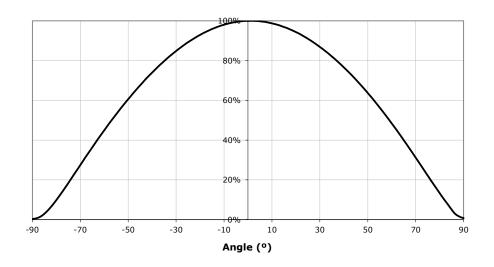
- Measurements of CXA1310 at steady-state operation at the given conditions, divided by
- Flux measured during binning, which is a pulsed measurement at 350 mA at T_{j} = 85 °C for the 36-V CXA1310 LED.

For example, at steady-state operation of Tc = 55 °C, $I_F = 250$ mA, the relative luminous flux ratio is 80% in the chart below. A CXA1310 LED that measures Im during binning will deliver Im (* 0.8) at steady-state operation of Tc = 55 °C, $I_F = 250$ mA.





TYPICAL SPATIAL DISTRIBUTION



PERFORMANCE GROUPS - BRIGHTNESS (18 V, $I_F = 700 \text{ mA}$; 36 V, $I_F = 350 \text{ mA}$, $T_J = 85 \text{ °C}$)

XLamp CXA1310 LEDs are tested for luminous flux and placed into one of the following bins.

Group Code	Min. Luminous Flux	Max. Luminous Flux
F4	730	780
G2	780	840
G4	840	900
H2	900	970
H4	970	1040
J2	1040	1120
J4	1120	1200
К2	1200	1290
К4	1290	1380



PERFORMANCE GROUPS - CHROMATICITY (T₁ = 85 °C)

XLamp CXA1310 LEDs are tested for chromaticity and placed into one of the regions defined by the following bounding coordinates.

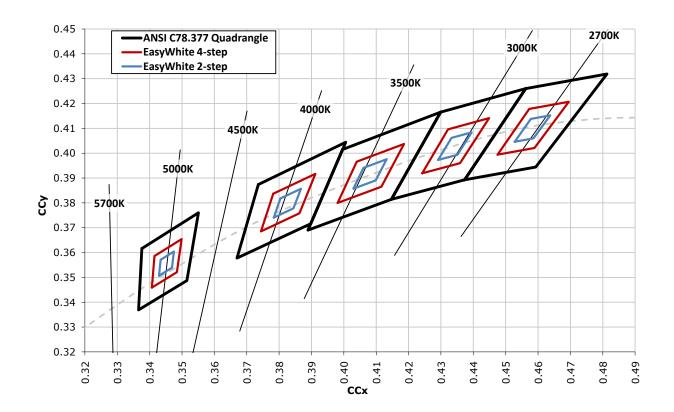
EasyWhite Color Temperatures – 4-Step							
Code	ССТ	x	У				
		0.3407	0.3459				
50F	5000K	0.3415	0.3586				
JUF	JUUUK	0.3499	0.3654				
		0.3484	0.3521				
		0.3744	0.3685				
40F	4000K	0.3782	0.3837				
40F	4000K	0.3912	0.3917				
		0.3863	0.3758				
	3500K	0.3981	0.3800				
35F		0.4040	0.3966				
222		0.4186	0.4037				
		0.4116	0.3865				
		0.4242	0.3919				
30F	3000K	0.4322	0.4096				
30F	3000K	0.4449	0.4141				
		0.4359	0.3960				
		0.4475	0.3994				
27F	27001	0.4573	0.4178				
275	2700K	0.4695	0.4207				
		0.4589C	0.4021				

EasyWhite Color Temperatures – 2-Step							
Code	ССТ	x	У				
		0.3429	0.3507				
50H	5000K	0.3434	0.3571				
500	JUUUK	0.3475	0.3604				
		0.3469	0.3539				
		0.3784	0.3741				
40H	4000K	0.3804	0.3818				
401	4000K	0.3867	0.3857				
		0.3844	0.3778				
		0.4030	0.3857				
35H	3500K	0.4061	0.3941				
2211		0.4132	0.3976				
		0.4099	0.3890				
		0.4291	0.3973				
30H	3000K	0.4333	0.4062				
3011	3000K	0.4395	0.4084				
		0.4351	0.3994				
		0.4528	0.4046				
27H	2700K	0.4578	0.4138				
2/11	2700K	0.4638	0.4152				
		0.4586	0.4060				

ANSI White Bins						ANSI White Bins				
Code	ССТ	Bin Code	x	У		Code	ССТ	Bin Code	x	У
			.3371	.3490					.3670	.3578
		3A0	.3451	.3554				5A0	.3702	.3722
		SAU	.3440	.3427				SAU	.3825	.3798
			.3366	.3369					.3783	.3646
			.3376	.3616				5B0	.3702	.3722
	5000K	3B0	.3463	.3687		0E5	4000K		.3736	.3874
			.3451	.3554					.3869	.3958
052			.3371	.3490					.3825	.3798
0E3		200	.3463	.3687				5C0	.3825	.3798
			.3551	.3760					.3869	.3958
		3C0	.3533	.3620					.4006	.4044
			.3451	.3554					.3950	.3875
			.3451	.3554					.3783	.3646
		200	.3533	.3620				500	.3825	.3798
		3D0	.3515	.3487				5D0	.3950	.3875
			.3440	.3427					.3898	.3716



PRELIMINARY - January 17, 2014 CREE EASYWHITE BINS PLOTTED ON THE 1931 CIE COLOR SPACE (T₁ = 85 °C)





PRELIMINARY - January 17, 2014 CREE ANSI WHITE BINS PLOTTED ON THE 1931 CIE COLOR SPACE (T, = 85 °C) 0.42 3500K 0.41 4000K 0.40 4500K 5C 0.39 5B 5000K 0.38 Ś 5D 0.37 5A 5700K 3C 0.36 3B 3D 0.35 ΒA 0.34 0.33 0.32 0.33 0.34 0.35 0.36 0.38 0.39 0.40 0.42 0.37 0.41

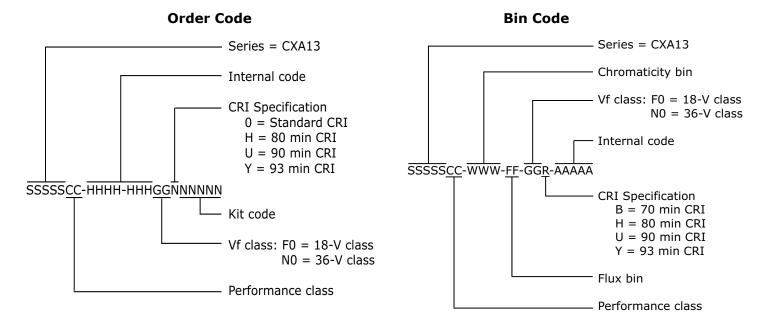
CCx

Copyright © 2013 Cree, Inc. All rights reserved. The information in this document is subject to change without notice. Cree®, the Cree logo, XLamp® and EasyWhite® are registered trademarks of Cree, Inc.



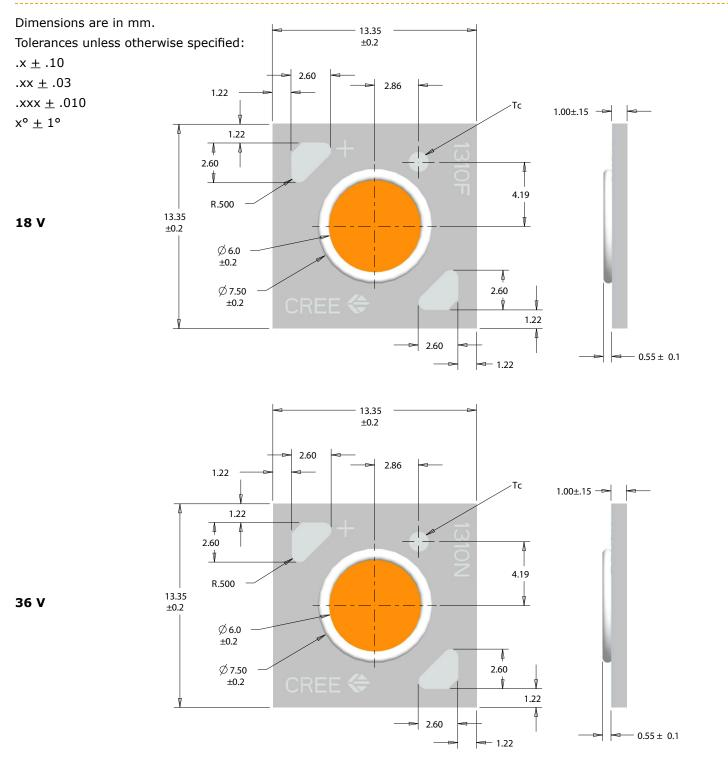
BIN AND ORDER CODE FORMATS

Bin codes and order codes are configured as follows:





MECHANICAL DIMENSIONS





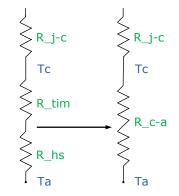
THERMAL DESIGN

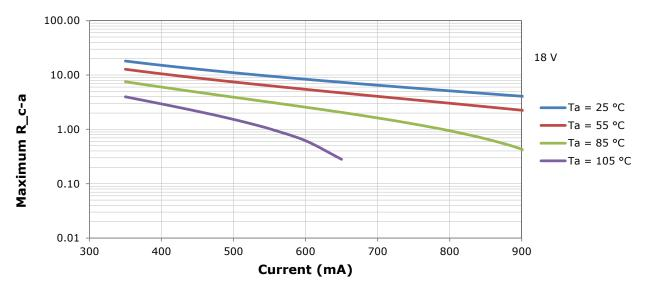
The CXA family of LED arrays can include over a hundred different LED die inside one package, and thus over a hundred different junction temperatures (T_1). Cree has intentionally removed junction-temperature-based operating limits and replaced the commonplace maximum T_1 calculations with maximum ratings based on forward current (I_F) and case temperature (Tc). No additional calculations are required to ensure the CXA LED is being operated within its designed limits. Please refer to page 2 for the Operating Limit specification.

Cree has measured the temperature at the bottom of the package, commonly referred to as the solder point (T_{sp}) , and found this value to be equivalent to the temperature at the Tc location at the top of the package once the LED has reached thermal equilibrium. There is no need to calculate for T_{j} inside the package, as the thermal management design process, specifically from T_{sp} to ambient (T_{a}) , remains identical to any other LED component. For more information on thermal management of Cree XLamp LEDs, please refer to the XLamp Thermal Management application note at www.cree.com/xlamp_app_notes/thermal_management. For CXA soldering recommendations and more information on thermal interface materials (TIM) and connection methods, please refer to the Cree XLamp CXA Family LEDs soldering and handling document at www.cree.com/xlamp_app_notes/CXA_SH.

To keep the CXA1310 LED at or below the maximum rated Tc, the case to ambient temperature thermal resistance (R_c-a) must be at or below the maximum R_c-a value shown on the following graphs, depending on the operating environment. The y-axis in the graph is a base 10 logarithmic scale.

As the figure at right shows, the R_c-a value is the sum of the thermal resistance of the TIM (R_tim) plus the thermal resistance of the heat sink (R_hs).

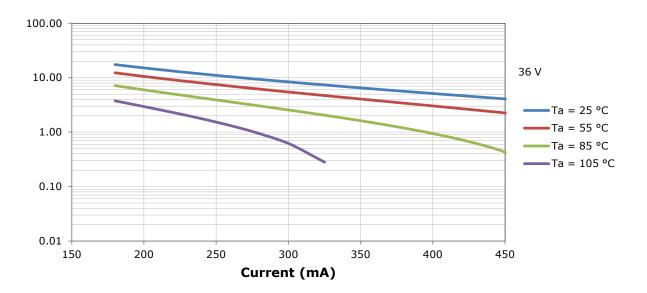




Copyright © 2013 Cree, Inc. All rights reserved. The information in this document is subject to change without notice. Cree[®], the Cree logo, XLamp[®] and EasyWhite[®] are registered trademarks of Cree, Inc.



THERMAL DESIGN - CONTINUED



NOTES

Lumen Maintenance Projections

Cree now uses standardized IES LM-80-08 and TM-21-11 methods for collecting long-term data and extrapolating LED lumen maintenance. For information on the specific LM-80 data sets available for this LED, refer to the public LM-80 results document at www.cree.com/xlamp_app_notes/LM80_results.

Please read the XLamp Long-Term Lumen Maintenance application note at www.cree.com/xlamp_app_notes/lumen_ maintenance for more details on Cree's lumen maintenance testing and forecasting. Please read the XLamp Thermal Management application note at www.cree.com/xlamp_app_notes/thermal_management for details on how thermal design, ambient temperature, and drive current affect the LED junction temperature.

Vision Advisory Claim

Users should be cautioned not to stare at the light of this LED product. The bright light can damage the eye.



PACKAGING

LABEL WITH CREE BIN CODE, QTY, LOT #

Cree CXA1310 LEDs are packaged in trays of 20. Five trays are sealed in an anti-static bag and placed inside a carton, for a total of 100 LEDs per carton. Each carton contains 100 LEDs from the same performance bin.

