

Chipsmall Limited consists of a professional team with an average of over 10 year of expertise in the distribution of electronic components. Based in Hongkong, we have already established firm and mutual-benefit business relationships with customers from, Europe, America and south Asia, supplying obsolete and hard-to-find components to meet their specific needs.

With the principle of "Quality Parts, Customers Priority, Honest Operation, and Considerate Service", our business mainly focus on the distribution of electronic components. Line cards we deal with include Microchip, ALPS, ROHM, Xilinx, Pulse, ON, Everlight and Freescale. Main products comprise IC, Modules, Potentiometer, IC Socket, Relay, Connector. Our parts cover such applications as commercial, industrial, and automotives areas.

We are looking forward to setting up business relationship with you and hope to provide you with the best service and solution. Let us make a better world for our industry!



Contact us

Tel: +86-755-8981 8866 Fax: +86-755-8427 6832

Email & Skype: info@chipsmall.com Web: www.chipsmall.com

Address: A1208, Overseas Decoration Building, #122 Zhenhua RD., Futian, Shenzhen, China









Four Output PCI-X and General Purpose Buffer

Features

- One input to four output buffer/driver
- General-purpose or PCI-X clock buffer
- Buffers all frequencies from DC to 140 MHz
- Output-to-output skew less than 100 ps
- Space-saving 8-pin TSSOP package
- 3.3 V operation
- 60 ps typical output-output skew

Functional Description

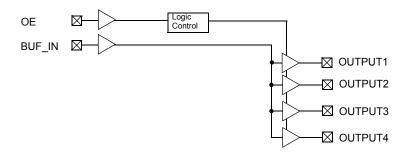
The CY2304NZ is a low-cost buffer designed to distribute high-speed clocks for PCI-X and other applications. The device operates at 3.3 V and outputs can run up to 140 MHz.

For a complete list of related documentation, click here.

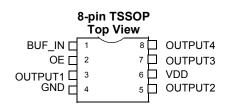
Function Table

Inp	Outputs	
BUF_IN	OE	Output [1:4]
L	L	L
Н	L	L
L	Н	L
Н	Н	Н

Block Diagram



Pin Configuration



Pin Description

For CY2304NZ

Signal	Pin	Description	
V_{DD}	6	3.3 V voltage supply	
GND	4	ound	
BUF_IN	1	Input clock	
OUTPUT [1:4]	3, 5, 7, 8	Outputs	
OE	2	Input pin for output enable, active HIGH.	



Maximum Ratings

Supply Voltage to Ground Potential –0.5 V to V_DD + 0.5 V DC Input Voltage-0.5 V to V_{DD} + 0.5 V

Storage Temperature	–65 °C to +150 °C
Max. Soldering Temperature (10 sec.)	260 °C
Junction Temperature	150 °C

Operating Conditions

Parameter	Description	Min	Max	Unit
V_{DD}	Supply Voltage	3.0	3.6	V
T _A	Operating Temperature (Ambient Temperature)	-40	85	°C
C _L	Load Capacitance	_	25	pF
C _{IN}	Input Capacitance	_	7	pF
BUF_IN, OUTPUT [1:4]	Operating Frequency	DC	140	MHz
t _{PU} ^[1]	Power-up time for all VDD's to reach minimum specified voltage (power ramps must be monotonic)	0.05	50	ms

Electrical Characteristics

Parameter	Description	Test Conditions	Min	Max	Unit
V _{IL}	Input LOW Voltage [2]		_	0.8	V
V _{IH}	Input HIGH Voltage [2]		2.0	-	V
I _{IL}	Input LOW Current	V _{IN} = 0 V	-5	5	μА
I _{IH}	Input HIGH Current	$V_{IN} = V_{DD}$	-5	5	μА
V _{OL}	Output LOW Voltage [3]	I _{OL} = 24 mA	_	0.8	V
		I _{OL} = 12 mA	_	0.55	V
V _{OH}	Output HIGH Voltage [3]	I _{OH} = –24 mA	2.0	-	V
		I _{OH} = -12 mA	2.4	_	V
I _{DD}	Supply Current	Unloaded outputs at 66.66 MHz	_	25	mA

Thermal Resistance

Parameter [4]	Description	Test Conditions	8-pin TSSOP	Unit
U/A	10	Test conditions follow standard test methods and procedures for measuring thermal impedance, in		°C/W
θ_{JC}	Thermal resistance (junction to case)	accordance with EIA/JESD51.	33	°C/W

- This operating condition guarantees skew and propagation delay.
 BUF_IN input has a threshold voltage of V_{DD}/2.
 Parameter is guaranteed by design and characterization. It is not 100% tested in production.
- 4. These parameters are guaranteed by design and are not tested.



Switching Characteristics

For Commercial and Industrial Temperature Devices which are characterized over the frequency range of 1 MHz to 140 MHz.

Parameter [5]	Name	Description	Min	Тур	Max	Unit
	Duty Cycle [6] = t ₂ ÷ t ₁	Measured at 1.5 V	40.0	50.0	60.0	%
t ₃	Rise Time [6]	Measured between 0.8 V and 2.0 V	_	_	1.50	ns
t ₄	Fall Time [6]	Measured between 0.8 V and 2.0 V	_	_	1.50	ns
t ₅	Output to Output Skew [6]	All outputs equally loaded	_	60	100	ps
t ₆	Propagation Delay, BUF_IN Rising Edge to OUTPUT Rising Edge ^[6]	Measured at V _{DD} /2	2.5	3.5	5	ns

Switching Waveforms

Figure 1. Duty Cycle Timing

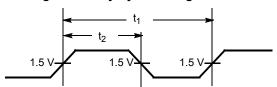


Figure 2. All Outputs Rise/Fall Time

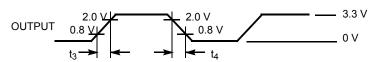


Figure 3. Output-Output Skew

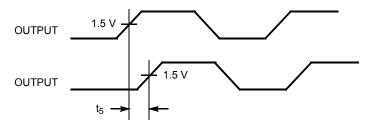
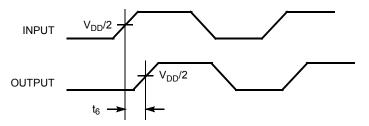


Figure 4. Input-Output Propagation Delay



Notes

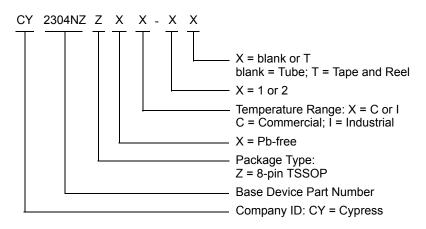
- 5. All parameters specified with loaded outputs.6. Parameter is guaranteed by design and characterization. It is not 100% tested in production.



Ordering Information

Ordering Code	Package Type	Operating Range
Standard	•	
CY2304NZZI-1	8-pin TSSOP	Industrial, –40 °C to 85 °C
CY2304NZZI-1T	8-pin TSSOP – Tape and Reel	Industrial, –40 °C to 85 °C
Pb-free		•
CY2304NZZXC-1	8-pin TSSOP	Commercial, 0 °C to 70 °C
CY2304NZZXC-1T	8-pin TSSOP – Tape and Reel	Commercial, 0 °C to 70 °C
CY2304NZZXI-1	8-pin TSSOP	Industrial, –40 °C to 85 °C
CY2304NZZXI-1T 8-pin TSSOP – Tape and Reel Industrial, –40 °C to 8		Industrial, –40 °C to 85 °C

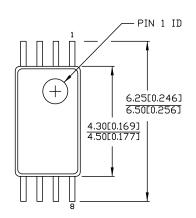
Ordering Code Definitions





Package Diagram

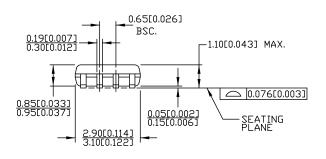
Figure 5. 8-pin TSSOP (4.40 mm Body) Z08.173/ZZ08.173 Package Outline, 51-85093

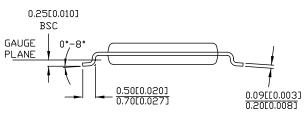


DIMENSIONS IN MM[INCHES] $\underline{\text{MIN.}}_{\text{MAX.}}$

REFERENCE JEDEC MD-153

PART #		
Z08.173 STANDARD PKG.		
ZZ08.173	LEAD FREE PKG.	





51-85093 *E

Document Number: 38-07099 Rev. *K



Acronyms

Acronym	Description	
PCI	Peripheral Component Interconnect	
TSSOP Thin-Shrink Small Outline Package		

Document Conventions

Units of Measure

Symbol	Unit of Measure	
°C	degree Celsius	
Hz	hertz	
MHz	megahertz	
μΑ	microampere	
mA	milliampere	
ms	millisecond	
mV	millivolt	
ns	nanosecond	
Ω	ohm	
%	percent	
pF	picofarad	
ps	picosecond	
V	volt	
W	watt	



Document History Page

	cument Title: CY2304NZ, Four Output PCI-X and General Purpose Buffer cument Number: 38-07099			
Rev.	ECN No.	Issue Date	Orig. of Change	Description of Change
**	111420	02/12/02	IKA	New data sheet.
*A	118610	09/25/02	HWT	Updated Ordering Information: Added Industrial Temperature Range in the Ordering Information.
*B	121820	12/14/02	RBI	Updated Operating Conditions: Added t _{PU} parameter and its details.
*C	291098	See ECN	RGL	Updated Switching Characteristics: Specified typical value for "Output to Output Skew" parameter. Updated Ordering Information: Added Lead-free Devices.
*D	2904623	04/05/10	CXQ	Updated Ordering Information (Removed inactive parts). Updated Package Diagram.
*E	3163624	02/05/2011	CXQ	Updated Maximum Ratings (Removed reference to "Except REF" and "REF" for DC Input Voltage spec). Added Ordering Code Definitions. Updated Package Diagram. Added Acronyms and Units of Measure. Updated to new template.
*F	3931498	04/08/2013	PURU	Updated Maximum Ratings: Removed "Static Discharge Voltage" and its related information. Updated Package Diagram: spec 51-85093 – Changed revision from *C to *D.
*G	4103402	08/23/2013	MNSB	Updated Operating Conditions: Added Note 1 and referred the same note in t _{PU} parameter. Updated to new template.
*H	4312848	03/18/2014	CINM	No technical updates. Completing Sunset Review.
*	4578443	11/25/2014	AJU	Updated Functional Description: Added "For a complete list of related documentation, click here." at the end. Updated Package Diagram: spec 51-85093 – Changed revision from *D to *E.
*J	4756553	05/06/2015	TAVA	Updated Switching Characteristics: Replaced "For Commercial and Industrial Temperature Devices" with "For Commercial and Industrial Temperature Devices which are characterized over the frequency range of 1 MHz to 140 MHz." for characterization.
*K	5258800	05/04/2016	PSR	Added Thermal Resistance. Updated to new template.



Sales, Solutions, and Legal Information

Worldwide Sales and Design Support

Cypress maintains a worldwide network of offices, solution centers, manufacturer's representatives, and distributors. To find the office closest to you, visit us at Cypress Locations.

Products

Wireless/RF

ARM® Cortex® Microcontrollers cypress.com/arm Automotive cypress.com/automotive Clocks & Buffers cypress.com/clocks Interface cypress.com/interface Lighting & Power Control cypress.com/powerpsoc Memory cypress.com/memory **PSoC** cypress.com/psoc Touch Sensing cypress.com/touch **USB Controllers** cypress.com/usb

cypress.com/wireless

PSoC[®]Solutions

PSoC 1 | PSoC 3 | PSoC 4 | PSoC 5LP

Cypress Developer Community

Forums | Projects | Video | Blogs | Training | Components

Technical Support

cypress.com/support

© Cypress Semiconductor Corporation, 2002-2016. This document is the property of Cypress Semiconductor Corporation and its subsidiaries, including Spansion LLC ("Cypress"). This document, including any software or firmware included or referenced in this document ("Software"), is owned by Cypress under the intellectual property laws and treaties of the United States and other countries worldwide. Cypress reserves all rights under such laws and treaties and does not, except as specifically stated in this paragraph, grant any license under its patents, copyrights, or other intellectual property rights. If the Software is not accompanied by a license agreement and you do not otherwise have a written agreement with Cypress governing the use of the Software, then Cypress hereby grants you a personal, non-exclusive, nontransferable license (without the right to sublicense) (1) under its copyright rights in the Software (a) for Software provided in source code form, to modify and reproduce the Software solely for use with Cypress hardware products, only internally within your organization, and (b) to distribute the Software in binary code form externally to end users (either directly or indirectly through resellers and distributors), solely for use on Cypress hardware product units, and (2) under those claims of Cypress's patents that are infringed by the Software (as provided by Cypress, unmodified) to make, use, distribute, and import the Software solely for use with Cypress hardware products. Any other use, reproduction, modification, translation, or compilation of the Software is prohibited.

TO THE EXTENT PERMITTED BY APPLICABLE LAW, CYPRESS MAKES NO WARRANTY OF ANY KIND, EXPRESS OR IMPLIED, WITH REGARD TO THIS DOCUMENT OR ANY SOFTWARE OR ACCOMPANYING HARDWARE, INCLUDING, BUT NOT LIMITED TO, THE IMPLIED WARRANTIES OF MERCHANTABILITY AND FITNESS FOR A PARTICULAR PURPOSE. To the extent permitted by applicable law, Cypress reserves the right to make changes to this document without further notice. Cypress does not assume any liability arising out of the application or use of any product or circuit described in this document. Any information provided in this document, including any sample design information or programming code, is provided only for reference purposes. It is the responsibility of the user of this document to properly design, program, and test the functionality and safety of any application made of this information and any resulting product. Cypress products are not designed, intended, or authorized for use as critical components in systems designed or intended for the operation of weapons, weapons systems, nuclear installations, life-support devices or systems, other medical devices or systems (including resuscitation equipment and surgical implants), pollution control or hazardous substances management, or other uses where the failure of the device or system could cause personal injury, death, or property damage ("Unintended Uses"). A critical component is any component of a device or system whose failure to perform can be reasonably expected to cause the failure of the device or system, or to affect its safety or effectiveness. Cypress is not liable, in whole or in part, and you shall and hereby do release Cypress from any claim, damage, or other liability arising from or related to all Unintended Uses of Cypress products. You shall indemnify and hold Cypress harmless from and against all claims, costs, damages, and other liabilities, including claims for personal injury or death, arising from or related to any Unintended Uses of Cypress products.

Cypress, the Cypress logo, Spansion, the Spansion logo, and combinations thereof, PSoC, CapSense, EZ-USB, F-RAM, and Traveo are trademarks or registered trademarks of Cypress in the United States and other countries. For a more complete list of Cypress trademarks, visit cypress.com. Other names and brands may be claimed as property of their respective owners.

Document Number: 38-07099 Rev. *K Revised May 4, 2016 Page 8 of 8