

Chipsmall Limited consists of a professional team with an average of over 10 year of expertise in the distribution of electronic components. Based in Hongkong, we have already established firm and mutual-benefit business relationships with customers from, Europe, America and south Asia, supplying obsolete and hard-to-find components to meet their specific needs.

With the principle of "Quality Parts, Customers Priority, Honest Operation, and Considerate Service", our business mainly focus on the distribution of electronic components. Line cards we deal with include Microchip, ALPS, ROHM, Xilinx, Pulse, ON, Everlight and Freescale. Main products comprise IC, Modules, Potentiometer, IC Socket, Relay, Connector. Our parts cover such applications as commercial, industrial, and automotives areas.

We are looking forward to setting up business relationship with you and hope to provide you with the best service and solution. Let us make a better world for our industry!



Contact us

Tel: +86-755-8981 8866 Fax: +86-755-8427 6832

Email & Skype: info@chipsmall.com Web: www.chipsmall.com

Address: A1208, Overseas Decoration Building, #122 Zhenhua RD., Futian, Shenzhen, China







SPECIFICATIONS AND ORDERING INFORMATION

1.437" DIAMETER 1.5 AMPS @ 28 VDC

The D4 Series switch is the most economical and versatile switch in our open frame rotary line. This series offers the quality feel of a ball and spring index mechanism and is available with up to 12 positions and 30° or 60° indexing.



SPECIFICATIONS

ELECTRICAL

Current and Voltage Rating: Make and break resistive load

1.5 amps @ 28 VDC; 0.5 amp @ 115 VAC. Current Carrying Capacity: 9 amps.

Dielectric Strength: 1,500 VAC between current carrying parts and

around.

Contact Resistance: Average initial 3.5 milliohms.

Insulation Resistance: Glass epoxy in excess of 750,000 megohms.

Ceramic in excess of 1,000,000 megohms. Diallyl in excess of 900,000 megohms.

CHODTING

Hardware: Mounting nut and lockwasher are shipped assembled.

MECHANICAL

Materials and Finishes: All parts utilize non-corrosive materials

as standard.

Clips and Rotors: Brass with silver plate as standard. Insulation: Glass epoxy, ceramic, or diallyl phthalate.

Index: Single-ball, hill and valley. Index Life: 25,000 cycles minimum.

Index Torque: Switches have lowest practical torque consistent

with crisp detenting and smooth, reliable operation. Index Angles: Positive 30° standard, 60° available. Index Stops: Adjustable standard, fixed or continuous.

Stop Strength: 10 in. lbs. minimum.

STANDARD PART NUMBER

DOLES/

GLASS EPOXY INSULATION ACTIVE

SWITCHES - SOLDER LUG TERMINALS - 30° INDEX - ADJUSTABLE STOPS

	ACTIVE	POLES/	NO. OF	SHURTING	NON-	FIG.
POLES	POSITIONS	SECTION	SECTIONS		SHORTING	*
01	02-11	1	1	D4G0111S	D4G0111N	DA
02	02-11	1	2	D4G0211S	D4G0211N	DA
02	02-05	2	1	D4G0205S	D4G0205N	DG
03	02-11	1	3	D4G0311S	D4G0311N	DA
03	02-03	3	1	D4G0303S	D4G0303N	DM
04	02-11	1	4	D4G0411S	D4G0411N	DA
04	02-05	2	2	D4G0405S	D4G0405N	DG
05	02-11	1	5	D4G0511S	D4G0511N	DA
06	02-11	1	6	D4G0611S	D4G0611N	DA
06	02-05	2	3	D4G0605S	D4G0605N	DG
06	02-03	3	2	D4G0603S	D4G0603N	DM

NO OF

CERAMIC INSULATION

SWITCHES - SOLDER LUG TERMINALS - 30° INDEX - ADJUSTABLE STOPS

.		ACTIVE	POLES/	NO. OF	SHORTING	NON-	FIG.
╝	POLES	POSITIONS	SECTION	SECTIONS		SHORTING	*
_	01	02-12	1	1	D4C0112S	D4C0112N	DD
	02	02-12	1	2	D4C0212S	D4C0212N	DD
	02	02-06	2	1	D4C0206S	D4C0206N	DL
	03	02-12	1	3	D4C0312S	D4C0312N	DD
	03	02-05	3	1	D4C0305S	D4C0305N	DO
	04	02-12	1	4	D4C0412S	D4C0412N	DD
	04	02-06	2	2	D4C0406S	D4C0406N	DL
	05	02-12	1	5	D4C0512S	D4C0512N	DD
	05	02-03	5	1	D4C0503S	D4C0503N	DR
i	06	02-12	1	6	D4C0612S	D4C0612N	DD
	06	02-06	2	3	D4C0606S	D4C0606N	DL
	06	02-05	3	2	D4C0605S	D4C0605N	DO

* FIGURES ARE SHOWN ON PAGES 55 AND 56.

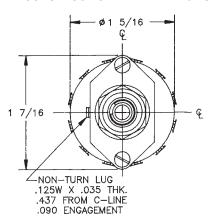
D4G0903N

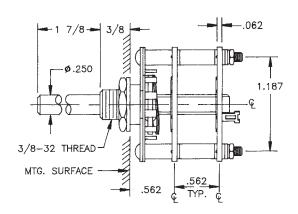
DIMENSIONS

02-03

STANDARD CONSTRUCTION

D4G - STANDARD GLASS EPOXY CONSTRUCTION







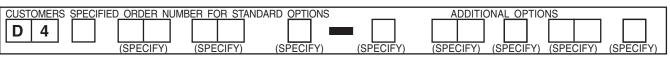
2010 Yonkers Road Raleigh, NC 27604

Telephone: (888) ROTARYS or (919) 833-0707 Fax: (800) 909-9171 or (919) 833-8016

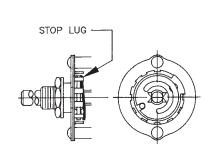
How to Order Additional Options:

2 DIGIT	INSULATION	TOTAL	ACTIVE POSITIONS	CONTACT
SERIES	TYPE	POLES		TYPE
D4	G - GLASS C - CERAMIC D - DIALLYL	01 - MIN.	12 - MAX @ 30° 06 - MAX @ 60°	N - NON SHORTING S - SHORTING

TERMINAL	INDEX	STOP	SHAFT/	SHAFT
TYPE	ANGLE	TYPE	BUSHING	FLAT
L - SOLDER LUG R - REAR P.C.	30° 60°	A - ADJ. F - FIXED C - CONT.	SEE CHART "A"	

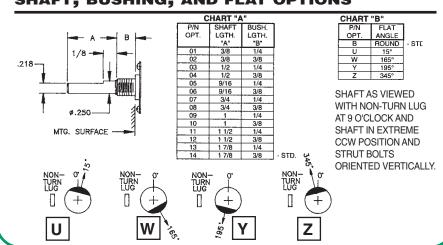


ADJUSTABLE STOP MECHANISM

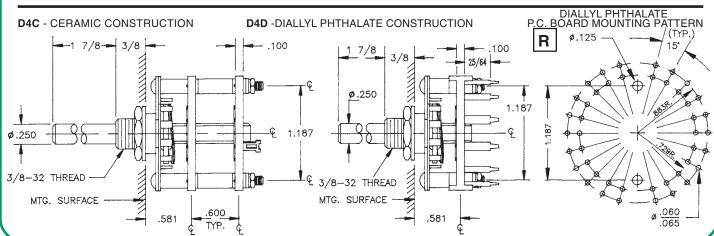


REMOVE STOP LUGS TO ACHIEVE MORE POSITIONS.

SHAFT, BUSHING, AND FLAT OPTIONS



INSULATION AND PRINTED CIRCUIT BOARD TERMINAL OPTIONS



CUSTOM SWITCHES ARE AVAILABLE. CONTACT THE FACTORY WITH YOUR COMPLETE SPECIFICATIONS.



2010 Yonkers Road Raleigh, NC 27604