

Chipsmall Limited consists of a professional team with an average of over 10 year of expertise in the distribution of electronic components. Based in Hongkong, we have already established firm and mutual-benefit business relationships with customers from, Europe, America and south Asia, supplying obsolete and hard-to-find components to meet their specific needs.

With the principle of "Quality Parts, Customers Priority, Honest Operation, and Considerate Service", our business mainly focus on the distribution of electronic components. Line cards we deal with include Microchip, ALPS, ROHM, Xilinx, Pulse, ON, Everlight and Freescale. Main products comprise IC, Modules, Potentiometer, IC Socket, Relay, Connector. Our parts cover such applications as commercial, industrial, and automotives areas.

We are looking forward to setting up business relationship with you and hope to provide you with the best service and solution. Let us make a better world for our industry!



Contact us

Tel: +86-755-8981 8866 Fax: +86-755-8427 6832

Email & Skype: info@chipsmall.com Web: www.chipsmall.com

Address: A1208, Overseas Decoration Building, #122 Zhenhua RD., Futian, Shenzhen, China










CABLETEK™ HORIZONTAL CABLE MANAGER



INDUSTRY STANDARDS

EIA 310-D

APPLICATION

This cable manager features heavy-duty endposts, arrowhead fingers and tool-less mounting to easily route Cat 5e, 6 and 6A cable horizontally in standard 19-in. cabinets or on 2- or 4-post open frame racks.

FEATURES

- Snap-in mounting provision holds cable manager in place while mounting screws are installed
- Robust arrowhead fingers are shaped to funnel cables into base and are made of black composite material
- Robust rounded end posts support cable as it enters and leaves cable manager and maintains proper cable bend radius Deep cable compartments allow maximum cable density
- Rounded edges throughout protect cable jackets from damage
- Pass-through holes on double-sided models protect cable while facilitating routing between front and back sides

- Single- and double-sided units provide high cable capacity,
- including 5e, 6 and 6A cables 1 RU and 2 RU heights allow greater flexibility in optimizing rack capacity
- Removable hinged cover opens top or bottom, snaps closed for assured cable protection and professional appearance
- Double-sided model has covers on both front and back
- Covers stay open during installation and maintenance procedures
- Horizontal and vertical cable managers designed as a system for streamlined appearance and improved functionality
 Combination head 10-32 and 12-24 screws included for mounting

SPECIFICATIONS

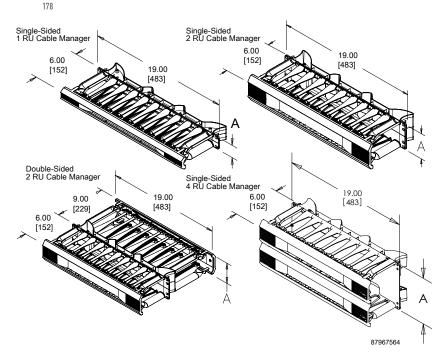
• Made of UL listed black composite material

Low gloss, matches look of RAL 9005 textured paint



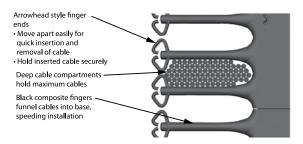
Standard Product CABLETEK™ Horizontal Cable Managers; 60% Cable Manager Fill Rate

Catalog Number	Description	Rack Units	A in./mm	Front Cross-Section Area (in.²)	Front Cable Fill Rate 60% 5e Cable (0.22-in. dia.)	Front Cable Fill Rate 60% 6 Cable (0.25-in. dia.)	Front Cable Fill Rate 60% 6A Cable (0.30-in. dia.)	Back Cross-Section Area (in.²)	Back Cable Fill Rate 60% 5e Cable (0.22-in. dia.)	Back Cable Fill Rate 60% 6 Cable (0.25-in. dia.)	Back Cable Fill Rate 60% 6A Cable (0.30-in. dia.)
DCHS1	Single-Sided	1	1.75 44	4.2	66	57	35	-	-	-	_
DCHS2	Single-Sided	2	3.50 89	13.2	208	161	112	_	-	-	_
DCHD2	Double-Sided	2	3.50 89	13.2	208	161	112	14.1	223	172	119
DCHS4	Single-Sided	4	7.0	26.9	416	322	224	-	-	-	_



Arrowhead Cable Capacity; 60% Fill Rate

	Cross-Section	5e Cable	6 Cable	6A Cable	
Location	Area (in.²)	(0.22-in. dia.)	(0.25-in. dia.)	(0.30-in. dia.)	
Front	5.52	90	67	46	
Rack	9 27	1,45	113	78	





CABLETEK™ VERTICAL CABLE MANAGER





Spring loaded central latch operates easily and fastens securely. Pass-through holes facilitate efficient cable routing.



Tie-down loops accept Velcro® Cable Wraps

Vertical and horizontall cable manager system installed on a 2-post rack. Vertical and horizontal cable managers work together to make an orderly installation.



INDUSTRY STANDARDS

EIA 310-D

APPLICATION

Available in single- and double-sided models, this vertical cable manager mounts on the sides of or between 2- and 4-post open frame racks. The front side of the manager provides support, management and high capacity for patch cords, while the back supports Cat 5e, 6, 6A and fiber optic cables.

FEATURES

- Easily removable one-piece front cover with access from right or left as needed opens 180° to allow full access to cables
- Self-aligning bolt locations minimize lifting and speed installation
- Self-captivating fasteners; bolt doesn't turn while tightening nut
- Generous finger depth allows for maximum cable density and allows smooth transitions from vertical to horizontal positions
- Unobstructed cable access to rack equipment—no keep-out
- Rounded edges on composite material and grommets protect cable jackets from damage
- Robust arrowhead fingers are shaped to funnel cables into base and are made of black composite material
- Cable tiedown points provided on back
- Pass-through holes protect cable while facilitating routing between front and back
- Single central door latch allows quick and easy access to cables
- Double-sided cable manager with front and rear supporting fingers includes snap-on cover
- Double-sided cable manager with posts and gates support and contain cables. Three sets of posts and gates are included; additional sets are available as accessories
- Posts snap into prepunched holes in the back of the cable manager

- Gates snap onto posts, open from left or right as needed and swing 280° for cable access. Posts can be used alone as slack spools to control long patch cords.
- Horizontal and vertical cable managers designed as a system for streamlined appearance and improved functionality

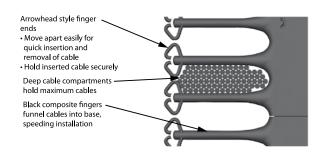
SPECIFICATIONS

- · Front door and cable channel made of multi-formed lightweight aluminum
- Hinge points and supporting fingers made of high-strength composite material

FINISH

Aluminum components are coated with RAL 9005 black low-gloss lightly-textured polyester powder paint.

Composite parts have a low-gloss finish that matches look of RAL 9005 textured paint.



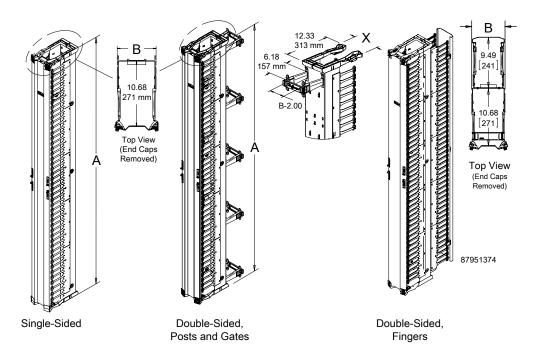
BULLETIN: DOFRY



Standard Product Vertical Cable Manager

		Fits Rack							
Catalog Number	Description	Height (ft.)	Rack Units	A (in.)	A (mm)	B (in.)	B (mm)	X (in.)	X (mm)
DV6S7	Single-Sided	7	45 U	84.00	2134	6.25	159	7.12	183
DV10S7	Single-Sided	7	45 U	84.00	2134	10.25	260	11.21	285
DV12S7	Single-Sided	7	45 U	84.00	2134	12.25	311	13.21	336
DV6D7	Double-Sided, Posts and Gates	7	45 U	84.00	2134	6.25	159	7.12	183
DV10D7	Double-Sided, Posts and Gates	7	45 U	84.00	2134	10.25	260	11.21	285
DV12D7	Double-Sided, Posts and Gates	7	45 U	84.00	2134	12.25	311	13.21	336
DV6DF7	Double-Sided, Fingers	7	45 U	84.00	2134	6.25	159	7.12	183
DV10DF7	Double-Sided, Fingers	7	45 U	84.00	2134	10.25	260	11.21	285
DV12DF7	Double-Sided, Fingers	7	45 U	84.00	2134	12.25	311	13.21	336
DV6S8	Single-Sided	8	51 U	96.00	2438	6.25	159	7.12	183
DV10S8	Single-Sided	8	51 U	96.00	2438	10.25	260	11.21	285
DV12S8	Single-Sided	8	51 U	96.00	2438	12.25	311	13.21	336
DV6D8	Double-Sided, Posts and Gates	8	51 U	96.00	2438	6.25	159	7.12	183
DV10D8	Double-Sided, Posts and Gates	8	51 U	96.00	2438	10.25	260	11.21	285
DV12D8	Double-Sided, Posts and Gates	8	51 U	96.00	2438	12.25	311	13.21	336
DV12DF8	Double-Sided, Fingers	8	51 U	96.00	2438	12.25	311	13.21	336
DV6DF8	Double-Sided, Fingers	8	51 U	96.00	2438	6.25	159	7.12	183
DV10DF8	Double-Sided, Fingers	8	51 U	96.00	2438	10.25	260	11.21	285
DV6S9	Single-Sided	9	58 U	108.00	2743	6.25	159	7.12	183
DV10S9	Single-Sided	9	58 U	108.00	2743	10.25	260	11.21	285
DV12S9	Single-Sided	9	58 U	108.00	2743	12.25	311	13.21	336
DV6D9	Double-Sided, Posts and Gates	9	58 U	108.00	2743	6.25	159	7.12	183
DV10D9	Double-Sided, Posts and Gates	9	58 U	108.00	2743	10.25	260	11.21	285
DV12D9	Double-Sided, Posts and Gates	9	58 U	108.00	2743	12.25	311	13.21	336

B dimension represents the mounting space between ganged open-frame racks.



Cable Manager Cable Capacity; 60% Fill Rate

Cable Manager Width (inch)	Front Cross-Section Area (in.²)	Front Cable Fill Rate 60% 5e Cable (0.22-in. dia.)	Front Cable Fill Rate 60% 6 Cable (0.25-in. dia.)	Front Cable Fill Rate 60% 6A Cable (0.30-in. dia.)	Back Cross-Section Area (in.²)	Back Cable Fill Rate 60% 5e Cable (0.22-in. dia.)	Back Cable Fill Rate 60% 6 Cable (0.25-in. dia.)	Back Cable Fill Rate 60% 6A Cable (0.30-in. dia.)
6.00	58.1	917	710	493	27.9	441	341	236
10.00	100.8	1592	1232	855	51.7	816	631	439
12.00	122.1	1928	1492	1036	64.0	1011	782	543

Arrowhead Cable Capacity, 60% Fill Rate

Cross-Section	5e Cable	6 Cable	6A Cable
Area (in.²)	(0.22-in. dia.)	(0.25-in. dia.)	(0.30-in. dia.)
5.44	85	66	46



CABLETEK™ POST AND GATE KITS



Post and Gate Kits snap together quickly without tools. Each set consists of two posts and one gate. Posts snap into prepunched holes on the backs of CABLETEK $^{\rm TM}$ Vertical Cable Managers (single-sided and double-sided with posts and gates) and are easily repositionable without tools. Gates swivel open 280 degrees left or right to allow convenient cable access. When closed, posts and gates contain, support and secure large volumes of cables and cable bundles. Molded from black composite material with large radius, these posts and gates smoothly transition cables from vertical to horizontal positions. Order additional Post and Gate Kits to add to single- and double-sided cable managers.

Single posts can be used alone as slack spools on the front side of the cable manager.

BULLETIN: DOFRY

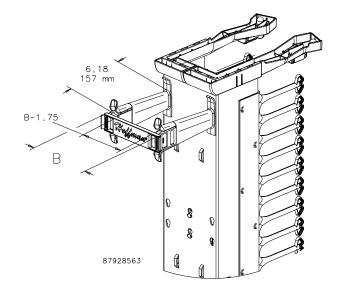
WATERFALL TOP

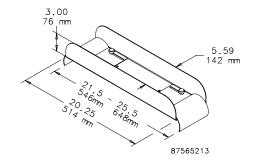
For routing cable across the top of an open-frame rack. Provides horizontal-to-vertical transition bend radius for compliant installation of Category 5, 6, 6A and fiber optic cable. Makes a complete cable management system when used with vertical and horizontal cable managers. Mounts on 2- and 4-post open-frame racks. Material is steel with RAL 9005 black polyester powder paint finish

BULLETIN: DOFRY

Catalog Number	Description	Fits Open Frame Rack
EWFT	Waterfall Top	19 in.

Catalog Number	Description	B (in.)	B (mm)	Pkg. Qty.	
DGP3	Posts and Gates	3.00	76	10 sets	
DGP6	Posts and Gates	6.00	152	10 sets	
DGP10	Posts and Gates	10.00	254	10 sets	
DGP12	Posts and Gates	12 00	305	10 sets	



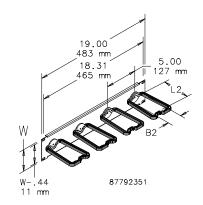


D-RING ASSEMBLY



Mounts horizontally on 19-in. racks. Allows grouping vertical cable runs. D-Rings rotate on bracket for easy cable positioning; snap open for easy access for cable updates, yet latch securely. Back plate made of steel with RAL 9005 black polyester powder paint finish; D-Rings are black plastic. Mounting hardware included.

		B2	L2	W	
Catalog Number	Description	in./mm	in./mm	in./mm	Rack Units
ECM19DR1U	19-in. D-Ring Assembly	1.22	2.88	1.75	1
		31	73	44	
ECM19DR2U	19-in. D-Ring Assembly	2.22	4.42	3.50	2
		56	112	89	





TIE-DOWN PANEL

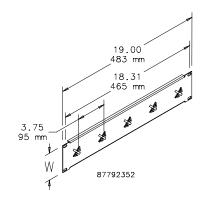


Tie-Down Panels mount horizontally on 19-in. racks. Steel panels with RAL 9005 black polyester powder paint finish have slots for VELCRO® cable wraps. Each panel includes 10 black 8-in. (203-mm) VELCRO cable wraps. Mounting hardware included.

VELCRO is a trademark of Velcro Industries B.V

BULLETIN: DACCY

		W	
Catalog Number	Description	in./mm	Rack Units
ECM19TP1U	19-in. Tie-Down Panel	1.75 44	1
ECM19TP2U	19-in. Tie-Down Panel	3.50	2



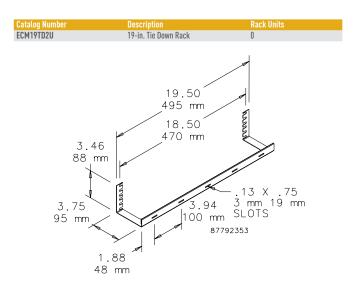
TIE-DOWN RACK



This zero-rack-unit Tie-Down Rack mounts horizontally on 19-in. racks. It takes up minimum space yet effectively controls and separates cable runs. Made of steel with RAL 9005 black polyester powder paint finish. Includes slots for cable wraps. Each rack includes 10 black 8-in. (203-mm) VELCR0 $^{\odot}$ cable wraps. Mounting hardware included.

VELCRO is a trademark of VELCRO Industries B.V.

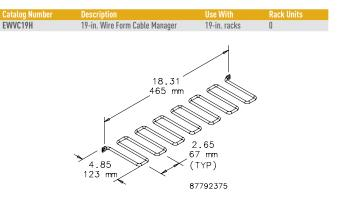
BULLETIN: DACCY



WIRE FORM CABLE MANAGER



This cable manager takes up minimum space, but provides excellent cable sorting capability. Designed to mount on top of patch panels, this zero-rack-unit cable manager provides support and control of cables. Made of plated steel. Mounting hardware included





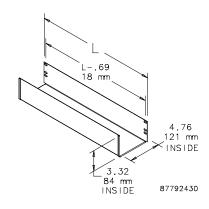
CABLE TROUGH



Mounts horizontally on 19-in. or 23-in. rack angles to support cables and power cords. Made of steel with RAL 9005 black polyester powder paint finish.

BULLETIN: DOFRY

		L	
Catalog Number	Description	in./mm	Rack Units
ECT19	19-in. Cable Trough	19.00 483	2
ECT23	23-in. Cable Trough	23.00	2



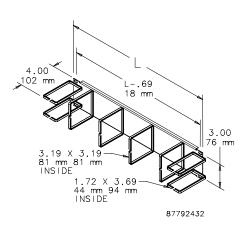
CABLE MANAGER



Mounts horizontally. For routing and bundling cable on 19-in. or 23-in. racks. Material is steel with RAL 9005 black polyester powder paint finish. Horizontal-Vertical Cable Manager shown.

BULLETIN: DACCY, DOFRY

Catalog Number	Description	L in./mm	Rack Units
ECK19H	19-in. Horizontal Cable Manager	19.00 483	2
ECK19HV	19-in. Horizontal-Vertical Cable Manager	19.00 483	2
ECK23HV	23-in. Horizontal-Vertical Cable Manager	23.00 584	2

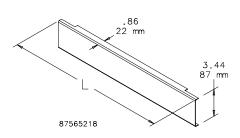


HORIZONTAL CABLE MANAGEMENT COVER

Provides a finished appearance to a 19-in. or 23-in. open-frame rack cable management system. Models snap onto ECK19H, ECK19HV and ECK23HV Cable Managers. Material is steel with RAL 9005 black polyester powder paint finish.

BULLETIN: DACCY

Catalog Number	Description	Fits Horizontal Cable Manager	L in./mm
ECKCVR19	19-in. Cable Manager Cover	ECK19H, ECK19HV	19.00 483
ECKCVR23	23-in. Cable Manager Cover	ECK23HV	23.00 594





HORIZONTAL CABLE MANAGER BAR



Supports cables between vertical and horizontal cable managers. Designed for use with VELCRO® cable ties. Angled tie-off surfaces allow cable to follow natural flow and maintain proper bend radius. Can be installed behind patch panels to support large permanent link cable bundles. Can also be installed on top of patch panels as a zero-RU manager to separate and control patch cables. Made of steel with a black finish. Secures standard cables, including CAT 5e, 6 and 6A cables. Meets EIA 310-D standard. Includes mounting fasteners.

VELCRO is a trademark of VELCRO Industries B.V.

Catalog Number	Description	Rack Units
DCHB1	Horizontal Cable Manager Bar	1

