

Chipsmall Limited consists of a professional team with an average of over 10 year of expertise in the distribution of electronic components. Based in Hongkong, we have already established firm and mutual-benefit business relationships with customers from, Europe, America and south Asia, supplying obsolete and hard-to-find components to meet their specific needs.

With the principle of "Quality Parts, Customers Priority, Honest Operation, and Considerate Service", our business mainly focus on the distribution of electronic components. Line cards we deal with include Microchip, ALPS, ROHM, Xilinx, Pulse, ON, Everlight and Freescale. Main products comprise IC, Modules, Potentiometer, IC Socket, Relay, Connector. Our parts cover such applications as commercial, industrial, and automotives areas.

We are looking forward to setting up business relationship with you and hope to provide you with the best service and solution. Let us make a better world for our industry!



## Contact us

Tel: +86-755-8981 8866 Fax: +86-755-8427 6832

Email & Skype: info@chipsmall.com Web: www.chipsmall.com

Address: A1208, Overseas Decoration Building, #122 Zhenhua RD., Futian, Shenzhen, China








# 2mm Double-Row Connector (Product Compliant to UL/CSA Standard)

#### **DF11 Series**



#### **■**Features

#### 1. Space-saving on Board Realized

Double rows of 2mm pitch contact has been condensed within the 5mm width.

The multiple number of signals can be secured in the same space as the conventional 2mm single-row contact.

#### 2. Broad Variation

The insulation displacement and crimping methods are prepared for connection. Thus, board to cable, in-line, board to board connectors are provided in order to widen a board design variation.

In addition, "Gold" or "Tin" can be selected for the plating according application, while the SMT products line up.

#### 3. Applicable Wire Covers Wide Range

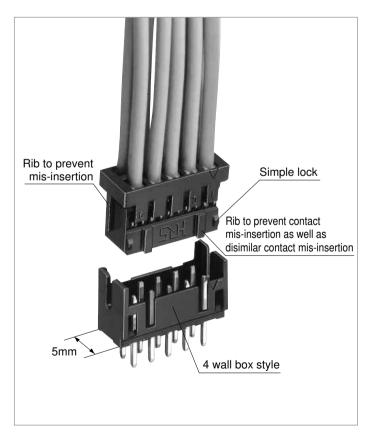
According to the double rows of 2mm pitch compact design, the applicable wire can cover AWG22 to 30.

#### 4. The ID Type Connector Achieves Connection Work.

Using the full automatic insulation displacement machine, the complicated multi-harness can be easily connected. reducing the man-hour and eliminating the manual work process.

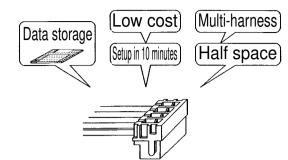
#### **■**Applications

Business equipments such as copy machine, printer and so on.



# ■ Features of DF11 Insulation Displacement Machine (Single Core Punching Full Automatic ID Machine AM700/DF11)

- 5 Major Features of ID Machine AM700/DF11
- 1. Perform the multi-harness.
- 2. The setup time has been widely reduced. (10 minutes maximum)
- 3. Space saving design.
  - (About half space compared with the conventional machine)
- 4. Minimize initial cost with low cost.
- 5. The harness data can be saved in the floppy disk and easily changed.



#### **■**Points

Since the DF11 insulation displacemention allows double rows ID with a single part, the harness service is completed with machine connection only.

#### **■**Product Specifications

				AWG #22 to #2	26 : 2A	Operating Temperature Range	-30 to 85°C Note 2
	Current rating	Crimping	Wire size	AWG #28	: 1A	Operating Humidity Range	40 to 80%
Rating	(Note 1)			AWG #30	: 0.5A		
		Insulation Displacement	Wire size	AWG #26	: 1A	Storage Temperature Range	-10 to 60°C Note 3
	Voltage rating	Crimping	250V AC	Insulation Displacement	100V AC	Storage Humidity Range	40 to 70%

	UL-CSA Safety Standard Approved Specification									
			AWG #22	: 2A						
Deffee	Current rating	Wire size	AWG #24 to #28	: 1A						
Rating			AWG #30	: 0.5A						
	Voltage rating	30V AC								

■UL·CSA Safety Standard File No.

UL :E52653 CSA :LR95109

Item	Specification	Condition			
1. Insulation Resistance	1000M ohms min.	500V DC			
2. Withstanding voltage	No flashover or insulation breakdown.	650V AC/1 minute			
3. Contact Resistance	30m ohms max.	100mA			
4. Single Insertion/Extraction Force	0.3N (30gf) min., 4.4N(450gf) max.	Measured by the square steel-made pin of 0.5±0.002mi			
5. Vibration	No electrical discontinuity of 1 $\mu$ s or more	Frequency: 10 to 55 Hz, single amplitude of 0.75 mm, 2 hours in each of the 3 direct			
6. Humidity (Steady state)	Contact resistance: 30m ohms max. Insulation resistance: 500M ohms min.	96 hours at temperature of 40°C and humidity of 90% to 95			
7. Tomporatura Cuala	Contact resistance: 30m ohms max. Insulation resistance: 1000M ohmsmin.	(-55°C: 30 minutes → 5 to 35°C: 5 to 15 minutes			
7. Temperature Cycle	Contact resistance. Som onns max. insulation resistance. 1000iii oninsiiiii.	85°C: 30 minutes → 5 to 35°C: 5 to 15 minutes) 5 cycles			
9. Durahility (Mating/up mating)	Contact registeres: 20m ohmo may	Tin plated: 30 cycles			
6. Durability (Mating/un-mating)	Contact resistance: 30m ohms max.	Gold plated:50 cycles			
		Flow:	Manual soldering:		
O. Docietanos to Coldovina hoot	No defermation of components offerting newformance	260°C for 10 seconds	300°C for 2 seconds		
Resistance to Soldering heat	No deformation of components affecting performance.	Reflow:	Manual soldering:		
		At the recommended temperature profile	300°C for 3 seconds		

Note 1: Current rating of header is 2A.

Note 2: Includes temperature rise caused by current flow.

Note 3: The term "storage" refers to products stored for long period of time prior to mounting and use. Operating Temperature Range and Humidity range covers non conducting condition of installed connectors in storage, shipment or during transportation.

Note 4: Information contained in this catalog represents general requirements for this Series. Contact us for the drawings and specifications for a specific part number shown.

**HS** B221

#### **■**Material

Product Type	Part	Material	Finish	Remarks
Crimping Socket	Insulator	Polyamide	Black	UL94V-0
Crimping Contact for Socket	Contact	Phosphor copper	Tin plated or gold plated	
ID Socket	Insulator	Polyamide	Black	UL94V-0
ID Socket	Contact	Phosphor copper	Tin plated	
Decented	Insulator	Polyamide	Black	UL94V-0
Receptacle	Contact	Phosphor copper	Tin plated or gold plated	
Pin Header	Insulator	Polyamide	Black	UL94V-0
Fill Headel	Contact	Brass	Tin plated or gold plated	
	Insulator	Polyamide	Beige	UL94V-0
SMT Header	Contact	Brass	Tin plated or gold plated	
	Metal fittings	Brass	Tin plated	
In-line Plug	Insulator	Polyamide	Black	UL94V-0
In-line Plug Crimping Contact	Contact	Phosphor copper	Tin plated or gold plated	
In line Adenter	Insulator	Polyamide	Black	UL94V-0
In-line Adaptor	Contact	Brass	Tin plated	

## **■**Ordering Information

#### **●**Connector

$$\frac{DF11}{0} - \frac{*}{2} \frac{DS}{0} - \frac{2C}{0.0}$$

Series Name : DF11	Connection Form/Contact Style
Number of Contacts: 4 to 32	C : Crimping socket
3 Connector Type	R26: Insulation Displacemented socket for AWG26
DS : Double Row socket	DSA: Straight through hole
DP : Double Row pin header	DS: Right angle through hole
DEP: Double Row in-line plug	V : Straight SMT
4 Contact Pitch : 2mm	A : Adaptor


#### **●**Contact

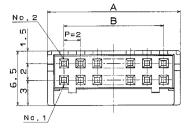
## DF11 - EP2428PCFA

Contact Type	3 Contact Type/Packaging Type
Blank: For socket	SCF : Socket contact, Embossed tape
EP : For in-line plug	SC : Socket contact, Bag
Applicable Wire Size	PCF : Plug contact, Embossed tape
22 : AWG22	PC : Plug contact, Bag
2428 : AWG24 to 28	Plating Type
30 : AWG30	Blank : Tin plated
	A : Gold plated

B222 **HS** 

#### ■ID Socket

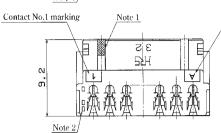




Note1: Port 1-piece indicates odd number row, and port 2- pcs. indicate even number row.

Note2: Use the dip type header as follows.

- · Straight angle type: DF11-\*DP-2DSA(08)
- · Angle type: DF11-\*DP-2DS(24)





[Specific No.] -\* \*, (\* \*)

(05):Tin plated, 100 pcs. per bag

(25):Tin plated, Tube packaging

Ini	+.	m	-
 Ini		m	

						1111. 111111
Part Number	CL No.	Number of Contacts	Α	В	Tube Packaging Quantity	RoHS
DF11- 4DS-2R26(**)	543-0652-0-**	4	6.0	2.0	188	
DF11- 6DS-2R26(**)	543-0653-3-**	6	8.0	4.0	140	
DF11- 8DS-2R26(**)	543-0654-6-**	8	10.0	6.0	112	
DF11-10DS-2R26(**)	543-0655-9-**	10	12.0	8.0	94	
DF11-12DS-2R26(**)	543-0656-1-**	12	14.0	10.0	80	
DF11-14DS-2R26(**)	543-0657-4-**	14	16.0	12.0	70	
DF11-16DS-2R26(**)	543-0658-7-**	16	18.0	14.0	62	
DF11-18DS-2R26(**)	543-0659-0-**	18	20.0	16.0	56	YES
DF11-20DS-2R26(**)	543-0660-9-**	20	22.0	18.0	50	
DF11-22DS-2R26(**)	543-0661-1-**	22	24.0	20.0	46	
DF11-24DS-2R26(**)	543-0662-4-**	24	26.0	22.0	42	
DF11-26DS-2R26(**)	543-0663-7-**	26	28.0	24.0	40	
DF11-28DS-2R26(**)	543-0664-0-**	28	30.0	26.0	36	
DF11-30DS-2R26(**)	543-0665-2-**	30	32.0	28.0	34	
DF11-32DS-2R26(**)	543-0666-5-**	32	34.0	30.0	32	

Note1: The specific No. (05) item is delivered per bag unit (100 pcs.). Please order products per bag unit.

Note2: To use the full automatic insulation displacement machine to punch the DF11 single contact, the (25) tube packaging specification should be applied.

Note3: Please order the tube packaging products by multiplying the packaging quantity (pcs.).

## **■**Applicable Cable

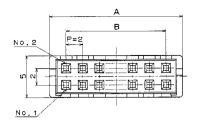
Part Number	Applicable Cable	Jacket Diameter
DF11-*DS-2R26	UL1061 AWG26 (7/0.16)	φ0.9 to 1.05mm

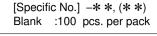
#### **■**DF11-\*DS-2R Insulation Displacement Machine

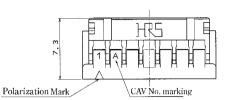
Туре	Part Number	Connection Type	Remarks
Punching full automatic ID machine DF11 single contact	AM700/DF11	■Effective harness form  1. DF11-both ended, one ended  2. DF11-DF11, separation  3. DF11-DF3, separation  ■Effective harness length  100 to 2,000mm  ■Continuity Inspection Mechanism Equipped	The connector is applicable to (25) tube packaging.
Desktop ID Machine	SA700/DF11 CL903-0013-5	■Used for DF11 only, No restricted condition	Desktop machine for small lot

## **■**Crimping Socket












Unit: mm

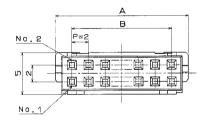
Part Number	CL No.	Number of Contacts	Α	В	RoHS	Part Number	CL No.	Number of Contacts	Α	В	RoHS
DF11- 4DS-2C(**)	543-0568-6-**	4	6.0	2.0		DF11-20DS-2C(**)	543-0509-7-**	20	22.0	18.0	
DF11- 6DS-2C(**)	543-0502-8-**	6	8.0	4.0	1	DF11-22DS-2C(**)	543-0510-6-**	22	24.0	20.0	
DF11- 8DS-2C(**)	543-0503-0-**	8	10.0	6.0		DF11-24DS-2C(**)	543-0511-9-**	24	26.0	22.0	
DF11-10DS-2C(**)	543-0504-3-**	10	12.0	8.0	YES	DF11-26DS-2C(**)	543-0512-1-**	26	28.0	24.0	YES
DF11-12DS-2C(**)	543-0505-6-**	12	14.0	10.0	1 1 5	DF11-28DS-2C(**)	543-0513-4-**	28	30.0	26.0	
DF11-14DS-2C(**)	543-0506-9-**	14	16.0	12.0		DF11-30DS-2C(**)	543-0514-7-**	30	32.0	28.0	
DF11-16DS-2C(**)	543-0507-1-**	16	18.0	14.0		DF11-32DS-2C(**)	543-0515-0-**	32	34.0	30.0	
DF11-18DS-2C(**)	543-0508-4-**	18	20.0	16.0							

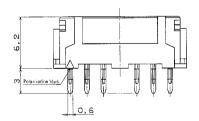
Note: Delivered per bag unit (100 pcs.). Please order products bag pack unit.

#### ■Receptacle (DIP)



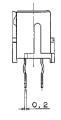
●Board Through-hole Diameter: \$\phi\_0.8\tilde{0}\_0^1\$
 ◆Kink Prefixed Effective Diameter: \$\phi\_0.8\tilde{0}\_0^{.05}\$





[Specific No.] -\* \*, (\* \*)

(05) :Tin plated 100 pcs. per pack(06) :Gold plated 100 pcs. per pack




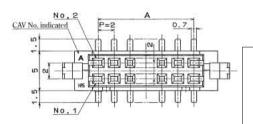
Unit: mm

Part Number	CL No.	Number of Contacts	Α	В	RoHS	Part Number	CL No.	Number of Contacts	Α	В	RoHS
DF11- 6DS-2DSA(**)	543-0553-9-**	6	8.0	4.0		DF11-20DS-2DSA(**)	543-0560-4-**	20	22.0	18.0	
DF11- 8DS-2DSA(**)	543-0554-1-**	8	10.0	6.0	)	DF11-22DS-2DSA(**)	543-0561-7-**	22	24.0	20.0	
DF11-10DS-2DSA(**)	543-0555-4-**	10	12.0	8.0		DF11-24DS-2DSA(**)	543-0562-0-**	24	26.0	22.0	
DF11-12DS-2DSA(**)	543-0556-7-**	12	14.0	10.0		DF11-26DS-2DSA(**)	543-0563-2-**	26	28.0	24.0	YES
DF11-14DS-2DSA(**)	543-0557-0-**	14	16.0	12.0		DF11-28DS-2DSA(**)	543-0564-5-**	28	30.0	26.0	
DF11-16DS-2DSA(**)	543-0558-2-**	16	18.0	14.0		DF11-30DS-2DSA(**)	543-0565-8-**	30	32.0	28.0	
DF11-18DS-2DSA(**)	543-0559-5-**	18	20.0	16.0		DF11-32DS-2DSA(**)	543-0566-0-**	32	34.0	30.0	

Note: Delivered per bag unit (100 pcs.). Please order products per bag unit.

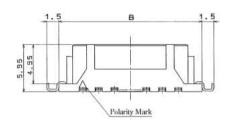
#### ■Receptacle (SMT)





[Specific No.] -\* \*, (\* \*)

- (22) :Tin plated embossed tape packaging (with vacuum pick-up cap)
- (52) :Gold plated embossed tape packaging (with vacuum pick-up cap)





Unit: mm

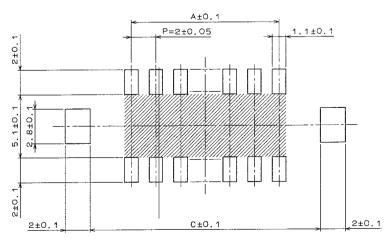
Part Number	CL No.	Number of Contacts	Α	В	С	RoHS
DF11CZ- 4DS-2V(**)	CL543-2063-0-**	4	2.0	8.5	8.7	
DF11CZ- 6DS-2V(**)	CL543-2064-3-**	6	4.0	10.5	10.7	
DF11CZ- 8DS-2V(**)	CL543-2065-6-**	8	6.0	12.5	12.7	
DF11CZ-10DS-2V(**)	CL543-2066-9-**	10	8.0	14.5	14.7	
DF11CZ-18DS-2V(**)	CL543-2070-6-**	18	16.0	22.5	22.7	YES
DF11CZ-20DS-2V(**)	CL543-2071-9-**	20	18.0	24.5	24.7	150
DF11CZ-22DS-2V(**)	CL543-2072-1-**	22	20.0	26.5	26.7	
DF11CZ-26DS-2V(**)	CL543-2074-7-**	26	24.0	30.5	30.7	
DF11CZ-30DS-2V(**)	CL543-2076-2-**	30	28.0	34.5	34.7	
DF11CZ-40DS-2V(**)	CL543-0584-2-**	40	38.0	44.5	44.7	

Note1: Tape and reel packaging(500 pieces/reel). Order by number of reels.

Note2: The 40 contacts connector is marchandized only in combination with the SMT product.

Note3: Embossed packaging products have the reel wrapped in polyethylene and include a desiccant.

#### **● PCB mounting pattern**

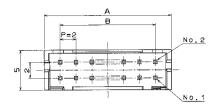


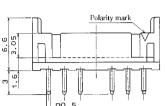
Note:If the pattern is included in the shaded area and not treated with resist, it could touch the connector contact.

#### **■**Straight Pin Header



◆Board Through-hole Diameter: \( \phi 0.8 \)<sup>+0.1</sup>



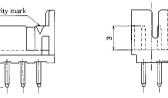


[Specific No.] -\* \*, (\* \*)

: Gold plated (80): Tin plated

(24): Tin plated tube package product,

low insertion/extraction type



Unit: mm

Part Number	CL No.	Number of Contacts	Α	В	Tube Package Quantity	RoHS	Part Number	CL No.	Number of Contacts	Α	В	Tube Package Quantity	RoHS
DF11- 4DP-2DSA(**)	543-0517-5-**	4	6.0	2.0	81pcs.		DF11-20DP-2DSA(**)	543-0525-3-**	20	22.0	18.0	22pcs.	
DF11- 6DP-2DSA(**)	543-0518-8-**	6	8.0	4.0	61		DF11-22DP-2DSA(**)	543-0526-6-**	22	24.0	20.0	20	
DF11- 8DP-2DSA(**)	543-0519-0-**	8	10.0	6.0	49		DF11-24DP-2DSA(**)	543-0527-9-**	24	26.0	22.0	18	
DF11-10DP-2DSA(**)	543-0520-0-**	10	12.0	8.0	40	YES	DF11-26DP-2DSA(**)	543-0528-1-**	26	28.0	24.0	17	YES
DF11-12DP-2DSA(**)	543-0521-2-**	12	14.0	10.0	34	IES	DF11-28DP-2DSA(**)	543-0529-4-**	28	30.0	26.0	16	
DF11-14DP-2DSA(**)	543-0522-5-**	14	16.0	12.0	30		DF11-30DP-2DSA(**)	543-0530-3-**	30	32.0	28.0	15	
DF11-16DP-2DSA(**)	543-0523-8-**	16	18.0	14.0	27		DF11-32DP-2DSA(**)	543-0531-6-**	32	34.0	30.0	14	
DF11-18DP-2DSA(**)	543-0524-0-**	18	20.0	16.0	24			·					

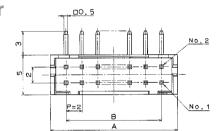
Note1: Specific No. (01) and (08) items are delivered per bag unit (100 pcs.). Please order products per bagunit.

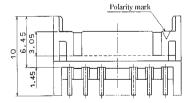
Note2: Please order the tube packaging products, by mutiplying a tube quantity(pcs.).

#### ■Right Angle Pin Header



•Board Through-hole Diameter:  $\phi 0.8^{+0.1}_{0.1}$ 

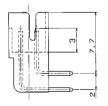




(24): Tin plated tube packaging product (52)

[Specific No.] -\* \*, (\* \*)

: Gold plated tube packaging product



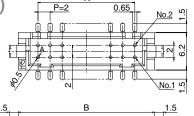
Unit: mm

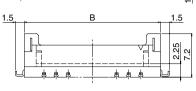
Part Number	CL No.	Number of Contacts	Α	В	Tube Package Quantity	RoHS	Part Number	CL No.	Number of Contacts	Α	В	Tube Package Quantity	RoHS
DF11- 4DP-2DS(**)	543-0533-1-**	4	6.0	2.0	81pcs.		DF11-20DP-2DS(**)	543-0541-0-**	20	22.0	18.0	22pcs.	
DF11- 6DP-2DS(**)	543-0534-4-**	6	8.0	4.0	61		DF11-22DP-2DS(**)	543-0542-2-**	22	24.0	20.0	20	
DF11- 8DP-2DS(**)	543-0535-7-**	8	10.0	6.0	48		DF11-24DP-2DS(**)	543-0543-5-**	24	26.0	22.0	18	
DF11-10DP-2DS(**)	543-0536-0-**	10	12.0	8.0	40	YES	DF11-26DP-2DS(**)	543-0544-8-**	26	28.0	24.0	17	YES
DF11-12DP-2DS(**)	543-0537-2-**	12	14.0	10.0	34	150	DF11-28DP-2DS(**)	543-0545-0-**	28	30.0	26.0	16	
DF11-14DP-2DS(**)	543-0538-5-**	14	16.0	12.0	30		DF11-30DP-2DS(**)	543-0546-3-**	30	32.0	28.0	15	
DF11-16DP-2DS(**)	543-0539-8-**	16	18.0	14.0	27		DF11-32DP-2DS(**)	543-0547-6-**	32	34.0	30.0	14	
DF11-18DP-2DS(**)	543-0540-7-**	18	20.0	16.0	24								

Note1: Please order the tube packaging product by mutiplying a tube quantity( pcs.).

## **■**Straight Pin Header (SMT)



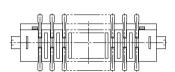






[Specific No.] -\* \*, (\* \*)

(27) :Tin plated embossed tape packaging(57) :Gold plated embossed tape packaging



Unit: mm

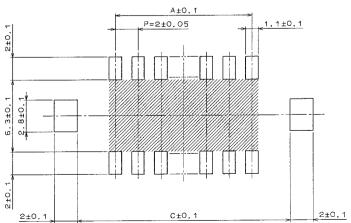
Tin p	lated	Gold plated						
Part Number	CL Numer	Part Number	CL Numer	Number of contacts	Α	В	С	RoHS
DF11CZ- 4DP-2V(27)	0543-2047-4-27	DF11C- 4DP-2V(57)	0543-0682-1-57	4	2.0	8.5	8.7	
DF11CZ- 6DP-2V(27)	0543-2048-7-27	DF11C- 6DP-2V(57)	0543-0683-4-57	6	4.0	10.5	10.7	
DF11CZ- 8DP-2V(27)	0543-2049-0-27	DF11C- 8DP-2V(57)	0543-0684-7-57	8	6.0	12.5	12.7	
DF11CZ-10DP-2V(27)	0543-2050-9-27	DF11C-10DP-2V(57)	0543-0685-0-57	10	8.0	14.5	14.7	
DF11CZ-12DP-2V(27)	0543-2051-1-27	DF11C-12DP-2V(57)	0543-0686-2-57	12	10.0	16.5	16.7	
DF11CZ-14DP-2V(27)	0543-2052-4-27	DF11C-14DP-2V(57)	0543-0687-5-57	14	12.0	18.5	18.7	
DF11CZ-16DP-2V(27)	0543-2053-7-27	DF11C-16DP-2V(57)	0543-0688-8-57	16	14.0	20.5	20.7	
DF11CZ-18DP-2V(27)	0543-2054-0-27	DF11C-18DP-2V(57)	0543-0689-0-57	18	16.0	22.5	22.7	YES
DF11CZ-20DP-2V(27)	0543-2055-2-27	DF11C-20DP-2V(57)	0543-0690-0-57	20	18.0	24.5	24.7	1 5
DF11CZ-22DP-2V(27)	0543-2056-5-27	DF11C-22DP-2V(57)	0543-0691-2-57	22	20.0	26.5	26.7	
DF11CZ-24DP-2V(27)	0543-2057-8-27	DF11C-24DP-2V(57)	0543-0692-5-57	24	22.0	28.5	28.7	
DF11CZ-26DP-2V(27)	0543-2058-0-27	DF11C-26DP-2V(57)	0543-0693-8-57	26	24.0	30.5	30.7	
DF11CZ-28DP-2V(27)	0543-2059-3-27	DF11C-28DP-2V(57)	0543-0694-0-57	28	26.0	32.5	32.7	
DF11CZ-30DP-2V(27)	0543-2060-2-27	DF11C-30DP-2V(57)	0543-0695-3-57	30	28.0	34.5	34.7	
DF11CZ-32DP-2V(27)	0543-2061-5-27	DF11C-32DP-2V(57)	0543-0696-6-57	32	30.0	36.5	36.7	
DF11CZ-40DP-2V(27)	0543-2062-8-27	DF11C-40DP-2V(57)	0543-0697-9-57	40	38.0	44.5	44.7	

Note1: Tape and reel packaging(500 pieces/reel). Order by number of reels.

Note2: The 40 contacts connector is merchandized in combination with the SMT product.

Note3: Embossed packaging products have the reel wrapped in polyethylene and include a desiccant.


#### ◆PCB mounting pattern

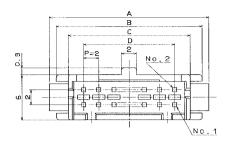


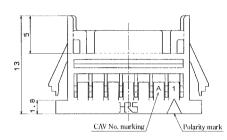
Note:If the pattern is included in the shaded area and not treated with resist, it could contact to the connector contact.

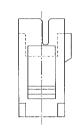
Note2

## ■In-line Plug

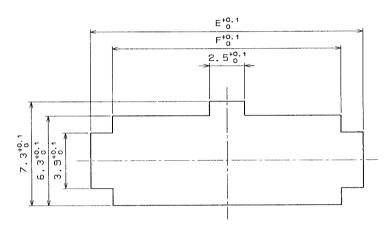


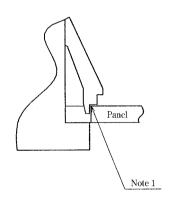






## **●In-line Plug Panel Cutouts**





Note1: Please use the non-radius side for the panel hooking area.

Note2: Applicable panel thicknessing is 1.6 to 1.0mm (A slight deviation will occur for the thickness except for 1.6 and 1.2mm.)

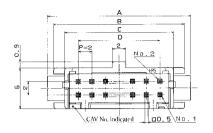
Unit: mm

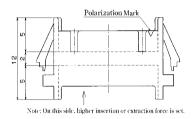
Davit Nivershau	OL NI-	Normale and a financial and a standard	Α				_	_	Dallo
Part Number	CL No.	Number of Contacts	Α	В	С	D	E	F	RoHS
DF11- 4DEP-2C	543-0619-5	4	11.0	9.2	6.0	2.0	9.4	6.3	
DF11- 6DEP-2C	543-0620-4	6	13.0	11.2	8.0	4.0	11.4	8.3	
DF11- 8DEP-2C	543-0621-7	8	15.0	13.2	10.0	6.0	13.4	10.3	
DF11-10DEP-2C	543-0622-0	10	17.0	15.2	12.0	8.0	15.4	12.3	
DF11-12DEP-2C	543-0623-2	12	19.0	17.2	14.0	10.0	17.4	14.3	
DF11-14DEP-2C	543-0624-5	14	21.0	19.2	16.0	12.0	19.4	16.3	
DF11-16DEP-2C	543-0625-8	16	23.0	21.2	18.0	14.0	21.4	18.3	
DF11-18DEP-2C	543-0626-0	18	25.0	23.2	20.0	16.0	23.4	20.3	YES
DF11-20DEP-2C	543-0627-3	20	27.0	25.2	22.0	18.0	25.4	22.3	
DF11-22DEP-2C	543-0628-6	22	29.0	27.2	24.0	20.0	27.4	24.3	
DF11-24DEP-2C	543-0629-9	24	31.0	29.2	26.0	22.0	29.4	26.3	
DF11-26DEP-2C	543-0630-8	26	33.0	31.2	28.0	24.0	31.4	28.3	
DF11-28DEP-2C	543-0631-0	28	35.0	33.2	30.0	26.0	33.4	30.3	
DF11-30DEP-2C	543-0632-3	30	37.0	35.2	32.0	28.0	35.4	32.3	
DF11-32DEP-2C	543-0633-6	32	39.0	37.2	34.0	30.0	37.4	34.3	

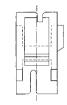
Note1: Delivered per bag unit (100 pcs.). Please order products per bag unit.

## **■In-line Adaptor**

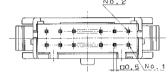


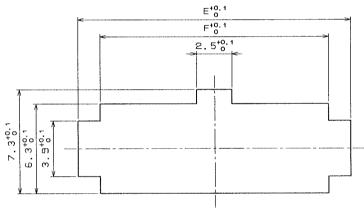


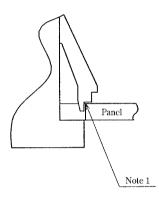




#### **●In-line Adaptor Panel Cutouts**







Note1: Please use the non-radius surface in the panel hooking area.

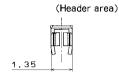
Note2: Applicable panel thickness is 1.6 to 1.0mm (A slight backlash will occur in the thickness other than 1.6 and 1.2mm.)

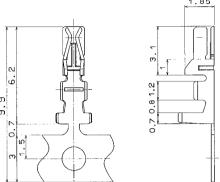
Unit: mm

Part Number	CL No.	Number of Contacts	Α	В	С	D	Е	F	RoHS
DF11- 4DEP-2A	543-0698-1	4	11.0	9.2	6.0	2.0	9.4	6.3	
DF11- 6DEP-2A	543-0699-4	6	13.0	11.2	8.0	4.0	11.4	8.3	
DF11- 8DEP-2A	543-0700-1	8	15.0	13.2	10.0	6.0	13.4	10.3	
DF11-10DEP-2A	543-0701-4	10	17.0	15.2	12.0	8.0	15.4	12.3	
DF11-12DEP-2A	543-0702-7	12	19.0	17.2	14.0	10.0	17.4	14.3	
DF11-14DEP-2A	543-0703-0	14	21.0	19.2	16.0	12.0	19.4	16.3	
DF11-16DEP-2A	543-0704-2	16	23.0	21.2	18.0	14.0	21.4	18.3	
DF11-18DEP-2A	543-0705-5	18	25.0	23.2	20.0	16.0	23.4	20.3	YES
DF11-20DEP-2A	543-0706-8	20	27.0	25.2	22.0	18.0	25.4	22.3	
DF11-22DEP-2A	543-0707-0	22	29.0	27.2	24.0	20.0	27.4	24.3	
DF11-24DEP-2A	543-0708-3	24	31.0	29.2	26.0	22.0	29.4	26.3	
DF11-26DEP-2A	543-0709-6	26	33.0	31.2	28.0	24.0	31.4	28.3	
DF11-28DEP-2A	543-0710-5	28	35.0	33.2	30.0	26.0	33.4	30.3	
DF11-30DEP-2A	543-0711-8	30	37.0	35.2	32.0	28.0	35.4	32.3	
DF11-32DEP-2A	543-0712-0	32	39.0	37.2	34.0	30.0	37.4	34.3	

Note1: Delivered per bag unit (100 pcs.). Please order products per bag unit.

#### **■**Crimping Contact for Socket





Part Number	CL No.	Type	Quar	ntity	Finish	RoHS
DF11-22SCF	543-0601-0	Reel contact	10000 pcs.	per reel		
DF11-22SC	543-0602-2	Bulk contact	100 pcs.	per bag		
DF11-2428SCF	543-0500-2	Reel contact	10000 pcs.	per reel		
DF11-2428SC	543-0501-5	Bulk contact	100 pcs.	per bag	Tip plated	
DF11A-2428SCF	543-0634-9	Reel contact	10000 pcs.	per reel	Tin plated	
DF11A-2428SC	543-0635-1	Bulk contact	100 pcs.	per bag		
DF11-30SCF	543-0605-0	Reel contact	10000 pcs.	per reel		YES
DF11-30SC	543-0606-3	Bulk contact	100 pcs.	per bag		ILO
DF11-22SCFA(04)	543-0603-5-04	Reel contact	10000 pcs.	per reel		
DF11-22SCA	543-0604-8	Bulk contact	100 pcs.	per bag		
DF11-2428SCFA(04)	543-0550-0-04	Reel contact	10000 pcs.	per reel	Cold plated	
DF11-2428SCA	543-0551-3	Bulk contact	100 pcs.	per bag	Gold plated	
DF11-30SCFA(04)	543-0607-6-04	Reel contact	10000 pcs.	per reel		
DF11-30SCA	543-0608-9	Bulk contact	100 pcs.	per bag		

Note1: DF11A-2428SCF/SC is of tin plated low insertion/extraction type.

## Applicable Wire (Tin Plated Annealed Copper Wire)

UL1061, UL1007 (Note 2.)

Strip Length

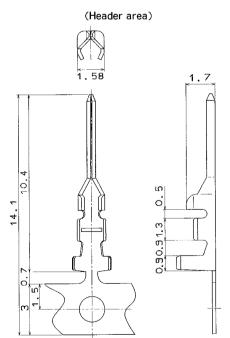
1.45mm

1.7 to 2.3mm

Conductor Size (Wire Structure)	Jacket Diameter
AWG 22 (17pcs./0.16mm)	<i>ϕ</i> 1.2 to <i>ϕ</i> 1.45mm
AWG 24 (11pcs./0.16mm)	
AWG 26 (7pcs./0.16mm)	<i>∮</i> 0.9 to <i>∮</i> 1.45mm
AWG 28 (7pcs./0.127mm)	
AWG 30 (7pcs./0.1mm)	<i>ϕ</i> 0.75 to <i>ϕ</i> 1.2mm

Note1: If other wires are used than the applicable wire, consult the HRS sales department. Note2: DF11-22SCF/SC/SCFA/SCA is for UL1061.

#### **■**Crimping Contact for In-line Plug



Part Number	CL No.	Lype	Quantity		Finish	RoHS
DF11EP2428PCF	543-0615-4	Reel contact	10000 pcs.	per reel	Tin plated	
DF11EP2428PC	543-0616-7	Bulk contact	100 pcs.	per bag	Till plated	YES
DF11EP2428PCFA	543-0617-0	Reel contact	10000 pcs.	per reel	Cold plated	_
DF11-EP2428PCA	543-0618-2	Bulk contact	100 pcs.	per bag	Gold plated	

# ● Applicable Wire (Tin Plated Annealed Copper Wire)

●Recommended Wire

Recommended Wire

UL1061, UL1007

●Strip Length
1.9 to 2.3mm

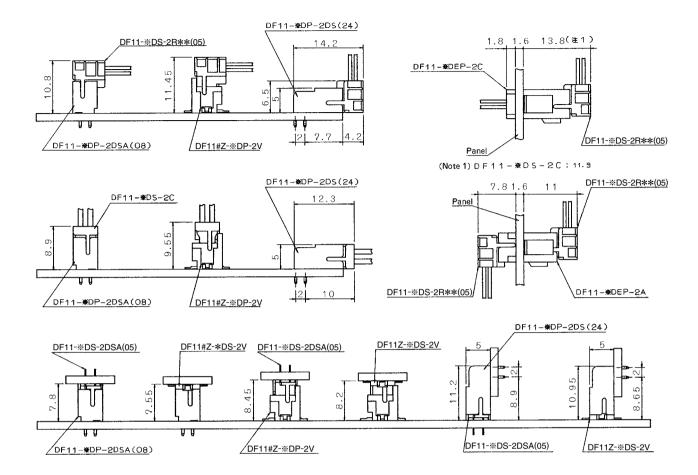
Note1: If other wires are used than the applicable wire, consult the HRS sales department.

#### **◆** Applicable Crimping Tool

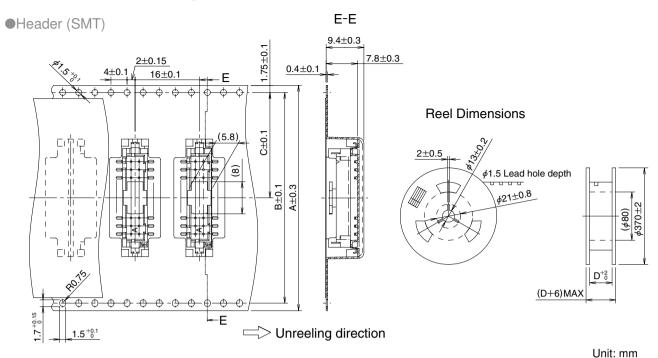
Type	Part Number	CL No.	Applicable Contact
	AP105-DF11-22S	901-4529-7	DF11 -22SCF/SCFA(04)
	AP105-DF11-2428S	901-4511-1	DF11 -2428SCF/SCFA(04)
Applicator	AF100-DF11-24205	901-4511-1	DF11A-2428SCF
	AP105-DF11-30S	901-4532-1	DF11 -30SCF/SCFA(04)
	AP105-DF11-EP2428P	901-4528-4	DF11 -EP2428PCF/PCFA
Press Unit	CM-105	901-0005-4	
	DF11-TA22HC	550-0228-6	DF11 -22SC/SCA
	DF11-TA2428HC	550-0197-4	DF11 -2428SC/SCA
Hand Crimping Tool	DF11-1A2420HG	550-0197-4	DF11A-2428SC
	DF11-TA30HC	550-0230-8	DF11 -30SC/SCA
	DF11EP-TA2428HC	550-0227-3	DF11 -EP2428PC/PCA
Extraction Tool	DF-C-PO(B)	550-0179-2	DF11 -****SCF
EXITACTION TOOL	DF-0-FO(B)	550-0179-2	DF11 -EP***PCF

Note: If any trouble has occurred due to tools other than the designated tool, Hirose bears no respoisibility for any trouble.

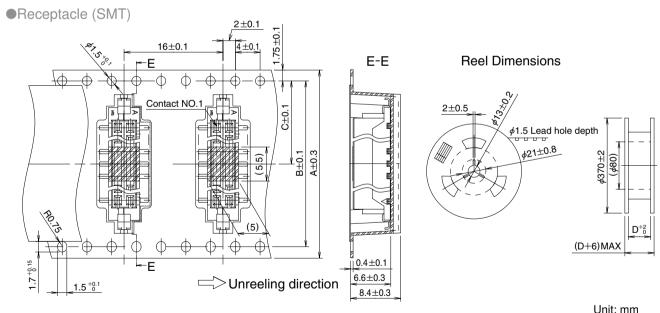
## **◆** Application Pattern



## **●** Embossed Carrier tape Dimensions



Product Type Size	Number of Contacts	Α	В	С	D
	4~8	24.0		11.5	24.4
DF11CZ-**DP-2V(27)	10~12	32.0	28.4	14.2	32.4
	14~22	44.0	40.4	20.2	44.4
DF11C-**DP-2V(57)	24~32	56.0	52.4	26.2	56.4
	40	72.0	68.4	34.2	72.4



					Offic. Ithiri
Product Type Size	Number of Contacts	Α	В	С	D
	4~8	24.0		11.5	24.4
	10~12	32.0	28.4	14.2	32.4
	14~18	44.0	40.4	20.2	44.4
DF11CZ-**DS-2V	20	56.0	52.4	26.2	56.4
	22	44.0	40.4	20.2	44.4
	24~32	56.0	52.4	26.2	56.4
	40	72.0	68.4	34.2	72.4

#### Precautions

