

Chipsmall Limited consists of a professional team with an average of over 10 year of expertise in the distribution of electronic components. Based in Hongkong, we have already established firm and mutual-benefit business relationships with customers from, Europe, America and south Asia, supplying obsolete and hard-to-find components to meet their specific needs.

With the principle of "Quality Parts, Customers Priority, Honest Operation, and Considerate Service", our business mainly focus on the distribution of electronic components. Line cards we deal with include Microchip, ALPS, ROHM, Xilinx, Pulse, ON, Everlight and Freescale. Main products comprise IC, Modules, Potentiometer, IC Socket, Relay, Connector. Our parts cover such applications as commercial, industrial, and automotives areas.

We are looking forward to setting up business relationship with you and hope to provide you with the best service and solution. Let us make a better world for our industry!



Contact us

Tel: +86-755-8981 8866 Fax: +86-755-8427 6832

Email & Skype: info@chipsmall.com Web: www.chipsmall.com

Address: A1208, Overseas Decoration Building, #122 Zhenhua RD., Futian, Shenzhen, China






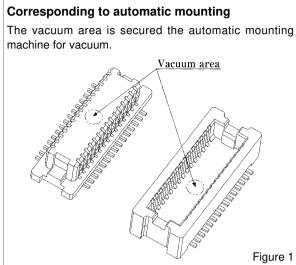




0.65mm Pitch SMT Board to Board Connector

DF15 Series





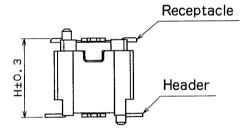
■Features

1. Compatibility of Miniaturization with Service Efficiency

This series considers the service efficiency to set the pitch to 0.65mm, corresponding to the 0.5mm pitch DF12 series. This connector widely covers the definition of the mounting space or the board to board size together with the DF12 series.

2. Broad Variations in Board to Board Size

The board to board size is specified at 1mm step between 4mm and 8mm.



Header/Receptacle	DF15#(0.8)-*DS-0.65V	DF15#(1.8)-*DS-0.65V
	Combinnation with H size	Combinnation with H size
DF15#(3.2)-*DP-0.65V	4	5
DF15#(4.2)-*DP-0.65V	5	6
DF15#(6.2)-*DP-0.65V	7	8

Note1: The stacking height is determined by adding the header and receptacle to the figures followed by the product name

Note2: The stacking height (H size) doesn't include the soldering paste thickness.

3. Correspond to Automatic Mounting

The connector has the vacuum area, which enables the automatic mounting by the embossed tape packaging.

4. Metal Fitting Available

The product including the metal fitting to prevent solder peeling is prepared, considering the mounting on FPC.

Applications

Mobile phone, LCD(Liquid Crystal Display), MO(Optical Disk), Note PC

■Product Specifications

Rating	Current rating: 0.3A	Operating Temperature Range : -35 to +85℃ (Note 1.)	Storage Temperature Range : −10 to +60°C (Note 2.)
natility	Voltage rating: 50V AC	Operating Humidity Range : 40 to 80%	Storage Humidity Range : 40 to 70% (Note 2.)

Item	Specification	Condition
1. Insulation Resistance	500M ohms min.	100V DC
2. Withstanding Voltage	No flashover or insulation breakdown.	150V AC/1 minute
3. Contact Resistance	50m ohms max	100mA
4. Vibration	No electrical discontinuity of $1\mu s$ or more	Frequency: 10 to 55 Hz, single amplitude of 0.75 mm, 2 hours in each of the 3 directions.
5. Humidity (Steady state)	Contact resistance: 50m ohms max. Insulation resistance:250M ohms min.	96 hours at temperature of 40°C and humidity of 90% to 95%
C. Tampayatuwa Cuala	Contact resistance : 50m ohms max.	(-55°C: 30 minutes 5 to 35°C: 10 minutes
6. Temperature Cycle	Insulation resistance: 500M ohms min.	85℃: 30 minutes 5 to 35℃: 10 minutes) 5 cycles
7. Durability (Mating/un-mating)	Contact resistance: 50m ohms max.	50 cycles
9. Desigtance to Coldering heat	No deformation of components affecting performance.	Reflow: At the recommended temperature profile
8. Resistance to Soldering heat	no deformation of components affecting performance.	Manual soldering: 350°C for 3 seconds

Note 1: Includes temperature rise caused by current flow.

■Material

Product	Part	Material	Finish	Remarks
	Insulator	Polyamide	Beige	UL94V-0
Receptacle	Contact	Phosphor copper	Gold plated	
	Metal fitting	Brass	Tin plated	
	Insulator	Polyamide	Beige	UL94V-0
Header	Contact	Phosphor copper	Gold plated	
	Metal fitting	Brass	Tin plated	

Note: The gold plated product of pin herder consists of a contact area of gold plated and lead of tin plated

■Ordering Information


● Receptacle/Header

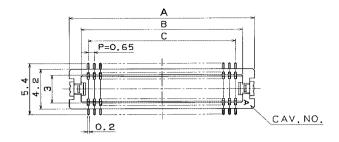
1 Se	eries Name	: DF1	5	Number of Contacts
② Ty	/pe			20, 30, 40, 50
		Fitting	Boss	5 Connector Type
	Blank		0	DS : Double-row receptacle
	Α	×	0	DP: Double-row header
	В		X	6 Contact Pitch : 0.65mm
	С	X	×	
				Contact type
3 Pr	oduct heigh	nt		V : Straight SMT type
Re	Receptacle : 0.8, 1.8		3	(3) (56): Embossed tape packaging
Header : 3.2, 4.2, 6.2				

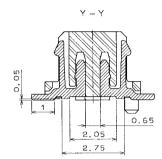
Note 2: The term "storage" refers to products stored for long period of time prior to mounting and use. Operating Temperature Range and Humidity range covers non conducting condition of installed connectors in storage, shipment or during transportation.

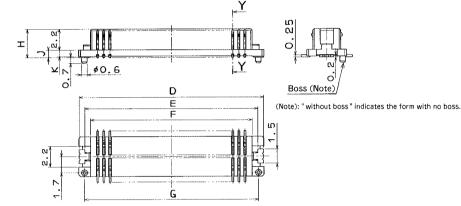
Note 3: Information contained in this catalog represents general requirements for this Series. Contact us for the drawings and specifications for a specific part number shown.

■Receptacle [With metal fitting









[Specific No.] -* *, (* *) (56) :Gold plated embossed tape packaging

Unit: mm

●Product Height: 0.8mm Product

Part Number	CL No.	Number of Contacts	Α	В	С	D	Е	F	G	Н	J	K	Remarks	RoHS
DF15 (0.8)-20DS-0.65V(56)	677-0002-0-56	20	9.85	7.35	5.85	9.65	8.45	7.35	8.65					
DF15 (0.8)-30DS-0.65V(56)	677-0003-3-56	30	13.10	10.6	9.1	12.9	11.7	10.6	11.9	3	0.0	0.7	With metal fitting	YES
DF15 (0.8)-40DS-0.65V(56)	677-0004-6-56	40	16.35	13.85	12.35	16.15	14.95	13.85	15.15	3	3 0.8	0.8 0.7	With boss	153
DF15 (0.8)-50DS-0.65V(56)	677-0005-9-56	50	19.60	17.1	15.6	19.4	18.2	17.1	18.4					
DF15B(0.8)-20DS-0.65V(56)	677-0022-8-56	20	9.85	7.35	5.85	9.65	8.45	7.35	_					
DF15B(0.8)-30DS-0.65V(56)	677-0023-0-56	30	13.10	10.6	9.1	12.9	11.7	10.6	_	2	0.0	0.7	With metal fitting	YES
DF15B(0.8)-40DS-0.65V(56)	677-0024-3-56	40	16.35	13.85	12.35	16.15	14.95	13.85	_	3 0.8	0.8	0.7	Without boss	153

15.6

19.4

18.2

17.1

19.60 17.1

●Product Height: 1.8mm Product

677-0025-6-56

DF15B(0.8)-50DS-0.65V(56)

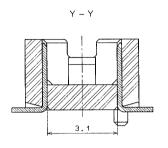
Product neight: 1.8hiiii Product														ınıt: mm
Part Number	CL No.	Number of Contacts	Α	В	С	D	Е	F	G	Н	J	K	Remarks	RoHS
DF15 (1.8)-20DS-0.65V(56)	677-0042-5-56	20	9.85	7.35	5.85	9.65	8.45	7.35	8.65					
DF15 (1.8)-30DS-0.65V(56)	677-0043-8-56	30	13.1	10.6	9.1	12.9	11.7	10.6	11.9	4	1.0	1.7	With metal fitting	YES
DF15 (1.8)-40DS-0.65V(56)	677-0044-0-56	40	16.35	13.85	12.35	16.15	14.95	13.85	15.15	4	1.8	1.7	With boss	ILS
DF15 (1.8)-50DS-0.65V(56)	677-0045-3-56	50	19.6	17.1	15.6	19.4	18.2	17.1	18.4					
DF15B(1.8)-20DS-0.65V(56)	677-0062-2-56	20	9.85	7.35	5.85	9.65	8.45	7.35	_					
DF15B(1.8)-30DS-0.65V(56)	677-0063-5-56	30	13.1	10.6	9.1	12.9	11.7	10.6	_	4	1.0	1.7	With metal fitting	YES
DF15B(1.8)-40DS-0.65V(56)	677-0064-8-56	40	16.35	13.85	12.35	16.15	14.95	13.85	_	4 1	1.8	1.7	Without boss	YES
DF15B(1.8)-50DS-0.65V(56)	677-0065-0-56	50	19.6	17.1	15.6	19.4	18.2	17.1	_					

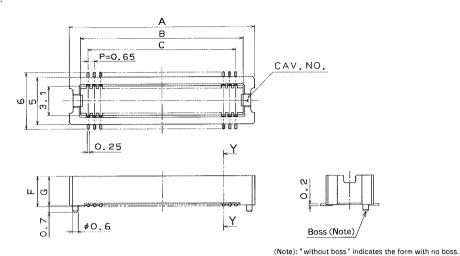
Note: Please order the embossed tape packaging product per reel. (1000 pcs./reel)


50

■Header Without metal fitting









[Specific No.] -* *, (* *) (56) :Gold plated embossed tape packaging

●Product Height: 3.2mm Product

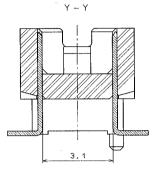
Unit: mm

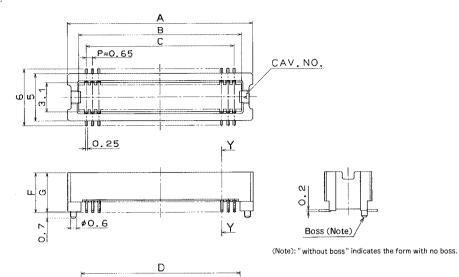
Part Number	CL No.	Number of Contacts	Α	В	С	D	Е	F	G	Remarks	RoHS
DF15A(3.2)-20DP-0.65V(56)	677-0092-3-56	20	9.85	7.45	5.85	7.05	8.65				
DF15A(3.2)-30DP-0.65V(56)	677-0093-6-56	30	13.1	10.7	9.1	10.3	11.9	3.2	3.1	Without metal fitting With boss	YES
DF15A(3.2)-40DP-0.65V(56)	677-0094-9-56	40	16.35	13.95	12.35	13.55	15.15	3.2			1 [3
DF15A(3.2)-50DP-0.65V(56)	677-0095-1-56	50	19.6	17.2	15.6	16.8	18.4				
DF15C(3.2)-20DP-0.65V(56)	677-0112-9-56	20	9.85	7.45	5.85	7.05	_			Without metal fitting	
DF15C(3.2)-30DP-0.65V(56)	677-0113-1-56	30	13.1	10.7	9.1	10.3	_	0.0	0.1		YES
DF15C(3.2)-40DP-0.65V(56)	677-0114-4-56	40	16.35	13.95	12.35	13.55	_	3.2	3.1	Without boss	1 [3
DF15C(3.2)-50DP-0.65V(56)	677-0115-7-56	50	19.6	17.2	15.6	16.8	_				

The product information in this catalog is for reference only. Please request the Engineering Drawing for the most current and accurate design information. All non-Rohberg beginning of the contract your Hirose sales representative.

■Header Without metal fitting







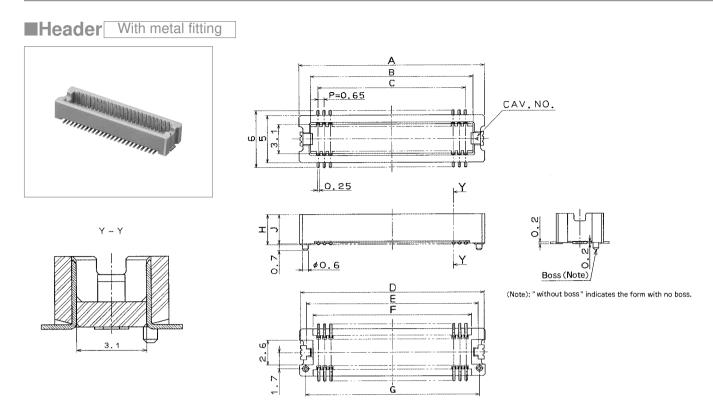
[Specific No.] -* *, (* *) (56) :Gold plated embossed tape packaging

●Product Height: 4 2mm Product

Product neight.	4.2111111 F1000	Cl									Unit: mm
Part Number	CL No.	Number of Contacts	Α	В	С	D	Е	F	G	Remarks	RoHS
DF15A(4.2)-20DP-0.65V(56)	677-0132-6-56	20	9.85	7.45	5.85	7.05	8.65				
DF15A(4.2)-30DP-0.65V(56)	677-0133-9-56	30	13.1	10.7	9.1	10.3	11.9	4.2	11	Without metal	YES
DF15A(4.2)-40DP-0.65V(56)	677-0134-1-56	40	16.35	13.95	12.35	13.55	15.15	4.2	4.1	fitting With boss	163
DF15A(4.2)-50DP-0.65V(56)	677-0135-4-56	50	19.6	17.2	15.6	16.8	18.4				
DF15C(4.2)-20DP-0.65V(56)	677-0152-3-56	20	9.85	7.45	5.85	7.05	_				
DF15C(4.2)-30DP-0.65V(56)	677-0153-6-56	30	13.1	10.7	9.1	10.3	_	4.0	4.4	Without metal fitting	YES
DF15C(4.2)-40DP-0.65V(56)	677-0154-9-56	40	16.35	13.95	12.35	13.55	_	4.2	4.1	Without boss	163
DF15C(4.2)-50DP-0.65V(56)	677-0155-1-56	50	19.6	17.2	15.6	16.8	_]			

●Product Height: 6.2mm Product

●Product Height: 6.2mm Product Unit:												
Part Number	CL No.	Number of Contacts	Α	В	С	D	E	F	G	Remarks	RoHS	
DF15A(6.2)-20DP-0.65V(56)	677-0172-0-56	20	9.85	7.45	5.85	7.05	8.65					
DF15A(6.2)-30DP-0.65V(56)	677-0173-3-56	30	13.1	10.7	9.1	10.3	11.9	6.2	6.1	Without metal fitting	YES	
DF15A(6.2)-40DP-0.65V(56)	677-0174-6-56	40	16.35	13.95	12.35	13.55	15.15	0.2	_	With boss	ILS	
DF15A(6.2)-50DP-0.65V(56)	677-0175-9-56	50	19.6	17.2	15.6	16.8	18.4					
DF15C(6.2)-20DP-0.65V(56)	677-0192-8-56	20	9.85	7.45	5.85	7.05	_					
DF15C(6.2)-30DP-0.65V(56)	677-0193-0-56	30	13.1	10.7	9.1	10.3	_	6.2	6.1	Without metal fitting	YES	
DF15C(6.2)-40DP-0.65V(56)	677-0194-3-56	40	16.35	13.95	12.35	13.55	_	0.2	0.1	Without boss	ILS	
DF15C(6.2)-50DP-0.65V(56)	677-0195-6-56	50	19.6	17.2	15.6	16.8	_	_				



[Specific No.] -* *, (* *) (56) :Gold plated embossed tape packaging

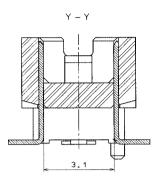
●Product Height: 3.2mm Product

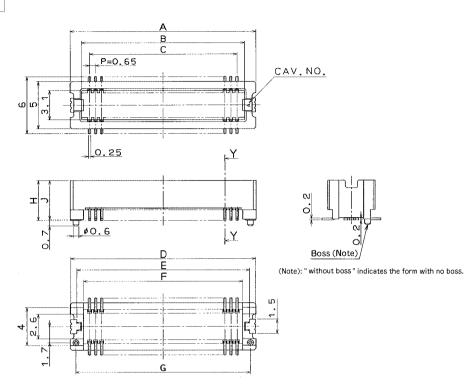
Unit: mm

Part Number	CL No.	Number of Contacts	Α	В	С	D	Е	F	G	Н	J	Remarks	RoHS
DF15 (3.2)-20DP-0.65V(56)	677-0082-0-56	20	9.85	7.45	5.85	9.65	8.45	7.05	8.65				
DF15 (3.2)-30DP-0.65V(56)	677-0083-2-56	30	13.1	10.7	9.1	12.9	11.7	10.3	11.9	3.2	3.1	With metal fitting With boss	YES
DF15 (3.2)-40DP-0.65V(56)	677-0084-5-56	40	16.35	13.95	12.35	16.15	14.95	13.55	15.15	3.2	3.1		IES
DF15 (3.2)-50DP-0.65V(56)	677-0085-8-56	50	19.6	17.2	15.6	19.4	18.2	16.8	18.4				
DF15B(3.2)-20DP-0.65V(56)	677-0102-5-56	20	9.85	7.45	5.85	9.65	8.45	7.05	_				
DF15B(3.2)-30DP-0.65V(56)	677-0103-8-56	30	13.1	10.7	9.1	12.9	11.7	10.3	_	3.2	3.1	With metal fitting Without boss	YES
DF15B(3.2)-40DP-0.65V(56)	677-0104-0-56	40	16.35	13.95	12.35	16.15	14.95	13.55	_	3.2	J. 1		159
DF15B(3.2)-50DP-0.65V(56)	677-0105-3-56	50	19.6	17.2	15.6	19.4	18.2	16.8	_				

■Header With metal fitting







[Specific No.] -* *, (* *) (56) :Gold plated embossed tape packaging

Unit: mm

●Product Height: 4.2mm Product

Part Number	CL No.	Number of Contacts	Α	В	С	D	Е	F	G	Н	J	Remarks	RoHS
DF15 (4.2)-20DP-0.65V(56)	677-0122-2-56	20	9.85	7.45	5.85	9.65	8.45	7.05	8.65				
DF15 (4.2)-30DP-0.65V(56)	677-0123-5-56	30	13.1	10.7	9.1	12.9	11.7	10.3	11.9	4.0	4 4	With metal fitting	YES
DF15 (4.2)-40DP-0.65V(56)	677-0124-8-56	40	16.35	13.95	12.35	16.15	14.95	13.55	15.15	4.2	4.1	With boss	1 5
DF15 (4.2)-50DP-0.65V(56)	677-0125-0-56	50	19.6	17.2	15.6	19.4	18.2	16.8	18.4				
DF15B(4.2)-20DP-0.65V(56)	677-0142-0-56	20	9.85	7.45	5.85	9.65	8.45	7.05	_				
DF15B(4.2)-30DP-0.65V(56)	677-0143-2-56	30	13.1	10.7	9.1	12.9	11.7	10.3	_	4.2	4.1	With metal fitting	YES
DF15B(4.2)-40DP-0.65V(56)	677-0144-5-56	40	16.35	13.95	12.35	16.15	14.95	13.55	_	4.2	4.1	Without boss	150

15.6

19.4

18.2

16.8

19.6

50

17.2

●Product Height: 6.2mm Product

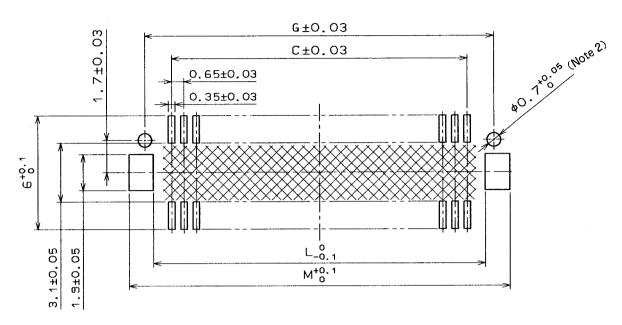
677-0145-8-56

DF15B(4.2)-50DP-0.65V(56)

● Product Height: 6.2mm Product Unit: mm													
Part Number	CL No.	Number of Contacts	Α	В	С	D	Е	F	G	Н	J	Remarks	RoHS
DF15 (6.2)-20DP-0.65V(56)	677-0162-7-56	20	9.85	7.45	5.85	9.65	8.45	7.05	8.65			With metal fitting	
DF15 (6.2)-30DP-0.65V(56)	677-0163-0-56	30	13.1	10.7	9.1	12.9	11.7	10.3	11.9	6.2	6.1		YES
DF15 (6.2)-40DP-0.65V(56)	677-0164-2-56	40	16.35	13.95	12.35	16.15	14.95	13.55	15.15			With boss	1123
DF15 (6.2)-50DP-0.65V(56)	677-0165-5-56	50	19.6	17.2	15.6	19.4	18.2	16.8	18.4				
DF15B(6.2)-20DP-0.65V(56)	677-0182-4-56	20	9.85	7.45	5.85	9.65	8.45	7.05	_			With metal fitting Without boss	
DF15B(6.2)-30DP-0.65V(56)	677-0183-7-56	30	13.1	10.7	9.1	12.9	11.7	10.3	_	6.2	6.1		YES
DF15B(6.2)-40DP-0.65V(56)	677-0184-0-56	40	16.35	13.95	12.35	16.15	14.95	13.55	_	0.2	6.1		123
DF15B(6.2)-50DP-0.65V(56)	677-0185-2-56	50	19.6	17.2	15.6	19.4	18.2	16.8	_				

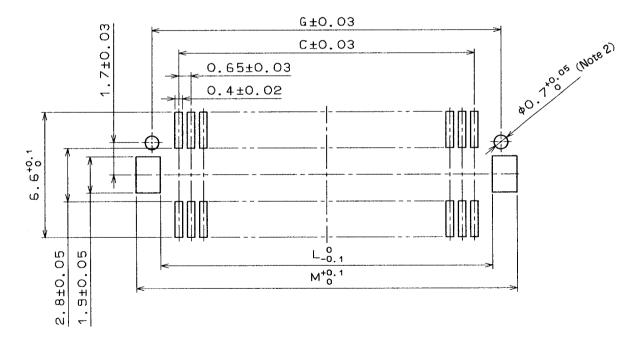
Receptacle

(Unit: mm)



Note1: XX If the pattern is included in the shaded area, and not treated with resist, it could touch the connector contact.

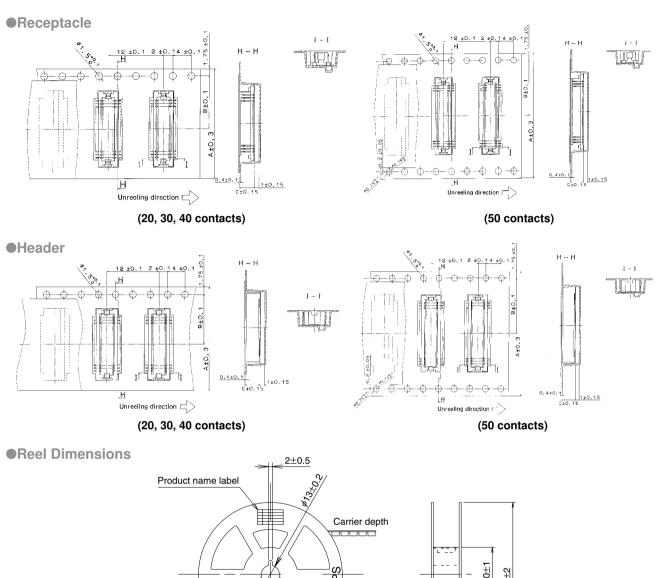
●Header (Unit: mm)



Unit: mm

Number of Contacts	С	G	L	М
20	5.85	8.65	7.85	10.25
30	9.1	11.9	11.1	13.5
40	12.35	15.15	14.35	16.75
50	15.6	18.4	17.6	20

● Embossed Carrier Tape Dimensions



•Reel Dimensions	2±0.5			
	Product name label			
	Carrier depth	_	 - − − − − − − − − − − − − − − − − − − −	φΕ±2
		2±0.5	 D_{0}^{+2}	

 ٠.		
	nn	

Connector	Α	В	С	D	Е	Connector	Α	В	С	D	Е
DF15#(0.8)-20DS-0.65V	16	7.5	3.3	17.5		DF15#(3.2)-20DP-0.65V	16	7.5	3.5	17.5	- 330
DF15#(0.8)-30DS-0.65V	24	11.5	3.3	25.5	330	DF15#(3.2)-30DP-0.65V	24	11.5	3.5	25.5	
DF15#(0.8)-40DS-0.65V	24	11.5	3.3	25.5		DF15#(3.2)-40DP-0.65V	24	11.5	3.5	25.5	
DF15#(0.8)-50DS-0.65V	32	14.2	3.3	33.5		DF15#(3.2)-50DP-0.65V	32	14.5	3.5	33.5	
DF15#(1.8)-20DS-0.65V	16	7.5	4.3	17.5		DF15#(4.2)-20DP-0.65V	16	7.5	4.5	17.5	
DF15#(1.8)-30DS-0.65V	24	11.5	4.3	25.5	DF15#(4.2)-30DP-0.65V	24	11.5	4.5	25.5		
DF15#(1.8)-40DS-0.65V	24	11.5	4.3	25.5		DF15#(4.2)-40DP-0.65V	24	11.5	4.5	25.5	
DF15#(1.8)-50DS-0.65V	32	14.2	4.3	33.5		DF15#(4.2)-50DP-0.65V	32	14.5	4.5	33.5	
						DF15#(6.2)-20DP-0.65V	16	7.5	6.5	17.5	
						DF15#(6.2)-30DP-0.65V	24	11.5	6.5	25.5	200
						DF15#(6.2)-40DP-0.65V	24	11.5	6.5	25.5	380
						DF15#(6.2)-50DP-0.65V	32	14.5	6.5	33.5	

Precautions

