

Chipsmall Limited consists of a professional team with an average of over 10 year of expertise in the distribution of electronic components. Based in Hongkong, we have already established firm and mutual-benefit business relationships with customers from, Europe, America and south Asia, supplying obsolete and hard-to-find components to meet their specific needs.

With the principle of "Quality Parts, Customers Priority, Honest Operation, and Considerate Service", our business mainly focus on the distribution of electronic components. Line cards we deal with include Microchip, ALPS, ROHM, Xilinx, Pulse, ON, Everlight and Freescale. Main products comprise IC, Modules, Potentiometer, IC Socket, Relay, Connector. Our parts cover such applications as commercial, industrial, and automotives areas.

We are looking forward to setting up business relationship with you and hope to provide you with the best service and solution. Let us make a better world for our industry!



Contact us

Tel: +86-755-8981 8866 Fax: +86-755-8427 6832

Email & Skype: info@chipsmall.com Web: www.chipsmall.com

Address: A1208, Overseas Decoration Building, #122 Zhenhua RD., Futian, Shenzhen, China




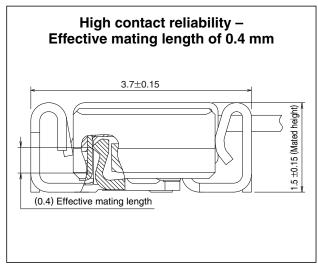




0.3 mm Pitch, 1.5 mm Mated Height, Board- to-Fine Coaxial Cable Connectors

DF38 Series





■Features

1. Small mated height and board occupied space

Small pitch (0.3mm) and mated height (1.5mm) allows use in space-restricted areas.

Plug's height of 1.3mm and width of 2.38mm allow its passage through narrow openings in smalldiameter hinge applications.

2. Enhanced shielding and ground connections Metal shells on the plug and receptacle connect to each other with a reliable multi-point ground

contacts, assuring reliable ground connection and EMC protection.

3. Reliable lock

Fully mated condition is assured with reliable locks at 4 locations, confirming it with a distinct tactile click.

4. Reliable electrical and mechanical connection

Despite its small mated height, unique contact configuration assures highly reliable connection, with effective mating length of 0.4mm.

5. Solder wicking prevention

Nickel barriers prevent solder wicking in the critical contact areas.

6. Durable plug construction

Formed metal shells on the top and side surfaces form a strong and rigid assembly.

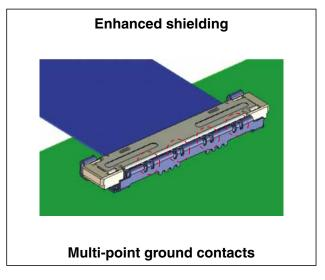
7. RoHS, Halogen-free*

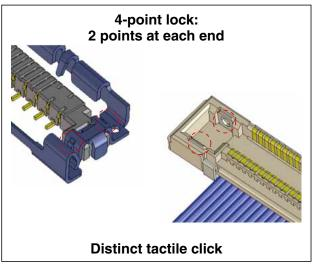
*As defined by IEC61249-2-21

Br-900 ppm maximum, Cl-900 ppm maximum, Cl+Br combined-1,500 ppm maximum

■Connector for conductivity tests

We have a line-up of connectors for inspection, usable for electrical testing of both plug and receptacle connectors.





■Specifications

Ratings	Current rating	AWG #42: 0.15 A Wire size AWG #44: 0.1 A (Note.3) AWG #46: 0.1 A	Operating temperature range Operating humidity range	-35 to +85°C (Note 1) RH 20% to 80%
	Voltage rating	30 V AC	Storage temperature range	-10 to +60°C (Note 2)
	voitage rating	30 V AC	Storage humidity range	RH 40% to 70% (Note 2)

Item	Specification	Conditions
1.Insulation resistance	50MΩ min	100V DC
2.Withstanding voltage	No flashover or insulation breakdown	100 V AC / 1 minute
3.Contact resistance	Signal: 80mΩ max., Ground: 80mΩ max.	100mA (DC or 1,000Hz)
4.Vibration	No electrical discontinuity of 1 μs or longer	Frequency: 10 to 55 Hz, single amplitude of 0.75 mm, 3 directions, 2 hours
5.Humidity	Contact resistance (change from initial value) 50 m Ω max. Insulation resistance: 25 M Ω min.	96 hours at of 40 \pm 2°C, and humidity of 90 to 95%
6.Temperature cycle	Contact resistance (change from initial value) 50 m Ω max. Insulation resistance: 50 M Ω min.	-55° C → 5 to 35°C → 85°C → 5 to 35°C Time: 30 min. → 2 to 3 min. → 30 min. → 2 to 3 min. 5 cycles
7.Durability	Contact resistance (change from initial value) 50 m Ω max.	30 cycles
8.Resistance to soldering heat	No deformation of affecting performance	Reflow: At the recommended temperature profile Manual soldering: 350°C for 3 seconds

- Note 1: Includes temperature rise caused by current flow.
- Note 2: The term "storage" refers to products stored for a long period prior to mounting and use.

The operating temperature and humidity range covers the non-conducting condition of connectors after board mounting and the temporary storage conditions of transportation, etc.

Note 3: With only the connector portion at an elevated temperature level, the rated current value is set.

■Material

Product	Part	Material	Finish	Remarks
	Insulator	LCP	Color: Black	UL94-V0
Decented	Contacts	Discontinuity	Gold plating	
Receptacle	Metal cover Pnospnor bi	Phosphor bronze	Tin plating	
	Vacuum cap	Polyamide	Color: Black	UL94-HB
	Insulator	LCP	Color: Natural, Black	UL94-V0
Plug	Contacts	Discontinuity	Gold plating	
	Metal cover	Phosphor bronze	Tin plating	

■Ordering information

●Connector

$$\frac{\mathsf{DF}}{\bullet} \ \frac{38}{@} \ \frac{\mathsf{A}}{\$} \ \frac{\mathsf{J}}{\bullet} - \frac{*}{\$} \ \frac{\mathsf{S}}{\$} - \underbrace{0.3}_{\$} \ \frac{\mathsf{V}}{\$} \ \frac{(**)}{\$}$$

$$\frac{\mathsf{DF}}{\bullet} \ \frac{38}{@} \ \frac{\mathsf{J}}{\bullet} - \frac{*}{\$} \ \frac{\mathsf{P}}{\$} - \frac{\mathsf{SHL}}{\$}$$

1 Series name : DF	6 Connector type
2 Series No. : 38	S : Receptacle
Insulator typestyle	P : Plug
Receptacle A : Standard	Contact pitch : 0.3mm
Plug Blank : Standard	Termination type
4 Connector style	V : Straight SMT
Receptacle/Shell	SD : Fine coaxial cable plug
J : Receptacle for conductivity tests	9 Packaging
Blank : Standard	(51): Embossed tape packaging
S Number of positions: 30, 32, 40	Installation item (separate)
	SHL : Metal cover

■Combinations

Standard use

Note: The product specification of the above combination is shown on page 2.

Receptacle conductivity test

Note: This harness item is only usable for the receptacle test.

For the product specification of the above combination, please contact our sales department.


Plug conductivity test

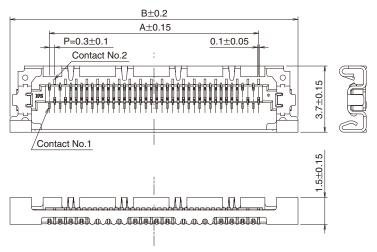
Note: This harness item is only usable for the plug test.

For the product specification of the above combination, please contact our sales department.

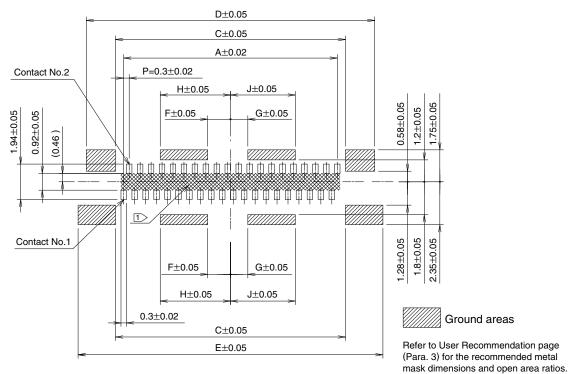
*: ASSY means a harness item.

■Receptacles





■Recommended PCB mounting pattern



Note 1: Area indicated must be free of conductive traces or the conductive traces must be covered by resist film.

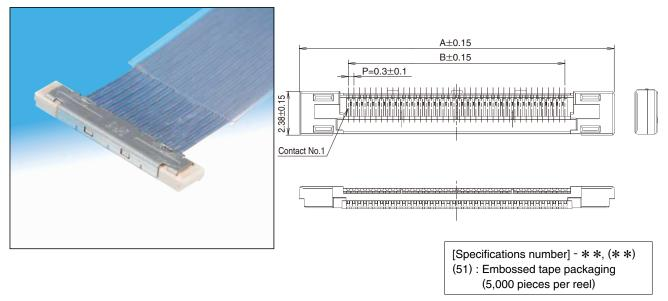
[Specifications number] - * *, (* *) (51): Embossed tape packaging (5,000 pieces per reel)

All dimensions: mm

Part Number	CL No.	Number of Contacts	Α	В	С	D	Е	F	G	Η	J
DF38A-30S-0.3V(**)	662-4505-4-**	30	8.7	13.1	9.6	12.8	13.7	0.95	1.25	2.95	3.25
DF38A-32S-0.3V(**)	662-4028-7-**	32	9.3	13.7	10.2	13.4	14.3	1.25	0.95	3.25	2.95
DF38A-40S-0.3V(**)	662-4501-3-**	40	11.7	16.1	12.6	15.8	16.7	1.25	0.95	3.85	3.55

Note 1: Tape and reel packaging (5,000 pieces/reel). Order by number of reels.

■Plug - separate metal cover required



All dimensions: mm

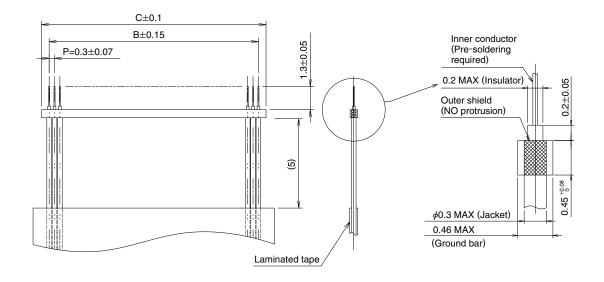
Part Number	CL No.	Number of Contacts	А	В	С
DF38B-30P-0.3SD(**)	662-4515-8-**	30	14.0	8.7	9.55
DF38-32P-0.3SD(**)	662-4027-4-**	32	14.6	9.3	10.15
DF38-40P-0.3SD(**)	662-4502-6-**	40	17.0	11.7	12.55

Note 1: Tape and reel packaging (5,000 pieces/reel).

Order by number of reels.

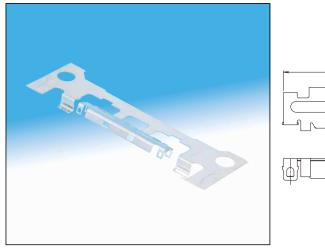
Note 2: The metal cover is required for fine coaxial cable termination.

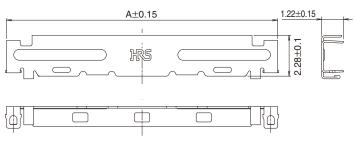
■Recommended Fine Coaxial Cable Preparation



Note 1: Contact Hirose for Termination Procedures.

■Metal cover - Required for assembly of the Plug





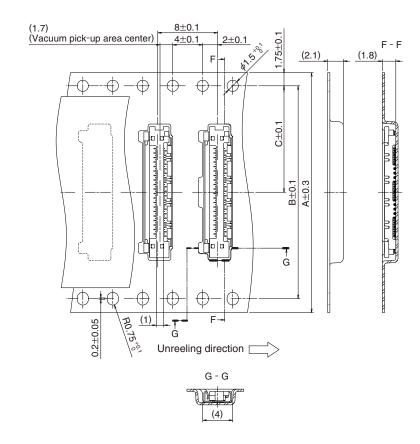
All dimensions: mm

Part Number	CL No.	Number of Contacts	Α
DF38-30P-SHL	662-4507-0	30	12.15
DF38-32P-SHL	662-4029-0	32	12.75
DF38-40P-SHL	662-4503-9	40	15.15

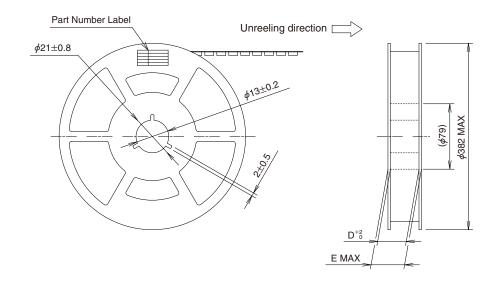
Note 1: Reel packaging (10,000 pieces/reel). Order by number of reels.

■Embossed Carrier Tape Dimensions (JIS C 0806)

● Receptacle



●Reel Dimensions

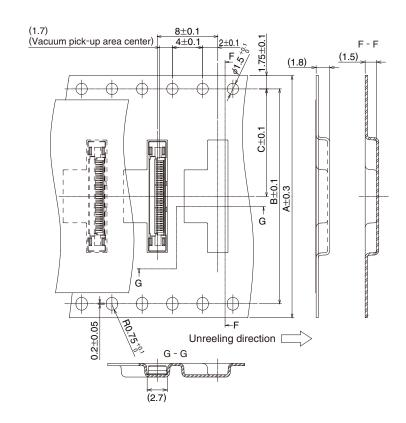


All dimensions: mm

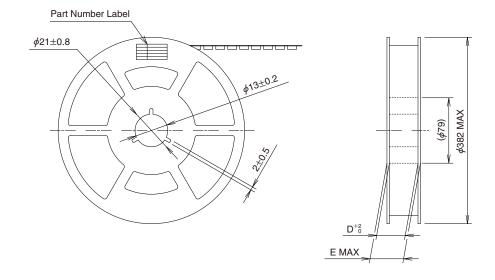
Part Number	CL No.	Number of Contacts	Α	В	С	D	Е
DF38A-30S-0.3V(51)	662-4505-4-51	30	32	28.4	14.2	32.4	38.4
DF38A-32S-0.3V(51)	662-4028-7-51	32	32	28.4	14.2	32.4	38.4
DF38A-40S-0.3V(51)	662-4501-3-51	40	32	28.4	14.2	32.4	38.4

■Embossed Carrier Tape Dimensions (JIS C 0806)

●Plug



●Reel Dimensions



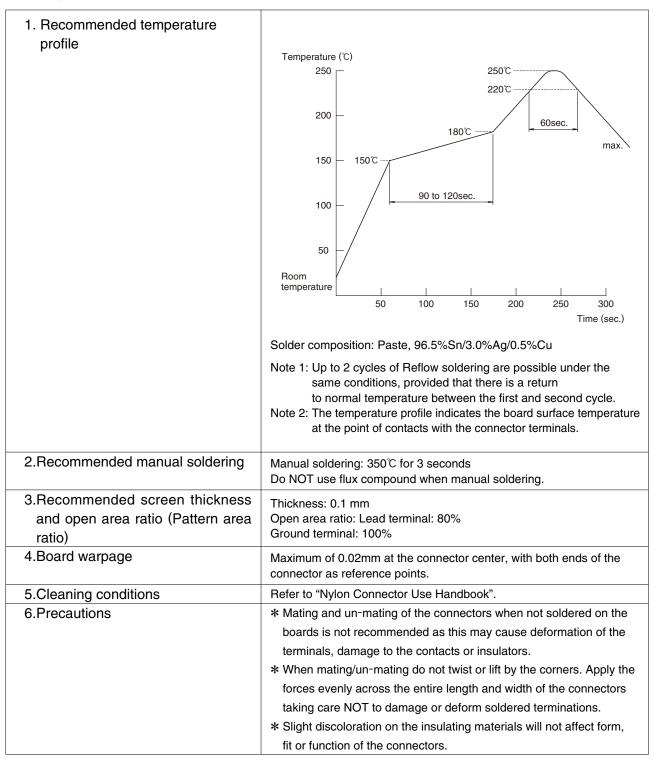
All dimensions: mm

Part Number	CL No.	Number of Contacts	Α	В	С	D	Е
DF38-30P-0.3SD(51)	662-4506-7-51	30	32	28.4	14.2	32.4	38.4
DF38-32P-0.3SD(51)	662-4027-4-51	32	32	28.4	14.2	32.4	38.4
DF38-40P-0.3SD(51)	662-4502-6-51	40	32	28.4	14.2	32.4	38.4

■Extraction tool

For details about the extraction tool, please contact your Hirose sales representative.

■Usage Recommendations



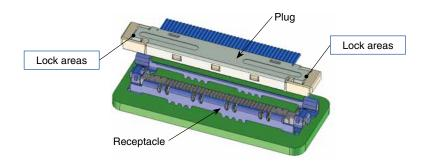
■Precautions

Precautions

■Mating

Mate the plug with the receptacle by pressing straight against the entire plug surface.

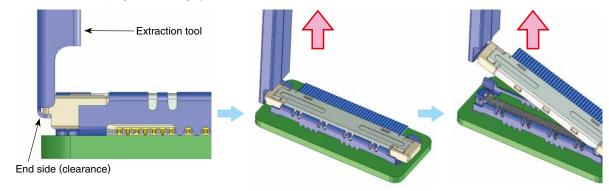
Do NOT un-mate the plug while holding by the terminated cable.



■Un-mating

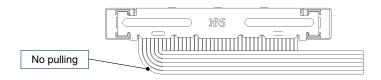
Use a dedicated extraction tool to un-mate the plug. Insert the tool under either end of the plug (clearance) and pull straight up as illustrated

Do NOT un-mate the plug while holding by the terminated cable.



■Routing of the fine coaxial cable after termination

Allow sufficient clearance between the plug and the fine coaxial cable to avoid sharp bend, excessive twist or pull forces applied to the connector.



■Other

- \cdot Do NOT mate / un-mate the connectors when receptacle is not mounted on the board.
- · Different production lots may exhibit different shades of the insulator materials. No affect on form, fit or function of the connectors.
- \cdot Rework of the soldered terminations on the board-mounted receptacles is not possible.
- \cdot Sides of the metal cover protrude over the termination areas.
- · Do not mate / un-mate the connectors when receptacle is not mounted on the board.

MEMO:

USA:

HIROSE ELECTRIC (U.S.A.), INC. Headquarters

2688 Westhills Court. Simi Vallev. CA 93065-6235

Phone: +1-805-522-7958 Fax: +1-805-522-3217 http://www.hiroseusa.com

THE NETHERLANDS: HIROSE ELECTRIC EUROPE B.V.

Hogehillweg #8 1101 CC Amsterdam Z-0

Phone: +31-20-6557460 Fax: +31-20-6557469 http://www.hiroseeurope.com

CHINA:

HIROSE ELECTRIC TRADING (SHANGHAI) CO., LTD.

1601, Henderson Metropolitan, NO.300, East Nanjing Road, Huangpu District, Shanghai, China 200001

Phone: +86-21-6391-3355 Fax: +86-21-6391-3335 http://www.hirose-china.com.cn

HONG KONG:

HIROSE ELECTRIC HONGKONG TRADING CO., LTD.

Room 1001, West Wing, Tsim Sha Tsui Centre, 66 Mody Road, Tsim Sha Tsui East, Kowloon, Hong Kong

Phone: +852-2803-5338 Fax: +852-2591-6560

http://www.hirose-hongkong.com.hk

SINGAPORE:

HIROSE ELECTRIC SINGAPORE PTE. LTD.

10 Anson Road #26-1 International Plaza 079903

Phone: +65-6324-6113 Fax: +65-6324-6123

http://www.hirose-singapore.com.sg

ΜΔΙ ΔΥ SIΔ:

HIROSE ELECTRIC SINGAPORE PTE. LTD (Representative office)

1-10-07, Suntech @ Penang Cybercity (1164), Lintang Mayang Pasir 3,11950, Bayan Baru, Penang, Malaysia.

Phone: +604-619-2564 Fax: +604-619-2574 http://www.hirose.com/sg/

USA:

HIROSE ELECTRIC (U.S.A.), INC. San Jose Office

3255 Scott Boulevard, Building 7, Suite 101

Santa Clara, CA 95054 Phone: +1-408-253-9640 Fax: +1-408-253-9641 http://www.hiroseusa.com

GERMANY:

HIROSE ELECTRIC EUROPE B.V. German Branch

Herzog-Carl-Strasse 4 D-73760 Ostfildern

(Scharnhauser Park) Phone: +49-711-4560-02-1 Fax: +49-711-4560-02-299 http://www.hirose.de

CHINA:

HIROSE ELECTRIC TRADING (SHANGHAI) CO., LTD. Beijing Branch

A1001, Ocean International Center, Building 56# East 4th Ring Middle Road, Chao Yang District, Beijing, 100025

Phone: +86-10-5165-9332 Fax: +86-10-5908-1381 http://www.hirose-china.com.cn

TAIWAN:

HIROSE ELECTRIC TAIWAN CO., LTD.

103 8F, No.87, Zhengzhou Rd., Taipei Phone: +886-2-2555-7377

Fax: +886-2-2555-7350 http://www.hirose-taiwan.com.tw

HIROSE ELECTRIC SINGAPORE PTE. LTD. Bangalore Liaison office

Unit No.03, Ground Floor, Explorer Building International Tech Park Whitefield Road, Bangalore 560066 Karnataka, India

Phone: +65-6324-6113 Fax: +65-6324-6123

http://www.hirose-singapore.com.sg

USA:

HIROSE ELECTRIC (U.S.A.), INC. Detroit Office (Automotive)

37677 Professional Center Drive. Suite #100C

Livonia, MI 48154 Phone: +1-734-542-9963 Fax: +1-734-542-9964 http://www.hiroseusa.com

UNITED KINGDOM:

HIROSE ELECTRIC EUROPE B.V. UK Branch

22 Vincent Avenue, Crownhill Business Centre, Crownhill, Milton Keynes, MK8 0AB

Phone: +44-1908-305750 Fax: +44-1908-305768 http://www.hirose.co.uk

CHINA:

HIROSE ELECTRIC TECHNOLOGIES (SHENZHEN) CO., LTD.

Room 09-13, 19/F, Office Tower Shun Hing Square, Di Wang Commercial Centre 5002, ShenNanDong Road, ShenZhen City, Guangdong Province, 518008

Phone: +86-755-8207-0851 Fax: +86-755-8207-0873 http://www.hirose-china.com.cn

KOREA:

HIROSE KOREA CO., LTD.

1261-10, Jeoungwhang-Dong, Shihung-City,

Kyunggi-Do 429-450

Phone: +82-31-496-7000,7124 Fax: +82-31-496-7100 http://www.hirose.co.kr

HIROSE ELECTRIC SINGAPORE PTE. LTD Delhi Liaison Office

Suite No. 606 5th Floor SB Tower 1A/1 Sector 16 A Filmcity Noida 201301 Uttar Pradesh-India

Phone: +91-120-4804917 Fax: +91-120-4804949 http://www.hirose.com/sg/



HIROSE ELECTRIC CO.,LTD.

6-3, Nakagawa Chuoh-2-Chome, Tsuzuki-Ku, Yokohama-Shi 224-8540, JAPAN TEL: +81-45-620-3526 Fax: +81-45-591-3726

http://www.hirose.com

http://www.hirose-connectors.com