imall

Chipsmall Limited consists of a professional team with an average of over 10 year of expertise in the distribution of electronic components. Based in Hongkong, we have already established firm and mutual-benefit business relationships with customers from, Europe, America and south Asia, supplying obsolete and hard-to-find components to meet their specific needs.

With the principle of "Quality Parts, Customers Priority, Honest Operation, and Considerate Service", our business mainly focus on the distribution of electronic components. Line cards we deal with include Microchip, ALPS, ROHM, Xilinx, Pulse, ON, Everlight and Freescale. Main products comprise IC, Modules, Potentiometer, IC Socket, Relay, Connector. Our parts cover such applications as commercial, industrial, and automotives areas.

We are looking forward to setting up business relationship with you and hope to provide you with the best service and solution. Let us make a better world for our industry!



Contact us

Tel: +86-755-8981 8866 Fax: +86-755-8427 6832 Email & Skype: info@chipsmall.com Web: www.chipsmall.com Address: A1208, Overseas Decoration Building, #122 Zhenhua RD., Futian, Shenzhen, China



FAIRCHILD

SEMICONDUCTOR

April 1984 Revised February 2000

DM74ALS157 • DM74ALS158 Quad 1-of-2 Line Data Selector/Multiplexer

General Description

These data selectors/multiplexers contain inverters and drivers to supply full on-chip data selection to the four output gates. A separate strobe input is provided. A 4-bit word is selected from one of two sources and is routed to the four outputs. The ALS157 presents true data whereas the ALS158 presents inverted data to minimize propagation delay time.

Features

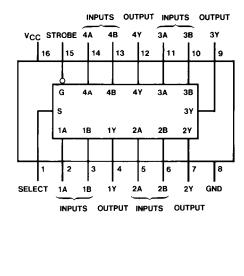
- Switching specifications at 50 pF
- \blacksquare Switching specifications guaranteed over full temperature and V_{CC} range
- Advanced oxide-isolated, ion-implanted Schottky TTL process
- Functionally and pin for pin compatible with Schottky and low power Schottky TTL counterpart
- Improved AC performance over Schottky and low power Schottky counterparts
- Expand any data input point
- Multiplex dual data buses
- General four functions of two variables (one variable is common)
- Source programmable counters

Ordering Code:

Order Number	Package Number	Package Description					
DM74ALS157M	M16A	16-Lead Small Outline Integrated Circuit (SOIC), JEDEC MS-012, 0.150 Narrow					
DM74ALS157SJ	M16D	16-Lead Small Outline Package (SOP), EIAJ TYPE II, 5.3mm Wide					
DM74ALS157N	N16E	16-Lead Plastic Dual-In-Line Package (PDIP), JEDEC MS-001, 0.300 Wide					
DM74ALS158N	N16E	16-Lead Plastic Dual-In-Line Package (PDIP), JEDEC MS-001, 0.300 Wide					

Devices also available in Tape and Reel. Specify by appending the suffix letter "X" to the ordering code.

Connection Diagram



Function Table

Inputs				Output Y			
Strobe	Select	Α	В	DM74ALS157 DM74ALS			
Н	Х	Х	Х	L	Н		
L	L	L	Х	L	Н		
L	L	Н	Х	н	L		
L	н	Х	L	L	н		
L	Н	Х	Н	н	L		

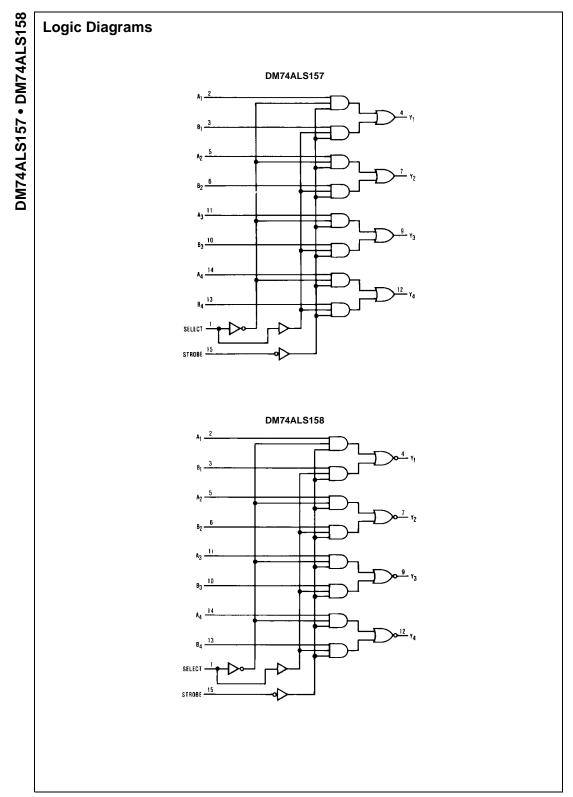
H = HIGH Level

L = LOW Level X = Don't Care

www.fairchildsemi.com

DM74ALS157 • DM74ALS158 Quad 1-of-2 Line Data Selector/Multiplexer

© 2000 Fairchild Semiconductor Corporation DS006205



www.fairchildsemi.com

2

Absolute Maximum Ratings(Note 1)

Supply Voltage	7V
Input Voltage	7V
Operating Free Air Temperature Range	0°C to +70°C
Storage Temperature Range	–65°C to +150°C

Note 1: The "Absolute Maximum Ratings" are those values beyond which the safety of the device cannot be guaranteed. The device should not be operated at these limits. The parametric values defined in the Electrical Characteristics tables are not guaranteed at the absolute maximum ratings. The "Recommended Operating Conditions" table will define the conditions for actual device operation.

Recommended Operating Conditions

Symbol	Parameter	Min	Nom	Max	Units
V _{CC}	Supply Voltage	4.5	5	5.5	V
V _{IH}	HIGH Level Input Voltage	2			V
V _{IL}	LOW Level Input Voltage			0.8	V
I _{ОН}	HIGH Level Output Current			-0.4	mA
I _{OL}	LOW Level Output Current			8	mA
T _A	Free Air Operating Temperature	0		70	°C

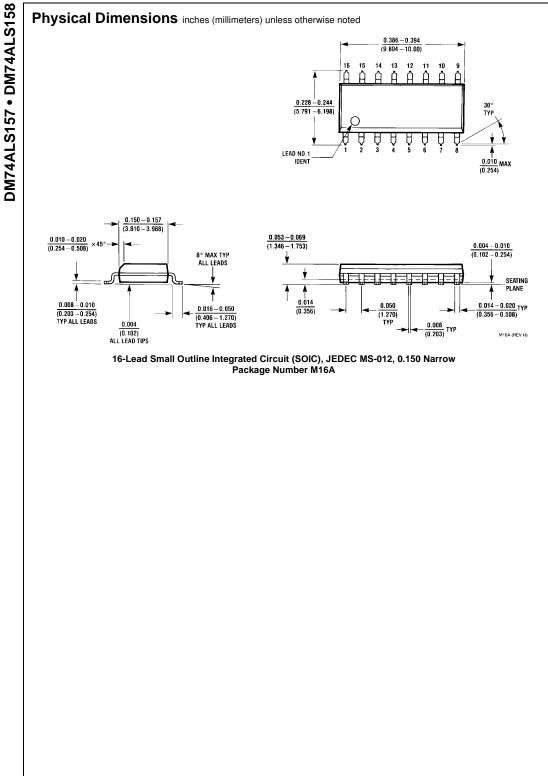
Electrical Characteristics

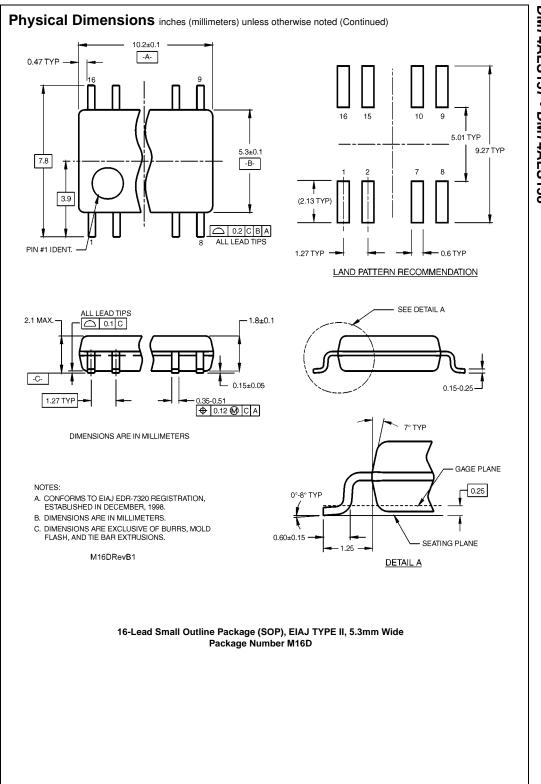
over recommended operating free air temperature range. All typical values are measured at $V_{CC} = 5V$, $T_A = 25^{\circ}C$.

Symbol	Parameter	Conditions		Min	Тур	Max	Units
V _{IK}	Input Clamp Voltage	$V_{CC} = 4.5V, I_I = -18 \text{ mA}$	$V_{CC} = 4.5V, I_{I} = -18 \text{ mA}$			-1.2	V
V _{OH}	HIGH Level Output Voltage	$I_{OH} = -0.4 \text{ mA}, V_{CC} = 4.5 \text{V}$	$I_{OH} = -0.4 \text{ mA}, V_{CC} = 4.5 \text{V to } 5.5 \text{V}$				V
V _{OL}	LOW Level	$V_{CC} = 4.5V$	I _{OL} = 4 mA		0.25	0.4	V
	Output Voltage		I _{OL} = 8 mA		0.35	0.5	V
I _I	Input Current @ Maximum Input Voltage	$V_{CC} = 5.5V, V_{IH} = 7V$	V _{CC} = 5.5V, V _{IH} = 7V			0.1	mA
IIH	HIGH Level Input Current	$V_{CC} = 5.5V, V_{IH} = 2.7V$	$V_{CC} = 5.5V, V_{IH} = 2.7V$			20	μΑ
IIL	LOW Level Input Current	$V_{CC} = 5.5V, V_{IL} = 0.4V$	$V_{CC} = 5.5V, V_{IL} = 0.4V$			-0.1	mA
I _O	Output Drive Current	$V_{CC} = 5.5V$	V _O = 2.25V	-30		-112	mA
I _{CC}	Supply Current	$V_{CC} = 5.5V$	DM74ALS157		6	11	mA
		All Inputs = 4.5V	DM74ALS158		5	10	mA

Switching Characteristics

Symbol	Parameter	From (Input)	Conditions	DM74ALS157		DM74ALS158		Units
		To (Output)		Min	Max	Min	Max	Units
t _{PLH}	Propagation Delay Time	Data to Y	$V_{CC} = 4.5V$ to 5.5V	3	14	3	15	ns
	LOW-to-HIGH Level Output		$C_L = 50 \text{ pF}$	3	14	3	15	ns
t _{PHL}	Propagation Delay Time		$R_L = 500\Omega$	2	12	1	8	
	HIGH-to-LOW Level Output			2	12	I	0	ns
t _{PLH}	Propagation Delay Time	Strobe to Y		6	20	5	18	ns
	LOW-to-HIGH Level Output			U	20	5	10	115
t _{PHL}	Propagation Delay Time			4	13	5	18	ns
	HIGH-to-LOW Level Output			4	15	5	10	115
t _{PLH}	Propagation Delay Time	Select to Y		7	24	5	19	ns
	LOW-to-HIGH Level Output				24	5	19	115
t _{PHL}	Propagation Delay Time			4	14	5	18	ns
	HIGH-to-LOW Level Output			4	14	5	10	115





DM74ALS157 • DM74ALS158

