imall

Chipsmall Limited consists of a professional team with an average of over 10 year of expertise in the distribution of electronic components. Based in Hongkong, we have already established firm and mutual-benefit business relationships with customers from, Europe, America and south Asia, supplying obsolete and hard-to-find components to meet their specific needs.

With the principle of "Quality Parts, Customers Priority, Honest Operation, and Considerate Service", our business mainly focus on the distribution of electronic components. Line cards we deal with include Microchip, ALPS, ROHM, Xilinx, Pulse, ON, Everlight and Freescale. Main products comprise IC, Modules, Potentiometer, IC Socket, Relay, Connector. Our parts cover such applications as commercial, industrial, and automotives areas.

We are looking forward to setting up business relationship with you and hope to provide you with the best service and solution. Let us make a better world for our industry!



Contact us

Tel: +86-755-8981 8866 Fax: +86-755-8427 6832 Email & Skype: info@chipsmall.com Web: www.chipsmall.com Address: A1208, Overseas Decoration Building, #122 Zhenhua RD., Futian, Shenzhen, China



Revised February 2000

FAIRCHILD

SEMICONDUCTOR

DM74ALS273 Octal D-Type Edge-Triggered Flip-Flop with Clear

General Description

These monolithic, positive-edge-triggered flip-flops utilize TTL circuitry to implement D-type flip-flop logic with a direct clear input.

Information at the D inputs meeting the setup requirements is transferred to the Q outputs on the positive-going edge of the clock pulse. Clock triggering occurs at a particular voltage level and is not directly related to the transition time of the positive-going pulse. When the clock input is at either the HIGH or LOW level, the D input signal has no effect at the output.

Features

- Switching specifications at 50 pF
- Switching specifications guaranteed over full temperature and $V_{CC}\xspace$ range

April 1984

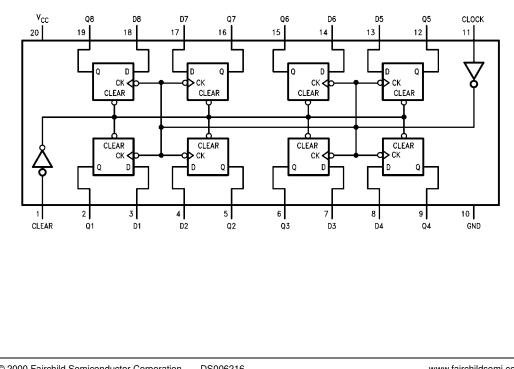
- Buffer-type outputs and improved AC offer significant advantage over DM74LS273.
- Advanced oxide-isolated, ion-implanted Schottky TTL process
- Functionally with and pin-for-pin compatible DM74LS273.

Ordering Code:

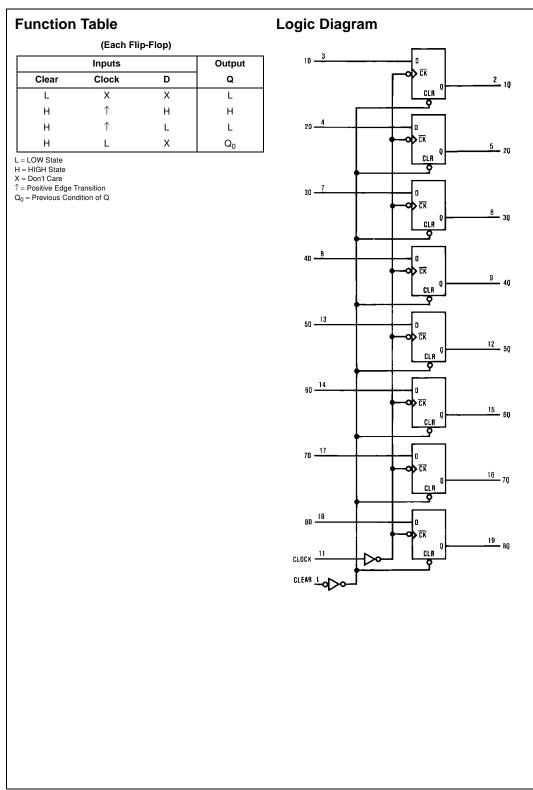
Order Number	Package Number	Package Description
DM74ALS273WM	M20B	20-Lead Small Outline Integrated Circuit (SOIC), JEDEC MS-013, 0.300 Wide
DM74ALS273SJ	M20D	20-Lead Small Outline Package (SOP), EIAJ TYPE II, 5.3mm Wide
DM74ALS273MSA	MSA20	20-Lead Shrink Small Outline Package (SSOP), EIAJ TYPE II, 5.3mm Wide
DM74ALS273N	N20A	20-Lead Plastic Dual-In-Line Package (PDIP), JEDEC MS-001, 0.300 Wide

Devices also available in Tape and Reel. Specify by appending the suffix letter "X" to the ordering code.

Connection Diagram







Absolute Maximum Ratings(Note 1)

Supply Voltage	7V
Input Voltage	7V
Operating Free Air Temperature Range	$0^{\circ}C$ to $+70^{\circ}C$
Storage Temperature Range	–65°C to +150°C
Typical θ _{JA}	
N Package	60.0°C/W
M Package	79.0°C/W

Note 1: The "Absolute Maximum Ratings" are those values beyond which the safety of the device cannot be guaranteed. The device should not be operated at these limits. The parametric values defined in the Electrical Characteristics tables are not guaranteed at the absolute maximum ratings. The "Recommended Operating Conditions" table will define the conditions for actual device operation.

Recommended Operating Conditions

Symbol	Parameter	Min	Nom	Max	Units
V _{CC}	Supply Voltage	4.5	5	5.5	V
V _{IH}	HIGH Level Input Voltage	2			V
V _{IL}	LOW Level Input Voltage			0.8	V
I _{ОН}	HIGH Level Output Current			-2.6	mA
I _{OL}	LOW Level Output Current			24	mA
f _{CLK}	Clock Frequency	0		35	MHz
t _{W(CLK)}	Width of Clock Pulse HIG	H 14			ns
	LOV	V 14			ns
t _W	Width of Clear Pulse LOV	V 10			ns
t _{SU}	Data Setup Time (Note 2)	10↑			ns
	Clea	ar Inactive 15↑			115
t _H	Data Hold Time	0↑			ns
T _A	Free Air Operating Temperature	0		70	°C

Note 2: The (1) arrow indicates the positive edge of the Clock is used for reference.

Electrical Characteristics

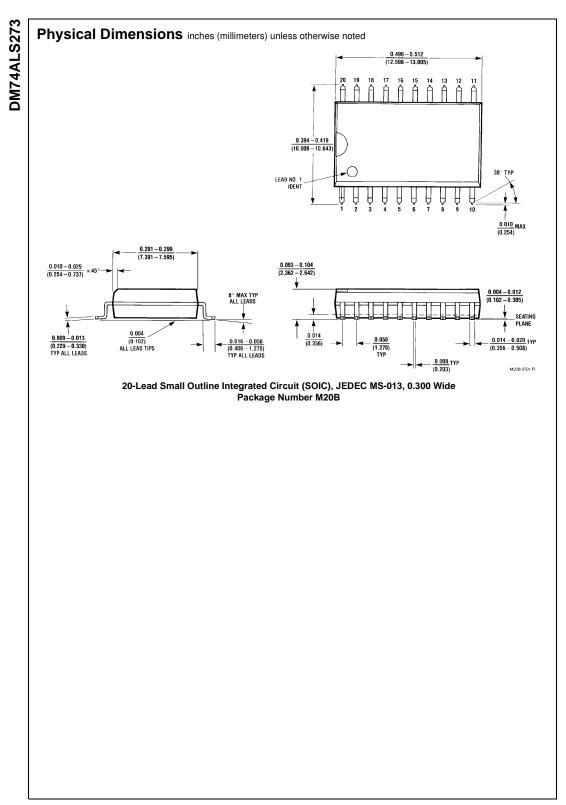
over recommended operating free air temperature range. All typical values are measured at $V_{CC} = 5V$, $T_A = 25^{\circ}C$.

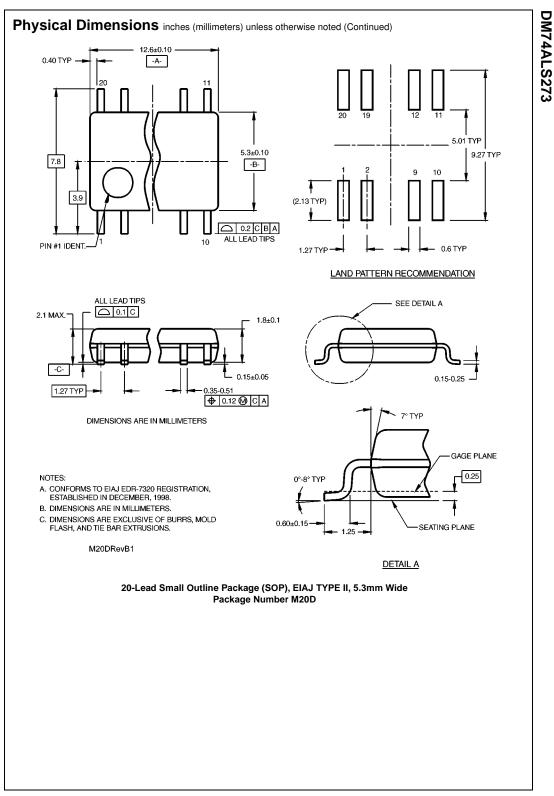
Symbol	Parameter	Conditions		Min	Тур	Max	Units
V _{IK}	Input Clamp Voltage	$V_{CC} = 4.5V$, $I_I = -18 \text{ mA}$				-1.5	V
V _{OH}	HIGH Level	$V_{CC} = 4.5V$	$I_{OH} = -2.6 \text{ mA}$	2.4	3.3		V
	Output Voltage	$V_{CC} = 4.5V$ to $5.5V$	$I_{OH} = -400 \ \mu A$	V _{CC} – 2			V
OL	LOW Level	$V_{CC} = 4.5V$	I _{OL} = 12 mA		0.25	0.4	V
	Output Voltage		$I_{OL} = 24 \text{ mA}$		0.35	0.5	V
l _l	Input Current @ Maximum Input Voltage	$V_{CC} = 5.5V, V_{IH} = 7V$				0.1	mA
IIH	HIGH Level Input Current	$V_{CC} = 5.5 V$, $V_{IH} = 2.7 V$				20	μΑ
IIL	LOW Level Input Current	$V_{CC} = 5.5 V, V_{IL} = 0.4 V$				-0.2	mA
I _O	Output Drive Current	$V_{CC} = 5.5V$	$V_0 = 2.25V$	-30		-112	mA
I _{CC}	Supply Current	$V_{CC} = 5.5V$	Outputs HIGH		11	20	mA
		Outputs OPEN	Outputs LOW		19	29	mA

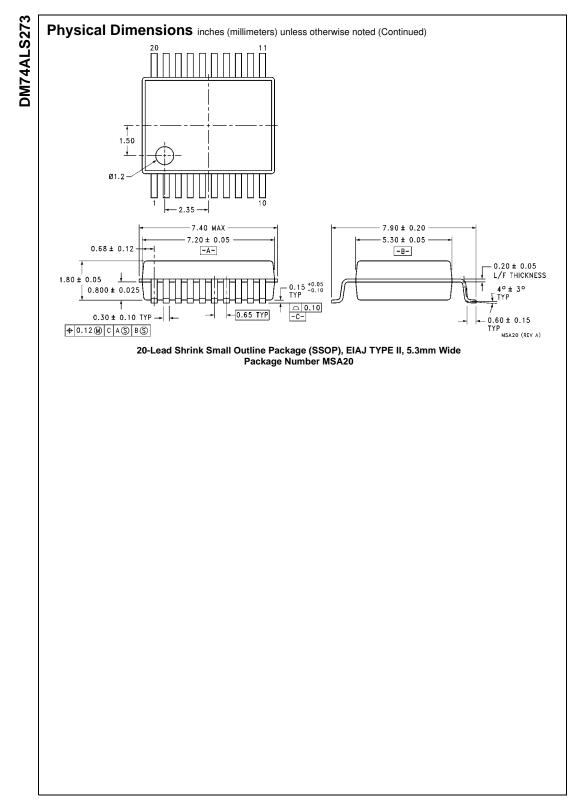
Switching Characteristics

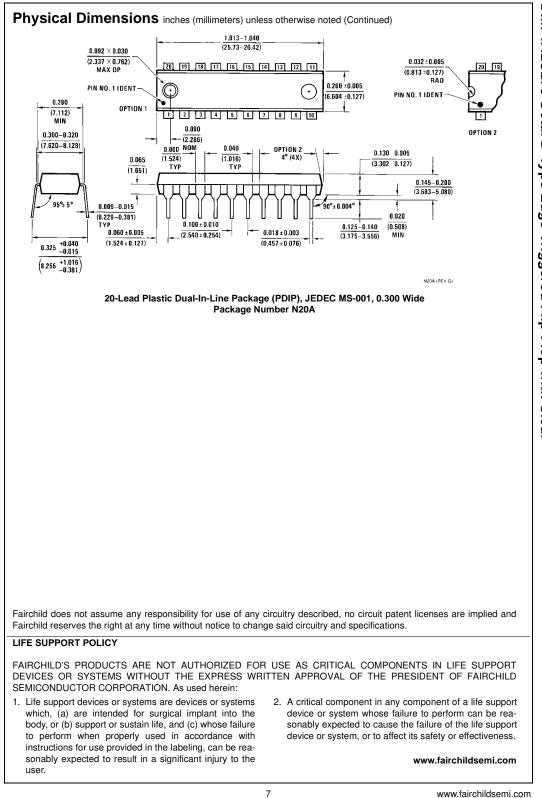
Symbol	Parameter	Conditions	From	То	Min	Max	Units
f _{MAX}	Maximum Clock Frequency	V _{CC} = 4.5V to 5.5V			35		MHz
t _{PHL}	Propagation Delay Time HIGH-to-LOW Level Output	$R_{L} = 500\Omega$ $C_{L} = 50 \text{ pF}$	Clear	Any Q	4	18	ns
t _{PLH}	Propagation Delay Time LOW-to-HIGH Level Output		Clock	Any Q	2	12	ns
t _{PHL}	Propagation Delay Time HIGH-to-LOW Level Output		Clock	Any Q	3	15	ns

DM74ALS273









DM74ALS273 Octal D-Type Edge-Triggered Flip-Flop with Clear