imall

Chipsmall Limited consists of a professional team with an average of over 10 year of expertise in the distribution of electronic components. Based in Hongkong, we have already established firm and mutual-benefit business relationships with customers from, Europe, America and south Asia, supplying obsolete and hard-to-find components to meet their specific needs.

With the principle of "Quality Parts, Customers Priority, Honest Operation, and Considerate Service", our business mainly focus on the distribution of electronic components. Line cards we deal with include Microchip, ALPS, ROHM, Xilinx, Pulse, ON, Everlight and Freescale. Main products comprise IC, Modules, Potentiometer, IC Socket, Relay, Connector. Our parts cover such applications as commercial, industrial, and automotives areas.

We are looking forward to setting up business relationship with you and hope to provide you with the best service and solution. Let us make a better world for our industry!



Contact us

Tel: +86-755-8981 8866 Fax: +86-755-8427 6832 Email & Skype: info@chipsmall.com Web: www.chipsmall.com Address: A1208, Overseas Decoration Building, #122 Zhenhua RD., Futian, Shenzhen, China



October 1986 Revised March 2000

DM74AS1032A Quadruple 2-Input OR Driver

FAIRCHILD

SEMICONDUCTOR

DM74AS1032A Quadruple 2-Input OR Driver

General Description

This device contains four independent 2-input drivers, each of which performs the logic OR function. Each driver has increased output drive capability to allow the driving of high capacitive loads.

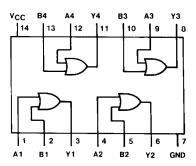
Features

- Switching specifications at 50 pF
- Switching specifications guaranteed over full temperature and V_{CC} range
- Advanced oxide-isolated, ion-implanted Schottky TTL process
- Improved line receiving characteristics

Ordering Code:

Order Number	Package Number	Package Description		
DM74AS1032AM	M14A	14-Lead Small Outline Integrated Circuit (SOIC), JEDEC MS-012, 0.150 Narrow		
DM74AS1032AN	N14A	14-Lead Plastic Dual-In-Line Package (PDIP), JEDEC MS-001, 0.300 Wide		
Devices also available in Tape and Reel. Specify by appending the suffix letter "X" to the ordering code.				

Connection Diagram



Function Table

		$\bm{Y}=\bm{A}+\bm{B}$		
[Inp	Output		
ĺ	Α	В	Y	
ĺ	L	L	L	
	н	Х	Н	
	х	Н	Н	

L = LOW Logic Level

H = HIGH Logic Level X = Either LOW or HIGH Logic Level

© 2000 Fairchild Semiconductor Corporation DS006340

Absolute Maximum Ratings(Note 1)

7V
7V
0°C to +70°C
-65°C to +150°C
76.0°C/W
106.0°C/W

Note 1: The "Absolute Maximum Ratings" are those values beyond which the safety of the device cannot be guaranteed. The device should not be operated at these limits. The parametric values defined in the Electrical Characteristics tables are not guaranteed at the absolute maximum ratings. The "Recommended Operating Conditions" table will define the conditions for actual device operation.

Recommended Operating Conditions

Symbol	Parameter	Min	Nom	Max	Units
V _{CC}	Supply Voltage	4.5	5	5.5	V
V _{IH}	HIGH Level Input Voltage	2			V
V _{IL}	LOW Level Input Voltage			0.8	V
он	HIGH Level Output Current			-48	mA
OL	LOW Level Output Current			48	mA
T _A	Free Air Operating Temperature	0		70	°C

Electrical Characteristics

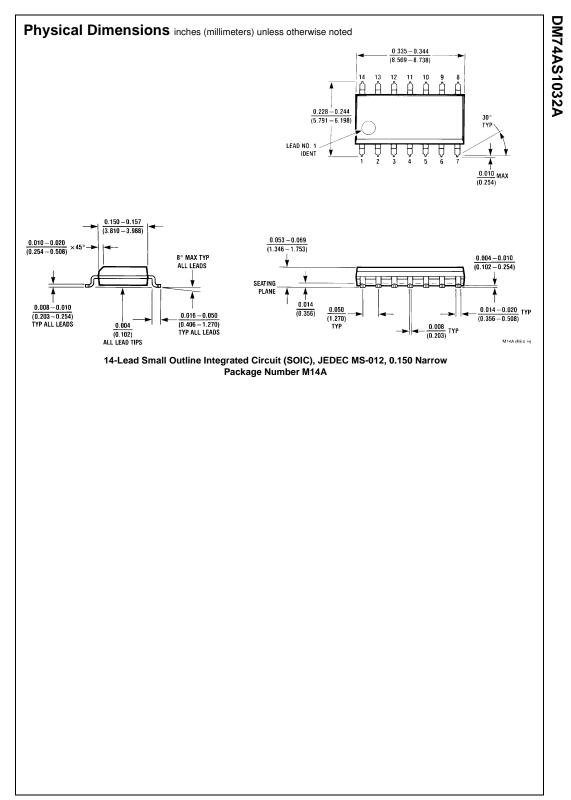
over recommended operating free air temperature range. All typical values are measured at $V_{CC} = 5V$, $T_A = 25^{\circ}C$.


Symbol	Parameter	Conditions		Min	Тур	Max	Units
VIK Input Clamp Voltage		$V_{CC} = 4.5V, I_I = -18 \text{ mA}$		1		-1.2	V
V _{OH}	HIGH Level	$V_{CC} = 4.5V$	$I_{OH} = -3 \text{ mA}$	2.4	3.2		V
	Output Voltage	$V_{IH} = 2V$	I _{OH} = Max	2			V
		$I_{OH} = -2 \text{ mA}$	$V_{CC} = 4.5V$ to $5.5V$	$V_{CC} - 2$			V
V _{OL}	LOW Level	$V_{CC} = 4.5 V, \ V_{IH} = 0.8 V$	•		0.35	0.5	V
	Output Voltage	I _{OL} = Max			0.35		
l _l	Input Current @ Max Input Voltage	$V_{CC} = 5.5V, V_{IH} = 7V$				0.1	mA
I _{IH}	HIGH Level Input Current	$V_{CC} = 5.5V, V_{IH} = 2.7V$				20	μA
I _{IL}	LOW Level Input Current	$V_{CC} = 5.5V, V_{IL} = 0.4V$				-0.5	mA
I _O	Output Drive Current	$V_{CC} = 5.5V, V_{O} = 2.25V$		-50	-135	-200	mA
I _{CCH}	Supply Current	Outputs HIGH, $V_{CC} = 5.5V$, $V_I = 4.5V$			7.7	11.5	mA
I _{CCL}	Supply Current	Outputs LOW, $V_{CC} = 5.5V$, $V_I = 0V$			14.7	24	mA

Switching Characteristics

Symbol	Parameter	Conditions	Min	Max	Units
t _{PLH}	Propagation Delay Time	V _{CC} = 4.5V to 5.5V	1	6.3	ns
	LOW-to-HIGH Level Output	$R_L = 500\Omega$			
t _{PHL}	Propagation Delay Time	C _L = 50 pF		6.3	
	HIGH-to-LOW Level Output		I	0.0	ns

www.fairchildsemi.com





www.fairchildsemi.com