

Chipsmall Limited consists of a professional team with an average of over 10 year of expertise in the distribution of electronic components. Based in Hongkong, we have already established firm and mutual-benefit business relationships with customers from, Europe, America and south Asia, supplying obsolete and hard-to-find components to meet their specific needs.

With the principle of "Quality Parts, Customers Priority, Honest Operation, and Considerate Service", our business mainly focus on the distribution of electronic components. Line cards we deal with include Microchip, ALPS, ROHM, Xilinx, Pulse, ON, Everlight and Freescale. Main products comprise IC, Modules, Potentiometer, IC Socket, Relay, Connector. Our parts cover such applications as commercial, industrial, and automotives areas.

We are looking forward to setting up business relationship with you and hope to provide you with the best service and solution. Let us make a better world for our industry!



Contact us

Tel: +86-755-8981 8866 Fax: +86-755-8427 6832

Email & Skype: info@chipsmall.com Web: www.chipsmall.com

Address: A1208, Overseas Decoration Building, #122 Zhenhua RD., Futian, Shenzhen, China







Timers Multifunction Types DMB01, PMB01





- Time range 0.1 s to 100 h
- 7 knob selectable functions:

Op - delay on operate

In - interval

lo - interval on trigger open

ld - double interval Dr - delay on release

R - symmetrical recycler ON first

symmetrical recycler OFF first

CARLO GAVAZZI

- Knob selection of time range
- Knob-adjustable time setting
- Automatic or manual start
- Repeatability: ≤ 0.2%

Rb

Power supply

- Output: 8 A SPDT or 8 A DPDT relay
- For mounting on DIN-rail in accordance with DIN/EN 50 022 or Plug-in
- 22.5 mm Euronorm or 36 mm Plug-in module housing
- Combined AC and DC power supply
- LED indication for relay status and power supply ON

Product Description

Multi-voltage timer with 7 knob selectable functions and 7 knob selectable time ranges within 0.1s and

100h. For mounting on DIN-rail (DMB01) or Plug-in (PMB01).

Ordering Key Housing Function Type Item number Output

Type Selection

Mounting	Output	Housing	Supply: 24 VDC and 24 to 240 VAC	Supply: 24 to 240 VAC/DC
DIN-rail	SPDT DPDT	D-Housing	DMB 01 C M24	DMB 01 D M24
Plug-in	SPDT	P-Housing	PMB 01 C M24	DIVID OF D WIZ-
	DPDT			PMB 01 D M24

Time Specifications

-		
Time ranges Knob Selectable	0.1 to 1s 1 to 10s 6 to 60s 60 to 600s 0.1 to 1h 1 to 10h 10 to 100h	
Setting accuracy	≤5%	
Repeatability	≤ 0.2%	
Time variation Within rated power supply Within ambient temperature	≤0.05%/V ≤0.2%/°C	
Reset Manual reset of time and/or relay Pulse duration Power supply interruption	Close the trigger contact between pins A1 and Y1 or 2 and 5 ≥ 100 ms ≥ 200 ms	
Automatic start	Connect pins A1 and Y1 or 2 and 5	

Output Specifications

Output	SPDT or DPDT relay	
Rated insulation voltage	250 VAC (rms)	
Contact Ratings (AgSnO ₂) Resistive loads AC 1 DC 12 Small inductive loads AC 15 DC 13	μ 8 A @ 250 VAC 5 A @ 24 VDC 2.5 A @ 250 VAC 2.5 A @ 24 VDC	
Mechanical life	≥ 30 x 10 ⁶ operations	
Electrical life	\geq 10 ⁵ operations (at 8 A, 250 V, cos ϕ = 1)	
Operating frequency	< 7200 operations/h	
Dielectric strength Dielectric voltage Rated impulse withstand volt.	2 kVAC (rms) 4 kV (1.2/50 μs)	



Supply Specifications

Power supply Rated operational voltage through terminals:	Overvoltage cat. III (IEC 60664, IEC 60038)
(DMB01C) A1, A2 (PMB01C) 2, 10	24 VDC ±15% and 24 to 240 VAC +10%/-15%, 45 to 65 Hz
(DMB01D) A1, A2 (PMB01D) 2, 10	24 to 240 VAC/DC +10%/-15%, 45 to 65 Hz
Voltage interruption	≤ 10 ms
Rated operational power	
AC supply DC supply	4 VA 1.5 W

Function and Time Setting

Upper knob:

Setting of function:

Op - delay on operate In - interval

lo - interval on trigger open

Id - double interval

Dr - delay on release

R - symmetrical recycler (ON first)

Rb - symmetrical recycler (OFF first)

Centre knob:

Time setting on relative scale: 1 to 10 with respect to the chosen range.

Lower knob:

Setting of time range.

General Specifications

Power ON delay		≤ 100 ms
Indication for		
Power supply ON		LED, green
Output relays ON		LED, yellow
		(flashing when timing)
Environment		(EN 60529)
Degree of protecti	on	IP 20
Pollution degree		3 (DMB01), 2 (PMB01)
		(IEC 60664)
Operating tempera		-20 to 60°C, R.H. < 95%
Storage temperature		-30 to 80°C, R.H. < 95%
Housing		
Dimensions	DMB01	22.5 x 80 x 99.5 mm
	PMB01	36 x 80 x 94 mm
Weight		Approx. 130 g
Screw terminals		
Tightening torque		Max. 0.5 Nm according to
		IEC EN 60947
Approvals		UL, CSA
		RINA (DMB01 only)
CE Marking		Yes
EMC		Electromagnetic Compatibility
Immunity		According to EN 61000-6-2
Emission		According to EN 61000-6-3
Timer Specification	ns	According to EN 61812-1

Mode of Operation

Function Op Delay on operate

The time period begins as soon as the trigger contact is closed.

At the end of the set delay time the relay operates and doesn't release until the trigger contact is closed again or the power supply is disconnected. If the trigger contact is closed before the end of the delay time, the device resets and a new time period starts.

Function In Interval

The relay operates and the time period begins as soon as the trigger contact is closed. The relay releases at the end of this period or when the power supply is disconnected. The relay operates again when the trigger contact is closed again. If the trigger contact is closed before the end of the delay time, the relay

keeps ON and a new time period starts.

Function Io Interval on trigger open

The relay operates and the time period begins as soon as the trigger contact is opened. At the end of the set delay or when the power supply is disconnected the relay releases. The relay operates again when the trigger contact is opened again. If the trigger contact is opened before the end of the delay time the relay keeps ON and a new time period begins.

Function Id **Double interval**

The relay operates and the time period begins as soon as the trigger contact is closed. The relay releases at the end of this period or when the power supply is disconnected. When the trigger contact is opened the relay operates again for the set delay period. If the trigger contact is opened before the end of the first time period the second one begins; if the trigger contact is closed before the end of the second time period the relay keeps ON and the first time period begins again.

Function Dr Delay on release

The relay operates as soon as the trigger contact is closed. The time period begins when the trigger contact is opened. The relay releases at the end of the set delay time or when the power supply is disconnected. The relay operates again when the input contact is closed again. If it is closed before the end of the delay time the relay keeps ON, a new time period begins as soon as the contact is opened again.

Function R Symmetrical recycler, ONtime period first

The relay operates and the time period begins as soon as the input contact is closed. After the set delay period the relay releases for the same time period. This sequence continues with equal ON- and OFF-time periods until the power supply is interrupted.

Function Rb Symmetrical recycler, **OFF-time** period first

The time period begins as soon as the input contact is closed. The relay is OFF during the set delay period, after this time it operates for the same time period. This sequence continues with equal OFF- and ON-time periods until power supply is interrupted.



Mode of Operation (cont.)

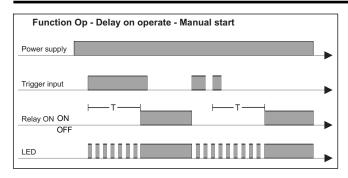
Additional Load

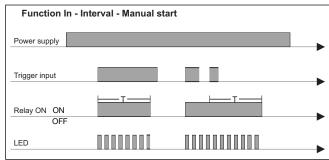
It's possible to wire an additional load (i.e. a relay) between pins Y1 and A2, or 5 and 10, driven by the trig-

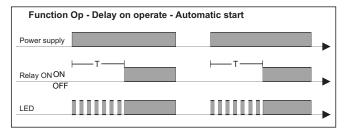
ger contact without damaging the device (see wiring diagram).

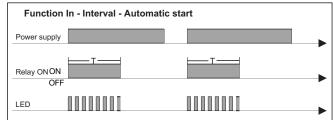
Yellow LED working mode Timing: Slow blinking Relay ON: See operation diagrams Incorrect knobs position: Fast blinking

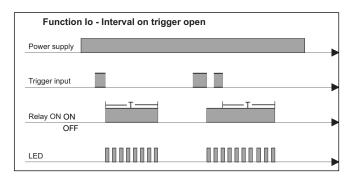
Operation Diagrams

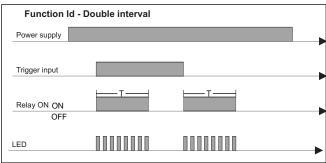


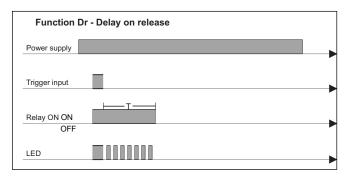


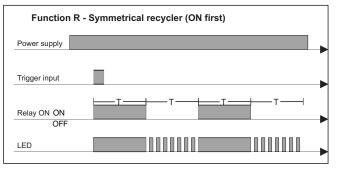






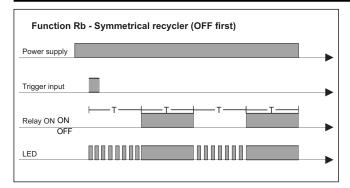




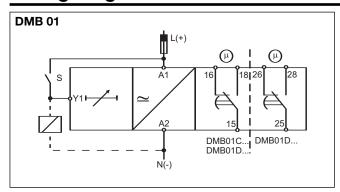


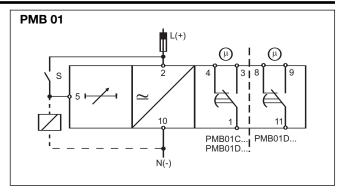


Operation Diagrams (cont.)



Wiring Diagrams





Dimensions

