

Chipsmall Limited consists of a professional team with an average of over 10 year of expertise in the distribution of electronic components. Based in Hongkong, we have already established firm and mutual-benefit business relationships with customers from, Europe, America and south Asia, supplying obsolete and hard-to-find components to meet their specific needs.

With the principle of "Quality Parts, Customers Priority, Honest Operation, and Considerate Service", our business mainly focus on the distribution of electronic components. Line cards we deal with include Microchip, ALPS, ROHM, Xilinx, Pulse, ON, Everlight and Freescale. Main products comprise IC, Modules, Potentiometer, IC Socket, Relay, Connector. Our parts cover such applications as commercial, industrial, and automotives areas.

We are looking forward to setting up business relationship with you and hope to provide you with the best service and solution. Let us make a better world for our industry!



# Contact us

Tel: +86-755-8981 8866 Fax: +86-755-8427 6832

Email & Skype: info@chipsmall.com Web: www.chipsmall.com

Address: A1208, Overseas Decoration Building, #122 Zhenhua RD., Futian, Shenzhen, China







# Available at Digi-Key www.digikey.com



2111 Comprehensive Drive Aurora, Illinois 60505 Phone: 630-851-4722 Fax: 630-851-5040

www.conwin.com


630-851-4722 +353-61-472221

# **Precision** TCXO / VCTCXO Models DOT050F / DOT050V



#### **Description:**

The Connor-Winfield's DOT050F / DOT050V are Surface Mount, 9x14mm, 3.3V, LVCMOS Temperature Compensated Crystal Oscillator (TCXO / VCTCXO) designed for applications requiring very tight frequency stability and low phase noise. The RoHS compliant true surface mount package is designed for highdensity mounting and is optimum for mass production.



#### Features:

TCXO Model: DOT050F VCTCXO Model: DOT050V

- 3.3 Vdc Operation
- Frequency Stability: ±50 ppb
- Temperature Range: 0 to 70°C
- LVCMOS Output Logic
- 9x14mm SMT Package
- Tape and Reel Packaging
- RoHS Compliant / Pb Free

#### **Absolute Maximum Ratings**

Parameter	Minimum	Nominal	Maximum	Units	Notes
Storage Temperature	-55	-	125	°C	
Supply Voltage (Vcc)	-0.5	-	4.5	Vdc	
Input Voltage	-0.5	-	Vcc+0.5	Vdc	

Absolute Ratings: Stresses beyond those listed under "absolute maximum ratings" may cause permanent damage to the device. These are stress ratings only. The functional operation of the device at those or any other conditions beyond those indicated under "recommended operating conditions" is not implied. Exposure to conditions outside the "recommended operating conditions" for any extended period of time may adversely impact device reliability and result in failures not covered by warranty.

#### **Operating Specifications**

Parameter         Minimum         Nominal         Maximum         Units         Notes           Frequencies Available (Fo)         - 10,12.8, 19.2 19.44 or 20 - MHz         - MHz           Frequency Calibration @ 25 °C         -1.0 - 1.0 ppm         1           Frequency Stability         -50 - 50 ppb         2           Aging / Day         -10 - 10 ppb         3           Aging / First Year         -300 - 300 ppb         -300 ppb           Total Frequency Tolerance         -4.6 - 4.6 ppm         4           Frequency vs. Load Stability         -20 - 20 ppb         ±5%, 5           Frequency vs. Voltage Stability         -20 - 20 ppb         ±5%           Operating Temperature Range:         0 - 70 °C         - 70 °C           Supply Voltage (Vcc)         3.135 3.3 3.3 3.465 Vdc         ±5%           Supply Current         - 6 10 mA         - 6 10 mA           Period Jitter         - 3 5 ps rms         Integrated Phase Jitter (12 KHz to Fo/2) - 0.5 1.0 ps rms
Frequency Calibration @ 25 °C         -1.0         -         1.0         ppm         1           Frequency Stability         -50         -         50         ppb         2           Aging / Day         -10         -         10         ppb         3           Aging / First Year         -300         -         300         ppb         -           Total Frequency Tolerance         -4.6         -         4.6         ppm         4           Frequency vs. Load Stability         -20         -         20         ppb         ±5%, 5           Frequency vs. Voltage Stability         -20         -         20         ppb         ±5%           Operating Temperature Range:         0         -         70         °C           Supply Voltage (Vcc)         3.135         3.3         3.465         Vdc         ±5%           Supply Current         -         6         10         mA           Period Jitter         -         3         5         ps rms           Integrated Phase Jitter (12 KHz to Fo/2)         -         0.5         1.0         ps rms
Frequency Stability         -50         -         50         ppb         2           Aging / Day         -10         -         10         ppb         3           Aging / First Year         -300         -         300         ppb           Total Frequency Tolerance         -4.6         -         4.6         ppm         4           Frequency vs. Load Stability         -20         -         20         ppb         ±5%, 5           Frequency vs. Voltage Stability         -20         -         20         ppb         ±5%           Operating Temperature Range:         0         -         70         °C           Supply Voltage (Vcc)         3.135         3.3         3.465         Vdc         ±5%           Supply Current         -         6         10         mA           Period Jitter         -         3         5         ps rms           Integrated Phase Jitter (12 KHz to Fo/2)         -         0.5         1.0         ps rms
Aging / Day         -10         -         10         ppb         3           Aging / First Year         -300         -         300         ppb           Total Frequency Tolerance         -4.6         -         4.6         ppm         4           Frequency vs. Load Stability         -20         -         20         ppb         ±5%, 5           Frequency vs. Voltage Stability         -20         -         20         ppb         ±5%           Operating Temperature Range:         0         -         70         °C           Supply Voltage (Vcc)         3.135         3.3         3.465         Vdc         ±5%           Supply Current         -         6         10         mA           Period Jitter         -         3         5         ps rms           Integrated Phase Jitter (12 KHz to Fo/2)         -         0.5         1.0         ps rms
Aging / First Year         -300         -         300         ppb           Total Frequency Tolerance         -4.6         -         4.6         ppm         4           Frequency vs. Load Stability         -20         -         20         ppb         ±5%, 5           Frequency vs. Voltage Stability         -20         -         20         ppb         ±5%           Operating Temperature Range:         0         -         70         °C           Supply Voltage (Vcc)         3.135         3.3         3.465         Vdc         ±5%           Supply Current         -         6         10         mA           Period Jitter         -         3         5         ps rms           Integrated Phase Jitter (12 KHz to Fo/2)         -         0.5         1.0         ps rms
Total Frequency Tolerance         -4.6         -         4.6         ppm         4           Frequency vs. Load Stability         -20         -         20         ppb         ±5%, 5           Frequency vs. Voltage Stability         -20         -         20         ppb         ±5%           Operating Temperature Range:         0         -         70         °C           Supply Voltage (Vcc)         3.135         3.3         3.465         Vdc         ±5%           Supply Current         -         6         10         mA           Period Jitter         -         3         5         ps rms           Integrated Phase Jitter (12 KHz to Fo/2)         -         0.5         1.0         ps rms
Frequency vs. Load Stability         -20         -         20         ppb         ±5%, 5           Frequency vs. Voltage Stability         -20         -         20         ppb         ±5%           Operating Temperature Range:         0         -         70         °C           Supply Voltage (Vcc)         3.135         3.3         3.465         Vdc         ±5%           Supply Current         -         6         10         mA           Period Jitter         -         3         5         ps rms           Integrated Phase Jitter (12 KHz to Fo/2)         -         0.5         1.0         ps rms
Frequency vs. Voltage Stability         -20         -         20         ppb         ±5%           Operating Temperature Range:         0         -         70         °C           Supply Voltage (Vcc)         3.135         3.3         3.465         Vdc         ±5%           Supply Current         -         6         10         mA           Period Jitter         -         3         5         ps rms           Integrated Phase Jitter (12 KHz to Fo/2)         -         0.5         1.0         ps rms
Operating Temperature Range:         0         -         70         °C           Supply Voltage (Vcc)         3.135         3.3         3.465         Vdc         ±5%           Supply Current         -         6         10         mA           Period Jitter         -         3         5         ps rms           Integrated Phase Jitter (12 KHz to Fo/2)         -         0.5         1.0         ps rms
Supply Voltage (Vcc)       3.135       3.3       3.465       Vdc       ±5%         Supply Current       -       6       10       mA         Period Jitter       -       3       5       ps rms         Integrated Phase Jitter (12 KHz to Fo/2)       -       0.5       1.0       ps rms
Supply Current         -         6         10         mA           Period Jitter         -         3         5         ps rms           Integrated Phase Jitter (12 KHz to Fo/2)         -         0.5         1.0         ps rms
Period Jitter - 3 5 ps rms Integrated Phase Jitter (12 KHz to Fo/2) - 0.5 1.0 ps rms
Integrated Phase Jitter (12 KHz to Fo/2) - 0.5 1.0 ps rms
Short Term Stability 1.0E-9/s
SSB Phase Noise Fo = 12.8 MHz
@ 1Hz offset70 - dBc/Hz
@ 10Hz offset100 - dBc/Hz
@ 100Hz offset130 - dBc/Hz
@ 1KHz offset148 - dBc/Hz
@ 10KHz offset154 - dBc/Hz
@ 100KHz offset155 - dBc/Hz
Start-up Time 10 ms

Bulletin	TX395
Page	1 of 4
Revision	03
Date	29 Sept 2014

- 1. Frequency referenced to Fo @  $25^{\circ}$ C, for VCTCXO models Vc = 1.65V
- 2. Frequency stability vs. change in temperature. [±(Fmax Fmin)/(2\*Fo)]. 3. After 30 days of operation.
- 4. Inclusive of calibration @25°C, frequency vs. change in temperature, change in supply voltage(±5%), load change(±5%) and 15 years aging.
- 5. Referenced to 15 pF.



Aurora, Illinois 60505

Phone: 630-851-4722 Fax: 630-851-5040 www.conwin.com

#### **Ordering Information**

TCXO:	DOT050F-010.0M, DOT050F-012.8M, DOT050F-019.2M, DOT050F-019.44M or DOT050F-020.0M
VCTCXO:	DOT050V-010.0M, DOT050V-012.8M, DOT050V-019.2M, DOT050V-019.44M or DOT050V-020.0M

#### **DOT050V Models Input Characteristics**

Parameter	Minimum	Nominal	Maximum	Units	Notes
Control Voltage (Vc)	0.3	1.65	3.0	Vdc	
Tuning Frequency	±10.0	-	=	ppm	
Input Impedance	100K	-	-	Ohm	
Linearity	±5	-	-	%	
Slope			Positive		

### **LVCMOS Output Characteristics**

Parameter	Minimum	Nominal	Maximum	Units	Notes
Load	-	15	-	рF	
Output Voltage					
(High) (Voh)	90% Vcc	-	-	Vdc	
(Low) (Vol)	-	-	10% Vcc	Vdc	
Output Current					
(loh)	-	-	4	mA	
(IoI)	-4	-	-	mA	
Duty Cycle at 50% of Vcc	45	50	55	%	
Rise / Fall Time 10% to 90%	-	4	8	ns	

### **Package Characteristics**

Package consisting of a FR4 substrate and a Ryton-R4 cover. Water Resistant, non-hermetic seal

#### **Soldering Characteristics**

RoHS compliant lead free. See soldering profile on page 4.

#### **Recommended Cleaning Process**

Wash only in an in-line high pressure wash station that has an air knife and drying capabilities. (Drying temperature range from 85° to 100°C)

#### **Environmental Characteristics**

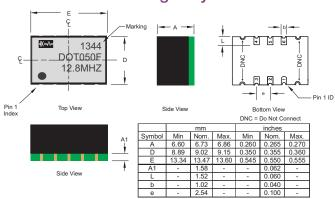
Shock	500 G's 1ms, Half sine, 3 shocks per direction, per MIL-STD 202F, Method 213B Test Condition D.
Sinusoidal Vibration	0.06" D.A. or 10G's Peak, 10 to 500 Hz, per MIL-STD 202F, Method 204D, Test Condition A.
Random Vibration	5.35 G's rms. 20 to 2000 Hz per MIL-STD-202F, Method 214, Test Condition 1A, 15 minutes each axis.
Moisture	10 cycles, 95% RH, Per MIL-STD-202F, Method 112.
Marking Permanency	Per MIL-STD-202F, Method 215J.

Bulletin	TX395
Page	2 of 4
Revision	03
Date	29 Sept 2014

Phone: 630-851-4722 Fax: 630-851-5040

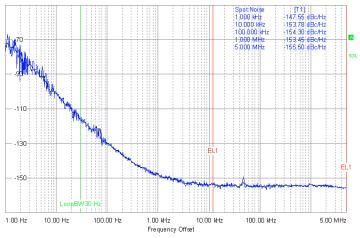
www.conwin.com

## Package Layout

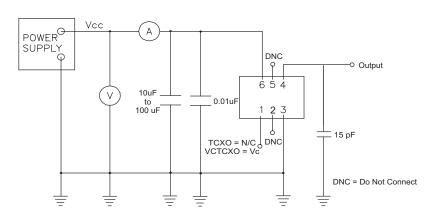


#### **Phase Noise Plot**

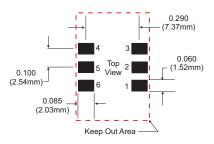
#### DOT050F-012.8M Typical Phase Noise



#### **Test Circuit**



## Suggested Pad Layout

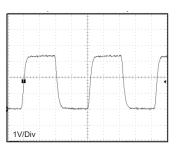


Keep Out Area Note: Do not route any traces under the device in the keep out area.

#### **Pad Connections**

1:	TCXO = N/C, VCTCXO = Vc
2:	Do Not Connect
3:	Ground
4:	Output
5:	Do Not Connect
6:	Supply Voltage (Vcc)

# **Output Waveform**



Bulletin	TX395
Page	3 of 4
Revision	03
Date	29 Sept 2014

Aurora, Illinois 60505

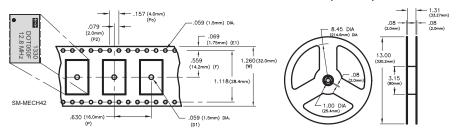
Phone: 630-851-4722 Fax: 630-851-5040

www.conwin.com

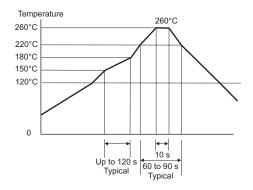
# **Tape and Reel Dimensions**

MEETS EIA-481A & EIAJ-1009B 500 PCS/REEL MAXIMUM

DIRECTION OF FEED (CUSTOMER)



#### Solder Profile



Meets IPC/JEDEC J-STD-020C

#### **Revision History**

Revision	Date	Description
00	7/12/13	Data sheet released.
01	09/17/13	Updated package drawing and suggested layout to IPC
02	02/26/14	Updated with Digi-Key Information
03	09/29/14	Total Frequency Tolerance updated

Bulletin	TX395
Page	4 of 4
Revision	03
Date	29 Sept 2014