

Chipsmall Limited consists of a professional team with an average of over 10 year of expertise in the distribution of electronic components. Based in Hongkong, we have already established firm and mutual-benefit business relationships with customers from, Europe, America and south Asia, supplying obsolete and hard-to-find components to meet their specific needs.

With the principle of "Quality Parts, Customers Priority, Honest Operation, and Considerate Service", our business mainly focus on the distribution of electronic components. Line cards we deal with include Microchip, ALPS, ROHM, Xilinx, Pulse, ON, Everlight and Freescale. Main products comprise IC, Modules, Potentiometer, IC Socket, Relay, Connector. Our parts cover such applications as commercial, industrial, and automotives areas.

We are looking forward to setting up business relationship with you and hope to provide you with the best service and solution. Let us make a better world for our industry!



# Contact us

Tel: +86-755-8981 8866 Fax: +86-755-8427 6832

Email & Skype: info@chipsmall.com Web: www.chipsmall.com

Address: A1208, Overseas Decoration Building, #122 Zhenhua RD., Futian, Shenzhen, China









# DS9092 <u>i</u>Button Probe

## **FEATURES**

- Simple, low-cost metal stampings form a read/write probe for the <u>iButton®</u> family
- Probe guides the entry of the iButton
- <u>i</u>Button slides over the surface to self-clean contacts
- Accessible shallow probe cavity simplifies removal of debris such as mud
- Flexible design supports panel mount or hand-grip mount with optional tactile feedback
- Bright tarnish-resistant metal surface provides millions of operations
- Panel-mount probe, pre-wired for easy installation
- Hand-grip probe mates to RJ-11 jack for quick installation
- DS9092 probes both F3 and F5 cans. Extra consideration is required for operation with the F3 can. The attachment method of the F3 can must not interfere with the cavity dimensions of the probe, otherwise the data signal will not make contact.

## ORDERING INFORMATION

DS9092+ Panel-mount probe, solid face DS9092T# Panel-mount probe with tactile

feedback

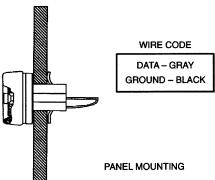
DS9092GT# Hand-grip mount with tactile

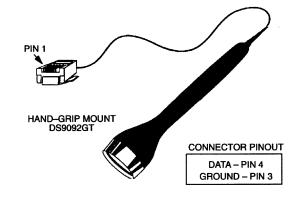
feedback

+Denotes a lead(Pb)-free/RoHS-compliant product. # Denotes an RoHS-compliant device that may include lead(Pb) that is exempt under the RoHS requirements.

## PACKAGE DESCRIPTION







#### DESCRIPTION

The DS9092 <u>i</u>Button Probe provides the electrical contact necessary for the transfer of data to and from the DS19xx family of <u>i</u>Buttons. The round probe shape provides a self-aligning interface that readily matches the circular rim of the <u>i</u>Button's MicroCan package. Metal contacts resist wear and are easy to keep clean.

The DS9092 is available with a flat faceplate (standard) or with optional tactile feedback. The center contact of the standard reader has no moving parts, making this a more rugged interface for harsh

iButton is a registered trademark of Maxim Integrated Products, Inc.

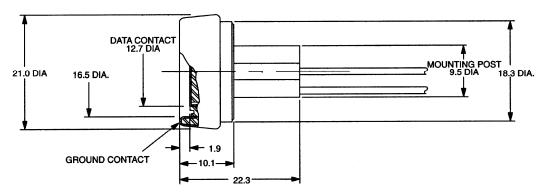
environments. This type of probe is best suited for designs where the  $\underline{i}Button$  is brought into contact with the reader.

The tactile feedback probe is ideal for situations where the <u>i</u>Button is stationary and the movable reader is brought in contact with it.

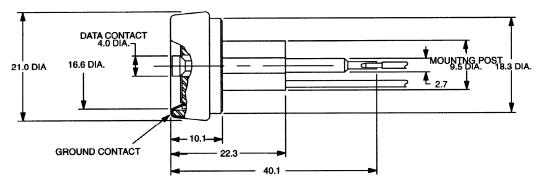
Both types of probes are available in a panel-mount version. The tactile feedback probe is also available in a grip-mount version. The panel-mount probes are fastened behind the panel with a push-on type spring nut.

The two 15 cm 22AWG wires are provided for easy connection to the system microcontroller. The hand-grip mount probe comes attached to a 10 cm handle and 1-meter cable which is terminated with an RJ11 jack.

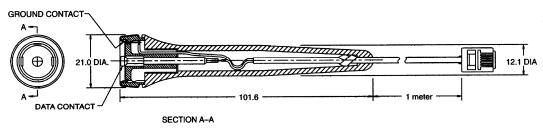
# **STANDARD PROBE** Figure 1



# **OPTIONAL TACTILE FEEDBACK** Figure 2



# **OPTIONAL HAND-HELD WAND** Figure 3



All dimensions are in millimeters.

DS9092GT

### **REVISION HISTORY**

REVISION DATE	DESCRIPTION	PAGES CHANGED
8/09	Added plus signs (+) and # in the <i>Ordering Information</i> to indicate which products have been converted into lead-free or RoHS-compliant devices.	1



Maxim cannot assume responsibility for use of any circuitry other than circuitry entirely embodied in a Maxim product. No circuit patent licenses are implied. Maxim reserves the right to change the circuitry and specifications without notice at any time. The parametric values (min and max limits) shown in the Electrical Characteristics table are guaranteed. Other parametric values quoted in this data sheet are provided for guidance.