imall

Chipsmall Limited consists of a professional team with an average of over 10 year of expertise in the distribution of electronic components. Based in Hongkong, we have already established firm and mutual-benefit business relationships with customers from, Europe, America and south Asia, supplying obsolete and hard-to-find components to meet their specific needs.

With the principle of "Quality Parts, Customers Priority, Honest Operation, and Considerate Service", our business mainly focus on the distribution of electronic components. Line cards we deal with include Microchip, ALPS, ROHM, Xilinx, Pulse, ON, Everlight and Freescale. Main products comprise IC, Modules, Potentiometer, IC Socket, Relay, Connector. Our parts cover such applications as commercial, industrial, and automotives areas.

We are looking forward to setting up business relationship with you and hope to provide you with the best service and solution. Let us make a better world for our industry!



Contact us

Tel: +86-755-8981 8866 Fax: +86-755-8427 6832 Email & Skype: info@chipsmall.com Web: www.chipsmall.com Address: A1208, Overseas Decoration Building, #122 Zhenhua RD., Futian, Shenzhen, China



-500mA / -50V Digital transistors (with built-in resistors) DTB143EK / DTB143EC / DTB143ES

Applications

Inverter, Interface, Driver

Features

- 1) Built-in bias resistors enable the configuration of an inverter circuit without connecting external input resistors (see equivalent circuit).
- 2) The bias resistors consist of thin-film resistors with complete isolation to allow positive biasing of the input. They also have the advantage of almost completely eliminating parasitic effects.
- 3) Only the on / off conditions need to be set for operation, making the device design easy.

Structure

PNP epitaxial planar silicon transistor (Resistor built-in type)

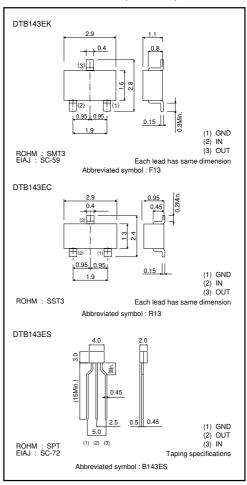
Packaging specifications

	3	-		
	Package	SMT3	SST3	SPT
	Package type	Taping	Taping	Taping
	Code	T146	T116	TP
Part No.	Basic ordering unit (pieces)	3000	3000	5000
DTB143EK		0	-	-
DTB143EC		-	0	-
DTB143ES		-	-	0

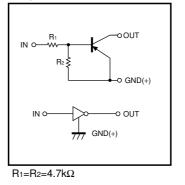
Absolute maximum ratings (Ta=25°C)

Parameter	Symbol	Limits	Unit	
Farameter		DTB143EK DTB143EC		
Supply voltage	Vcc	-50	V	
Input voltage	Vin	-30 to +10	V	
Output current	lc	-500	mA	
Power dissipation	Pd	200	300	mW
Junction temperature	Tj	150		°C
Storage temperature	Tstg	-55 to +150		°C

External dimensions (Unit : mm)



Equivalent circuit



ROHM

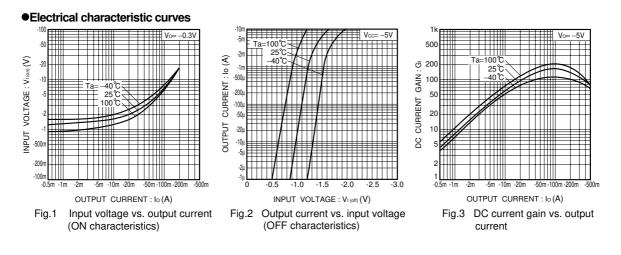
1/2

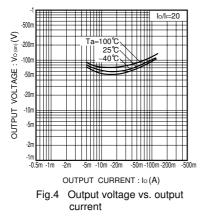
Transistors

•Electrical characteristics (Ta=25°C)

Parameter	Symbol	Min.	Тур.	Max.	Unit	Conditions
Input voltage	VI(off)	-	-	-0.5	v	Vcc=-5V, Io=-100µA
	VI(on)	-3	-	-		Vo=-0.3V, Io=-20mA
Output voltage	V _{O(on)}	-	-0.1	-0.3	V	lo/l=-50mA/-2.5mA
Input current	h	-	-	-1.8	mA	V=-5V
Output current	IO(off)	-	-	-0.5	μΑ	Vcc=-50V, VI=0V
DC current gain	Gi	47	-	_	-	Vo= -5V, Io= -50mA
Input resistance	R1	3.29	4.7	6.11	kΩ	-
Resistance ratio	R2/R1	0.8	1	1.2	-	-
Transition frequency	f⊤ *	-	200	-	MHz	Vce=-10V, Ie=50mA, f=100MHz

* Characteristics of built-in tranasistor





Notes

- No technical content pages of this document may be reproduced in any form or transmitted by any means without prior permission of ROHM CO.,LTD.
- The contents described herein are subject to change without notice. The specifications for the product described in this document are for reference only. Upon actual use, therefore, please request that specifications to be separately delivered.
- Application circuit diagrams and circuit constants contained herein are shown as examples of standard use and operation. Please pay careful attention to the peripheral conditions when designing circuits and deciding upon circuit constants in the set.
- Any data, including, but not limited to application circuit diagrams information, described herein are intended only as illustrations of such devices and not as the specifications for such devices. ROHM CO.,LTD. disclaims any warranty that any use of such devices shall be free from infringement of any third party's intellectual property rights or other proprietary rights, and further, assumes no liability of whatsoever nature in the event of any such infringement, or arising from or connected with or related to the use of such devices.
- Upon the sale of any such devices, other than for buyer's right to use such devices itself, resell or otherwise dispose of the same, no express or implied right or license to practice or commercially exploit any intellectual property rights or other proprietary rights owned or controlled by
- ROHM CO., LTD. is granted to any such buyer.
- Products listed in this document are no antiradiation design.

The products listed in this document are designed to be used with ordinary electronic equipment or devices (such as audio visual equipment, office-automation equipment, communications devices, electrical appliances and electronic toys).

Should you intend to use these products with equipment or devices which require an extremely high level of reliability and the malfunction of with would directly endanger human life (such as medical instruments, transportation equipment, aerospace machinery, nuclear-reactor controllers, fuel controllers and other safety devices), please be sure to consult with our sales representative in advance.

About Export Control Order in Japan

Products described herein are the objects of controlled goods in Annex 1 (Item 16) of Export Trade Control Order in Japan.

In case of export from Japan, please confirm if it applies to "objective" criteria or an "informed" (by MITI clause) on the basis of "catch all controls for Non-Proliferation of Weapons of Mass Destruction.

ROHM