# imall

Chipsmall Limited consists of a professional team with an average of over 10 year of expertise in the distribution of electronic components. Based in Hongkong, we have already established firm and mutual-benefit business relationships with customers from, Europe, America and south Asia, supplying obsolete and hard-to-find components to meet their specific needs.

With the principle of "Quality Parts, Customers Priority, Honest Operation, and Considerate Service", our business mainly focus on the distribution of electronic components. Line cards we deal with include Microchip, ALPS, ROHM, Xilinx, Pulse, ON, Everlight and Freescale. Main products comprise IC, Modules, Potentiometer, IC Socket, Relay, Connector. Our parts cover such applications as commercial, industrial, and automotives areas.

We are looking forward to setting up business relationship with you and hope to provide you with the best service and solution. Let us make a better world for our industry!



# Contact us

Tel: +86-755-8981 8866 Fax: +86-755-8427 6832 Email & Skype: info@chipsmall.com Web: www.chipsmall.com Address: A1208, Overseas Decoration Building, #122 Zhenhua RD., Futian, Shenzhen, China





## DTB743X series

PNP -200mA -30V Digital Transistors (Bias Resistor Built-in Transistors)

Parameter	Value
V <sub>CC</sub>	-30V
I <sub>C(MAX.)</sub>	-200mA
R <sub>1</sub>	4.7kΩ
R <sub>2</sub>	10kΩ

#### Features

- 1) Built-In Biasing Resistors
- Built-in bias resistors enable the configuration of an inverter circuit without connecting external input resistors (see inner circuit).
- The bias resistors consist of thin-film resistors with complete isolation to allow negative biasing of the input. They also have the advantage of completely eliminating parasitic effects.
- 4) Only the on/off conditions need to be set for operation, making the circuit design easy.
- 5) Complementary NPN Types :DTD743X series
- 6) Lead Free/RoHS Compliant.

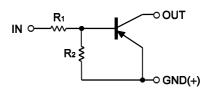
#### Application

Switching circuit, Inverter circuit, Interface circuit, Driver circuit

### ●Inner circuit

Outline

**VMT**3

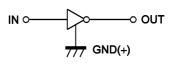


OUT

DTB743XM

(SC-105AA)

EMT3



Part No.	Package	Package size (mm)	Taping code	Reel size (mm)	Tape width (mm)	Basic ordering unit (pcs)	Marking
DTB743XM	VMT3	1212	T2L	180	8	8,000	M33
DTB743XE	EMT3	1616	TL	180	8	3,000	M33

#### •Packaging specifications

Datasheet

OUT

DTB743XE

SOT-416 (SC-75A)

#### ●Absolute maximum ratings (Ta = 25°C)

Parameter	Symbol	Values	Unit
Supply voltage	V <sub>CC</sub>	-30	V
Input voltage	V <sub>IN</sub>	-20 to +7	V
Collector current	I <sub>C(MAX.)</sub> *1	-200	mA
Power dissipation	$P_{D}^{*2}$	150	mW
Junction temperature	Τ <sub>j</sub>	150	°C
Range of storage temperature	T <sub>stg</sub>	-55 to +150	°C

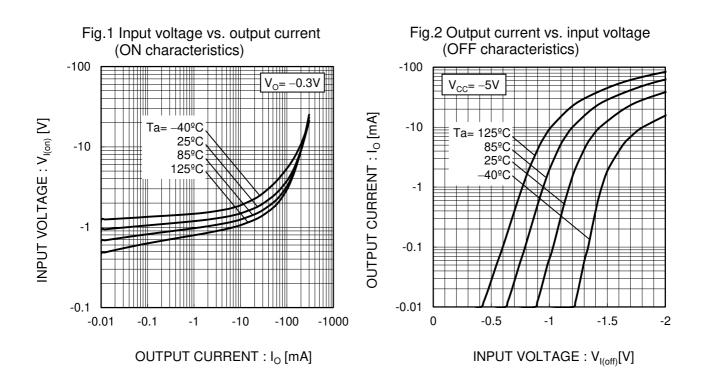
#### •Electrical characteristics(Ta = 25°C)

Parameter	Symbol	Conditions	Min.	Тур.	Max.	Unit	
land to the sec	V <sub>I(off)</sub>	$V_{CC} = -5V, \ I_{O} = -100 \mu A$	-	-	-0.3	V	
Input voltage	V <sub>I(on)</sub>	$V_{O} = -0.3V, I_{O} = -20mA$	-2.5	-	-	v	
Output voltage	V <sub>O(on)</sub>	$I_0 / I_1 = -50 \text{mA} / -2.5 \text{mA}$	-	-0.07	-0.3	V	
Input current	I <sub>I</sub>	$V_1 = -5V$	-	-	-1.4	mA	
Output current	I <sub>O(off)</sub>	$V_{CC}=-30V,\ V_{I}=0V$	-	-	-0.5	μA	
DC current gain	Gı	$V_0 = -2V, I_0 = -100 \text{mA}$	140	-	-	-	
Input resistance	R <sub>1</sub>	-	3.29	4.7	6.11	kΩ	
Resistance ratio	$R_2/R_1$	-	1.7	2.1	2.6	-	
Transition frequency	f <sub>T</sub> *1	V <sub>CE</sub> = -10V, I <sub>E</sub> = 5mA, f = 100MHz	-	260	-	MHz	

\*1 Characteristics of built-in transistor

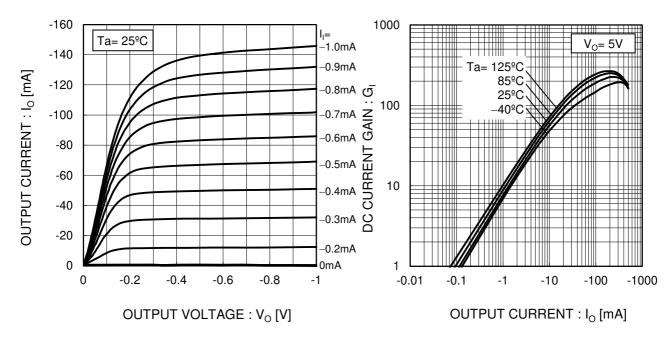
\*2 Each terminal mounted on a reference footprint

#### •Electrical characteristic curves(Ta = 25°C)



#### Fig.3 Output current vs. output voltage

Fig.4 DC current gain vs. output current



#### •Electrical characteristic curves(Ta = 25°C)

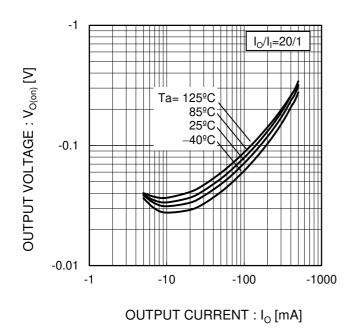
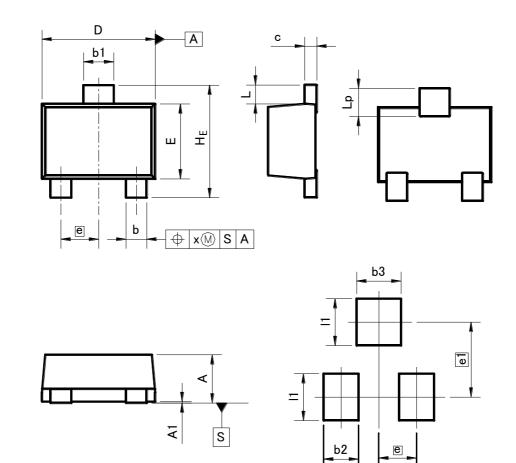


Fig.5 Output voltage vs. output current

#### •Dimensions (Unit : mm)





Pattern of terminal position areas [Not a recommended pattern of soldering pads]

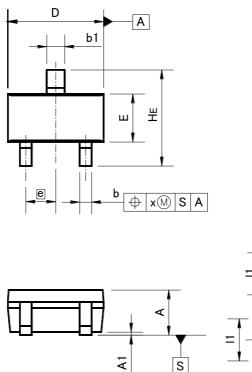
DIM	MILIMETERS		INCHES	
DIM	MIN	MAX	MIN	MAX
А	0.45	0.55	0.018	0.022
A1	0.00	0.10	0.000	0.004
b	0.17	0.27	0.007	0.011
b1	0.27	0.37	0.011	0.015
с	0.08	0.18	0.003	0.007
D	1.10	1.30	0.043	0.051
E	0.70	0.90	0.028	0.035
е	0.4	40	0.0	02
HE	1.10	1.30	0.043	0.051
L	0.10	0.30	0.004	0.012
Lp	0.20	0.40	0.008	0.016
x	-	0.10	_	0.004

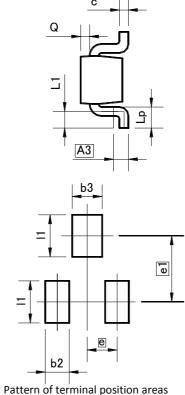
DIM	MILIM	ETERS	INCHES	
DIM	MIN	MAX	MIN	MAX
b2	-	0.37	_	0.015
b3	-	0.47	-	0.019
e1	0.80		0.0	31
1	-	0.50	-	0.020

Dimension in mm / inches

#### •Dimensions (Unit : mm)

EMT3





[Not a recommended pattern of soldering pads]

	MILIM	ETERS	INC	HES
DIM	MIN	MAX	MIN	MAX
А	0.60	0.80	0.024	0.031
A1	0.00	0.10	0.000	0.004
A3	0.:	25	0.0	10
b	0.15	0.30	0.006	0.012
b1	0.25	0.40	0.010	0.016
с	0.10	0.20	0.004	0.008
D	1.50	1.70	0.059	0.067
E	0.70	0.90	0.028	0.035
е	0.	50	0.0	20
HE	1.40	1.80	0.055	0.071
L1	0.10	-	0.004	-
Lp	0.15	_	0.006	_
Q	0.05	0.25	0.002	0.010
х	_	0.10	_	0.004

DIM	MILIM	ETERS	INCHES	
DIM	MIN	MAX	MIN	MAX
b2	_	0.40	-	0.016
b3	-	0.50	-	0.020
e1	1.10		0.0	43
1	_	0.70	_	0.028

Dimension in mm / inches

	Notes
1)	The information contained herein is subject to change without notice.
2)	Before you use our Products, please contact our sales representative and verify the latest specifica- tions :
3)	Although ROHM is continuously working to improve product reliability and quality, semicon- ductors can break down and malfunction due to various factors. Therefore, in order to prevent personal injury or fire arising from failure, please take safety measures such as complying with the derating characteristics, implementing redundant and fire prevention designs, and utilizing backups and fail-safe procedures. ROHM shall have no responsibility for any damages arising out of the use of our Poducts beyond the rating specified by ROHM.
4)	Examples of application circuits, circuit constants and any other information contained herein are provided only to illustrate the standard usage and operations of the Products. The peripheral conditions must be taken into account when designing circuits for mass production.
5)	The technical information specified herein is intended only to show the typical functions of and examples of application circuits for the Products. ROHM does not grant you, explicitly or implicitly, any license to use or exercise intellectual property or other rights held by ROHM or any other parties. ROHM shall have no responsibility whatsoever for any dispute arising out of the use of such technical information.
6)	The Products are intended for use in general electronic equipment (i.e. AV/OA devices, communi- cation, consumer systems, gaming/entertainment sets) as well as the applications indicated in this document.
7)	The Products specified in this document are not designed to be radiation tolerant.
8)	For use of our Products in applications requiring a high degree of reliability (as exemplified below), please contact and consult with a ROHM representative : transportation equipment (i.e. cars, ships, trains), primary communication equipment, traffic lights, fire/crime prevention, safety equipment, medical systems, servers, solar cells, and power transmission systems.
9)	Do not use our Products in applications requiring extremely high reliability, such as aerospace equipment, nuclear power control systems, and submarine repeaters.
10)	ROHM shall have no responsibility for any damages or injury arising from non-compliance with the recommended usage conditions and specifications contained herein.
11)	ROHM has used reasonable care to ensur the accuracy of the information contained in this document. However, ROHM does not warrants that such information is error-free, and ROHM shall have no responsibility for any damages arising from any inaccuracy or misprint of such information.
12)	Please use the Products in accordance with any applicable environmental laws and regulations, such as the RoHS Directive. For more details, including RoHS compatibility, please contact a ROHM sales office. ROHM shall have no responsibility for any damages or losses resulting non-compliance with any applicable laws or regulations.
13)	When providing our Products and technologies contained in this document to other countries, you must abide by the procedures and provisions stipulated in all applicable export laws and regulations, including without limitation the US Export Administration Regulations and the Foreign Exchange and Foreign Trade Act.
14)	This document, in part or in whole, may not be reprinted or reproduced without prior consent of ROHM.



Thank you for your accessing to ROHM product informations. More detail product informations and catalogs are available, please contact us.

#### ROHM Customer Support System

http://www.rohm.com/contact/