

Chipsmall Limited consists of a professional team with an average of over 10 year of expertise in the distribution of electronic components. Based in Hongkong, we have already established firm and mutual-benefit business relationships with customers from, Europe, America and south Asia, supplying obsolete and hard-to-find components to meet their specific needs.

With the principle of "Quality Parts, Customers Priority, Honest Operation, and Considerate Service", our business mainly focus on the distribution of electronic components. Line cards we deal with include Microchip, ALPS, ROHM, Xilinx, Pulse, ON, Everlight and Freescale. Main products comprise IC, Modules, Potentiometer, IC Socket, Relay, Connector. Our parts cover such applications as commercial, industrial, and automotives areas.

We are looking forward to setting up business relationship with you and hope to provide you with the best service and solution. Let us make a better world for our industry!



Contact us

Tel: +86-755-8981 8866 Fax: +86-755-8427 6832

Email & Skype: info@chipsmall.com Web: www.chipsmall.com

Address: A1208, Overseas Decoration Building, #122 Zhenhua RD., Futian, Shenzhen, China







Digital transistors (built-in resistors)

DTC363EU / DTC363EK / DTC363ES

Features

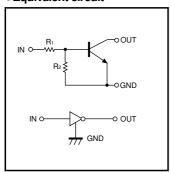
In addition to the features of regular digital transistors,

- Low Vo (on) makes these transistors optimal for muting circuits.
 Vo (on) =40mV (typ.)
 - $(lo/l_1=50mA/2.5mA)$
- 2) They can be used at high current (Ic=600mA).

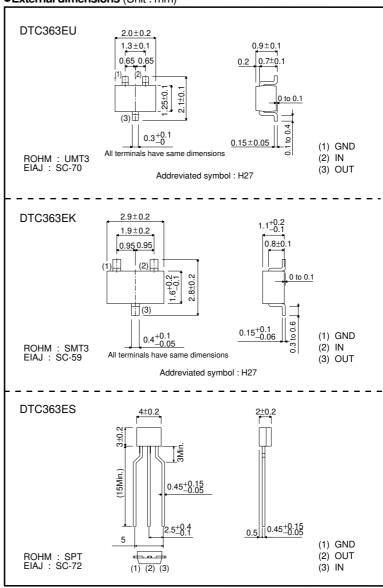
Structure

NPN digital transistor (Built-in resistor type)

●Equivalent circuit



●External dimensions (Unit : mm)



● Absolute maximum ratings (Ta=25°C)

Parameter	Symbol	Limi	Unit			
- Farameter	Symbol	U	K	S	Offic	
Supply voltage	Vcc		V			
Input voltage	VIN	-	V			
Output current	lc	600			mA	
Power dissipation	Pd	200		300	mW	
Junction temperature	Tj	150			°C	
Storage temperature	Tstg	-55 to +150			°C	

●Electrical characteristics (Ta=25°C)

Parameter	Symbol	Min.	Тур.	Max.	Unit	Conditions	
Input voltage	VI(off)	-	-	0.5	V	Vcc=5V, Io=100μA	
	V _{I(on)}	2	_	_	V	Vo=0.3V, Io=10mA	
Output voltage	V _{O(on)}	_	40	80	mV	lo/l≔50mA/2.5mA	
Input current	lı	_	_	1.3	mA	V _I =5V	
Output current	IO(off)	_	_	0.5	μΑ	Vcc=15V, V⊫0V	
DC current gain	Gı	70	_	_	_	Vo=5V, Io=50mA	
Input resistance	R ₁	4.76	6.8	8.84	kΩ	-	
Resistance ratio	R2/R1	0.8	1	1.2	_	-	
Transition frequency	f⊤	_	200	_	MHz	VcE=10V, IE= -50mA, f=100MHz	
Output "ON" resistance	Ron	-	1.0	-	Ω	VI=7V, RL=1kΩ, f=1kHz	

^{*}Transition frequency of the device

Packaging specifications

	Package	UMT3	SMT3	SPT
Part No.	Packaging type	Taping	Taping	Taping
	Code	T106	T146	TP
	Basic ordering unit (pieces)	3000	3000	5000
DTC363EU		0	-	-
DTC363EK			0	_
DTC363ES		_	ı	0

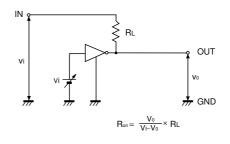


Fig.1 Input "ON" resistance (Ron) measurement circuit

●Ron measurement circuit

Electrical characteristic curves

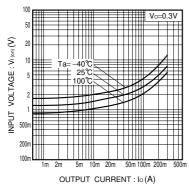


Fig.2 Input voltage vs. output current (ON characteristics)

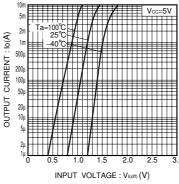


Fig.3 Output current vs. input voltage (OFF characteristics)

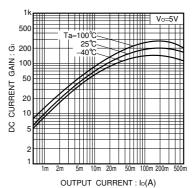


Fig.4 DC current gain vs. output

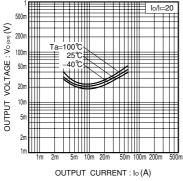


Fig.5 Output voltage vs. output current

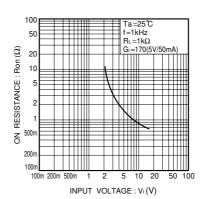


Fig.6 "ON" resistance vs. input voltage

Notes

- No technical content pages of this document may be reproduced in any form or transmitted by any
 means without prior permission of ROHM CO.,LTD.
- The contents described herein are subject to change without notice. The specifications for the
 product described in this document are for reference only. Upon actual use, therefore, please request
 that specifications to be separately delivered.
- Application circuit diagrams and circuit constants contained herein are shown as examples of standard use and operation. Please pay careful attention to the peripheral conditions when designing circuits and deciding upon circuit constants in the set.
- Any data, including, but not limited to application circuit diagrams information, described herein are intended only as illustrations of such devices and not as the specifications for such devices. ROHM CO.,LTD. disclaims any warranty that any use of such devices shall be free from infringement of any third party's intellectual property rights or other proprietary rights, and further, assumes no liability of whatsoever nature in the event of any such infringement, or arising from or connected with or related to the use of such devices.
- Upon the sale of any such devices, other than for buyer's right to use such devices itself, resell or
 otherwise dispose of the same, no express or implied right or license to practice or commercially
 exploit any intellectual property rights or other proprietary rights owned or controlled by
- ROHM CO., LTD. is granted to any such buyer.
- Products listed in this document are no antiradiation design.

The products listed in this document are designed to be used with ordinary electronic equipment or devices (such as audio visual equipment, office-automation equipment, communications devices, electrical appliances and electronic toys).

Should you intend to use these products with equipment or devices which require an extremely high level of reliability and the malfunction of with would directly endanger human life (such as medical instruments, transportation equipment, aerospace machinery, nuclear-reactor controllers, fuel controllers and other safety devices), please be sure to consult with our sales representative in advance.

About Export Control Order in Japan

Products described herein are the objects of controlled goods in Annex 1 (Item 16) of Export Trade Control Order in Japan.

In case of export from Japan, please confirm if it applies to "objective" criteria or an "informed" (by MITI clause) on the basis of "catch all controls for Non-Proliferation of Weapons of Mass Destruction.

