

Chipsmall Limited consists of a professional team with an average of over 10 year of expertise in the distribution of electronic components. Based in Hongkong, we have already established firm and mutual-benefit business relationships with customers from, Europe, America and south Asia, supplying obsolete and hard-to-find components to meet their specific needs.

With the principle of "Quality Parts, Customers Priority, Honest Operation, and Considerate Service", our business mainly focus on the distribution of electronic components. Line cards we deal with include Microchip, ALPS, ROHM, Xilinx, Pulse, ON, Everlight and Freescale. Main products comprise IC, Modules, Potentiometer, IC Socket, Relay, Connector. Our parts cover such applications as commercial, industrial, and automotives areas.

We are looking forward to setting up business relationship with you and hope to provide you with the best service and solution. Let us make a better world for our industry!



Contact us

Tel: +86-755-8981 8866 Fax: +86-755-8427 6832

Email & Skype: info@chipsmall.com Web: www.chipsmall.com

Address: A1208, Overseas Decoration Building, #122 Zhenhua RD., Futian, Shenzhen, China











- Compact and low profile
- RoH Compliant (2011/65/EU)
- Lead Finish: Au

CSM-8M SMD QUARTZ CRYSTAL

The CSM-8M is a miniature SMD Crystal with a 7.0 x 5.0 mm footprint. This seam welded metal lid/ceramic package crystal is ideal for PCMIA ethernet and fax modem card applications.

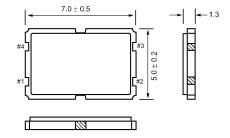
OPERATING CONDITIONS / ELECTRICAL CHARACTERISTICS

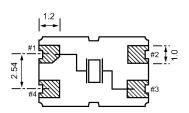
PARAMETERS	CONDITIONS		CSM-8N		UNITS	
		MIN	TYP	MAX		
Frequency Range		6.000		100.000	MHz	
Frequency Tolerance	at +25°C			± 30 *	ppm	
Frequency Stability	-10 to +70°C			± 50 *	ppm	
Shunt Capacitance				5	pF	
Load Capacitance	Specify in P/N	8	20	Series	pF	
Drive Level				100	μW	
Operating Temperature	Standard *	-10		+70	°C	
Storage Temperature		-55		+125	°C	
Aging (Per Year)	@ +25°C ±3°C			±5	ppm	

EQUIVALENT SERIES RESISTANCE/MODE OF OSCILLATION

FREQUENCY RANGE (MHz)	MODE OF OSC	MAX ESR Ω	FREQUENCY RANGE (MHz)	MODE OF OSC	MAX ESR Ω
6.000 ~ 7.999	Fundamental	70	16.000 ~ 42.000	Fundamental	40
8.000 ~ 15.999	Fundamental	60	28.000 ~ 100.000	3rd OT	60

DIMENSIONS (mm)





Pad Connections			
1	In/Out		
2	**Gnd		
3	In/Out		
4	**Gnd		

** Pad 2 & 4 is tied to metal cover and can be tied to ground or no connected

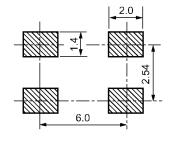


Figure 2) Suggested Land Pattern

Figure 1) Top, Side, Bottom and End views

PART NUMBERING GUIDE: Example ECS-200-20-20B-TR

ECS - Frequency Abbreviation - Load Capacitance - Package

200 = 20.000 MHz See P/N Guide

20 =20 pF S=Series 20BM = CSM-8M

Custom Options * Stability Tolerance Temp Range Blank = Std Blank = Std Blank = Std $A = \pm 25 ppm$ $D = \pm 100 ppm$ J = ± 20 ppm $E = \pm 50 ppm$ $R = \pm 15 ppm$ $G = \pm 30 ppm$

> $H = \pm 25 ppm$ $T = \pm 20 \text{ ppm}$

 $W = \pm 15 ppm$

 $K = \pm 10 ppm$

 $M = -20 \sim +70^{\circ}C$ $N = -40 \sim +85^{\circ}C$ $P = -40 \sim +105$ °C $S = -40 \sim +125$ °C U = -55 ~ +125°C TR= Tape & Reel 1K/Reel

Packaging

*Consult Factory for available stability options over extended temp range.

Rev. 2/16

 $C = \pm 10 ppm$