

Chipsmall Limited consists of a professional team with an average of over 10 year of expertise in the distribution of electronic components. Based in Hongkong, we have already established firm and mutual-benefit business relationships with customers from, Europe, America and south Asia, supplying obsolete and hard-to-find components to meet their specific needs.

With the principle of "Quality Parts, Customers Priority, Honest Operation, and Considerate Service", our business mainly focus on the distribution of electronic components. Line cards we deal with include Microchip, ALPS, ROHM, Xilinx, Pulse, ON, Everlight and Freescale. Main products comprise IC, Modules, Potentiometer, IC Socket, Relay, Connector. Our parts cover such applications as commercial, industrial, and automotives areas.

We are looking forward to setting up business relationship with you and hope to provide you with the best service and solution. Let us make a better world for our industry!



Contact us

Tel: +86-755-8981 8866 Fax: +86-755-8427 6832

Email & Skype: info@chipsmall.com Web: www.chipsmall.com

Address: A1208, Overseas Decoration Building, #122 Zhenhua RD., Futian, Shenzhen, China











- -40 ~ +85°C Temp Range
- 5 x 7 mm Footprint
- Pb Free/RoHS Compliant
- ± 50 ppm Stability

ECS-3951M/3953M-BN SMD CLOCK OSCILLATOR

ECS-3951M-BN (5.0V) and ECS-3953M-BN (3.3V) Industrial Grade (-40 to +85°C) miniature SMD oscillators . Ideal for today's high temperature range applications.

OPERATING CONDITIONS / ELECTRICAL CHARACTERISTICS

DADAMETERO	CONDITIONS	ECS-3951M-BN (+5V)			ECS-3953M-BN (+3.3V)			CTIMIL
PARAMETERS		MIN	TYP	MAX	MIN	TYP	MAX	UNITS
Frequency Range		1.800		125.00	1.800		125.00	MHz
Operating Temperature		-40		+85	-40		+85	°C
Storage Temperature		-55		+125	-55		+125	°C
Supply Voltage	VDD	+4.5	+5.0	+5.5	+2.97	+3.3	+3.63	VDC
Frequency Stability *	Option B			± 50			± 50	ppm
Input Current	1.800 to 36.000 MHz			20			15	mA
	36.100 to 70.000 MHz			55			25	mA
	70.100 to 100.000 MHz			60			30	mA
	100.100 to 125.000 MHz			65			35	mA
Output Symmetry	@ 50% VDD level			40/60			40/60	%
Discount Fall Times	1.800 to 70.000 MHz			15			5	ns
Rise and Fall Times	70.001 to 125.000 MHz			5			5	ns
"0" level	VOL			10% VDD			10% VDD	VDC
"1" level	VOH	90% VDD			90% VDD			VDC
Output Load	HCMOS			30			15	pF
Startup time	1.800 to 36.000 MHz			5			5	ms
	36.100 to 70.000 MHz			10			10	ms
	70.100 to 100.000 MHz			15			15	ms
Disable delay time				100			100	ns
ECS-3953M-BN is also compatible with a	supply voltage of +3.0V DC ±0.3V.			•				

DIMENSIONS (mm)

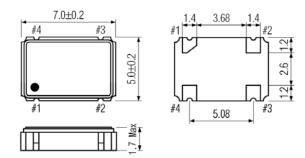


Figure 1) Top, Side and Bottom views

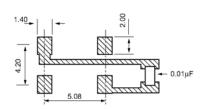


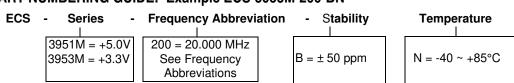
Figure 2) Suggested Land Pattern

Pin Connections						
Pin #1	Tri-State					
Pin #2	Ground					
Pin #3	Output					
Pin #4	VDD					

Tri-State Control Voltage					
Pad 1	Pad 3				
Open	Oscillation				
+2.2V Min	Oscillation				
+0.8V Max	No Oscillation				

Note: Internal crystal oscillation to be halted (Pin #1=VIL)

PART NUMBERING GUIDE: Example ECS-3953M-200-BN



^{*} Note: Inclusive of 25°C tolerance, operating temperature, input voltage change, aging, shock and vibration.