

Chipsmall Limited consists of a professional team with an average of over 10 year of expertise in the distribution of electronic components. Based in Hongkong, we have already established firm and mutual-benefit business relationships with customers from, Europe, America and south Asia, supplying obsolete and hard-to-find components to meet their specific needs.

With the principle of "Quality Parts, Customers Priority, Honest Operation, and Considerate Service", our business mainly focus on the distribution of electronic components. Line cards we deal with include Microchip, ALPS, ROHM, Xilinx, Pulse, ON, Everlight and Freescale. Main products comprise IC, Modules, Potentiometer, IC Socket, Relay, Connector. Our parts cover such applications as commercial, industrial, and automotives areas.

We are looking forward to setting up business relationship with you and hope to provide you with the best service and solution. Let us make a better world for our industry!



## Contact us

Tel: +86-755-8981 8866 Fax: +86-755-8427 6832

Email & Skype: info@chipsmall.com Web: www.chipsmall.com

Address: A1208, Overseas Decoration Building, #122 Zhenhua RD., Futian, Shenzhen, China

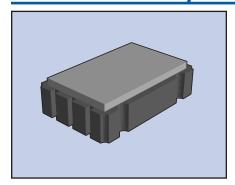






# ECS-3951M/3953M SERIES SMD CLOCK OSCILLATOR





The ECS-3951M (5V) and ECS-3953M (3.3V) Series are miniature, crystal controlled, low current clock oscillators in a ceramic SMD package. Package is seam welded with a metal lid. The low profile package is ideal for today's advanced portable PC and instrumentation designs.

#### **FEATURES**

- 3.3 or 5.0V version
- Low power consumption
- Standby function
- · Seam welded package
- Tape & Reel (1,000 pcs)
- PbFree/RoHS Compliant



#### PART NUMBERING GUIDE

PACKAGE TYPE FREQUENC		FREQUENCY (50.0 MHz)		STABILITY TOLERANCE (±50 PPM)
ECS-3951M	_	500	_	В

Sample Part Number: ECS-3951M-500-B

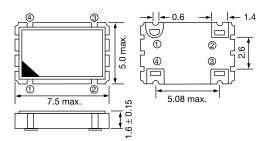
#### **OPERATING CONDITIONS/ELECTRICAL CHARACTERISTICS**

D.D.1.1.575D.0	CONDITIONS	ECS-3951M (5V)			E	ECS-3953M (3.3V)*		
PARAMETERS		MIN	TYP	MAX	MIN	TYP	MAX	UNITS
FREQUENCY RANGE		1.800		125.0	1.800		125.00	MHz
TEMPEDATURE DANIOE	Operating	-10		+70	-10		+70	°C
TEMPERATURE RANGE	Storage	-55		+125	-55		+125	°C
SUPPLY VOLTAGE		+4.5	+5.0	+5.5	+3.0	+3.3	+3.6	V DC
	Standard	-100	±40	+100	-100	±40	+100	PPM
FREQUENCY STABILITY**	Option (B)	-50		+50	-50		+50	PPM
	Option (C)	-25		+25	-25		+25	PPM
	1.8 ~ 36.0 MHz			20			15	mA
	36.0 ~ 70.0 MHz			55			25	mA
INPUT CURRENT	70.0 ~ 100.0 MHz			60			30	mA
	100.0 ~ 125.0 MHz			65			30	
OUTPUT SYMMETRY	@ 1/2 Vcc Level	40/60	50 ±4	60/40	40/60	50 ±4	60/40	%
DIOE AND EAST TIMES	1.8 ~ 70.0 MHz			15			5	nS
RISE AND FALL TIMES	70.0 ~ 125.0 MHz			5			5	nS
LOGIC "0" LEVEL	Vcc x 0.1V max.							
LOGIC "1" LEVEL	Vcc x 0.9V min.							
LOAD	HCMOS			30			15	pF
	1.8 ~ 36.0 MHz			5			5	ms
START-UP TIME	36.0 ~ 70.0 MHz			10			10	ms
	70.0 ~ 100.0 MHz			15			15	ms
CUITDUT CUIDDENT (IOL)	VOL=0.5V/0.33			4			4	mA
OUTPUT CURRENT (IOH)	VOL=4.5V/2.97V			-4			-4	mA
ENABLE/DISABLE TIME				100			100	ns

<sup>\*</sup> ECS-3953M is also compatible with a supply voltage of +3.0V DC ±0.3V

Note: A 0.01 µF bypass capacitor should be placed between VCC (Pin 4) and GND (Pin 2) to minimize power line noise.

### PACKAGE DIMENSIONS (mm)



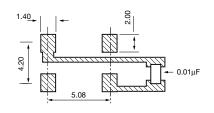


Figure 1) ECS-3951M/3953M T	Top, Side and Bottom views
-----------------------------	----------------------------

Figure 2) Land Pattern

ı	PIN	PIN CONNECTIONS			
	#1	TRI-STATE***			
	#2	GND			
	#3	OUTPUT			
ı	#4	Vcc			

ECS-3951M/3953M Standby Control Voltage				
PIN #1 = OPEN***	#3 = OSCILLATION			
PIN #1 = +2.2V MIN	#3 = OSCILLATION			
PIN #1 = 0.8V MAX	#3 = HIGH IMPEDANCE			

ECS, INC. INTERNATIONAL 1105 S. RIDGEVIEW, OLATHE, KS 66062 • 913-782-7787 • 800-237-1041 • FAX 913-782-6991 • WWW.ECSXTAL.COM

<sup>\*\*</sup> Inclusive of 25°C tolerance, operating temperature range, input voltage change, load change, aging shock and vibration.

\*\*\* An internal pullup resistor from pin 1 to 4 allows active output if pin 1 is left open.