

Chipsmall Limited consists of a professional team with an average of over 10 year of expertise in the distribution of electronic components. Based in Hongkong, we have already established firm and mutual-benefit business relationships with customers from, Europe, America and south Asia, supplying obsolete and hard-to-find components to meet their specific needs.

With the principle of "Quality Parts, Customers Priority, Honest Operation, and Considerate Service", our business mainly focus on the distribution of electronic components. Line cards we deal with include Microchip, ALPS, ROHM, Xilinx, Pulse, ON, Everlight and Freescale. Main products comprise IC, Modules, Potentiometer, IC Socket, Relay, Connector. Our parts cover such applications as commercial, industrial, and automotives areas.

We are looking forward to setting up business relationship with you and hope to provide you with the best service and solution. Let us make a better world for our industry!



Contact us

Tel: +86-755-8981 8866 Fax: +86-755-8427 6832

Email & Skype: info@chipsmall.com Web: www.chipsmall.com

Address: A1208, Overseas Decoration Building, #122 Zhenhua RD., Futian, Shenzhen, China











- ▶ 2.6 mm Height
- Industry Std. Footprint
- ► Pb Free/RoHS Compliant

CSM-7SSX Low Profile SMD Crystal

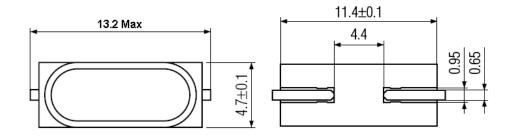
OPERATING CONDITIONS / ELECTRICAL CHARACTERISTICS

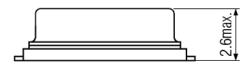
| PARAMETERS | CONDITIONS | CSM-7SSX | | | UNITS | |
|-----------------------|----------------|----------|-----|--------|-------|--|
| | | MIN | TYP | MAX | UNITS | |
| Frequency Range | | 3.57 | | 50.000 | MHz | |
| Frequency Tolerance | at +25°C | | | ± 30 | ppm | |
| Frequency Stability | -10 to +70°C | | | ± 50 | ppm | |
| Shunt Capacitance | | | | 5 | pF | |
| Load Capacitance | Specify in P/N | 10 | 20 | Series | pF | |
| Drive Level | | | | 500 | μW | |
| Operating Temperature | | -10 | | +70 | °C | |
| Storage Temperature | | -40 | | +105 | °C | |
| Aging (Per Year) | @ +25°C ±3°C | | | ±5 | ppm | |

EQUIVALENT SERIES RESISTANCE/MODE OF OSCILLATION

| FREQUENCY RANGE (MHz) | MODE OF OSC | MAX ESR Ω | FREQUENCY RANGE (MHz) | MODE OF OSC | MAX ESR Ω |
|-----------------------|-------------|-----------|-----------------------|--------------|-----------|
| 3.57 ~ 4.999 | Fundamental | 150 | 13.000 ~ 19.999 | Fundamental | 50 |
| 5.000 ~ 5.999 | Fundamental | 120 | 20.000 ~ 30.000 | Fundamental | 40 |
| 6.000 ~ 6.999 | Fundamental | 100 | 26.000 ~ 39.999 | 3rd Overtone | 100 |
| 7.000 ~ 8.999 | Fundamental | 80 | 40.000 ~ 50.000 | 3rd Overtone | 80 |
| 9.000 ~ 12.999 | Fundamental | 60 | | | |

DIMENSIONS (mm)





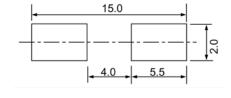


Figure 1) Top, Side and Bottom views

Figure 2) Suggested Land Pattern

PART NUMBERING GUIDE: Example ECS-200-20-5PVX

ECS - Frequency Abbreviation - Load Capacitance - Package

200 = 20.000 MHz See P/N Guide 20 =20 pF S=Series 5PVX = CSM-7SSX