imall

Chipsmall Limited consists of a professional team with an average of over 10 year of expertise in the distribution of electronic components. Based in Hongkong, we have already established firm and mutual-benefit business relationships with customers from, Europe, America and south Asia, supplying obsolete and hard-to-find components to meet their specific needs.

With the principle of "Quality Parts, Customers Priority, Honest Operation, and Considerate Service", our business mainly focus on the distribution of electronic components. Line cards we deal with include Microchip, ALPS, ROHM, Xilinx, Pulse, ON, Everlight and Freescale. Main products comprise IC, Modules, Potentiometer, IC Socket, Relay, Connector. Our parts cover such applications as commercial, industrial, and automotives areas.

We are looking forward to setting up business relationship with you and hope to provide you with the best service and solution. Let us make a better world for our industry!



Contact us

Tel: +86-755-8981 8866 Fax: +86-755-8427 6832 Email & Skype: info@chipsmall.com Web: www.chipsmall.com Address: A1208, Overseas Decoration Building, #122 Zhenhua RD., Futian, Shenzhen, China



EE-SB5M/SB5MC/SB5V/SB5VC/SB5V-E

Photomicrosensor with 80-mA Switching Capacity that can be Built into Equipment

- Built-in amplifier with NPN output
- Models available with 5- to 12-VDC and 5to 15-VDC input
- CMOS- and TTL-compatible
- 19-mm sensing distance (EE-SB5V-E)
- Model with easy adjustment with an external sensitivity adjuster (EE-SB5V)
- Connectors available (EE-1001/1006)
- Convert to PNP output with EE-2002 conversion connector



Ordering Information _

Appearance	Sensing method	Sensing distance	Output configuration	Weight	Part number
	Diffuse	5 mm	Light-ON	Approx. 3.0 g	EE-SB5M
			Dark-ON		EE-SB5MC
			Light-ON		EE-SB5V
UUUU			Dark-ON		EE-SB5VC
		19 mm	Light-ON	Approx. 2.8 g	EE-SB5V-E

ACCESSORIES

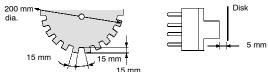
Name	Part number
Solder connector	EE-1001
Connector with 2 m cable	EE-1006

Specifications _____

■ RATINGS

Item		Diffuse				
		EE-SB5M	EE-SB5MC	EE-SB5V(-E)	EE-SB5VC	
Supply voltage		5 to 12 VDC ±10%, ripple (p-p): 10% max.		5 to 15 VDC ±10%,	5 to 15 VDC ±10%, ripple (p-p): 10% max.	
Current consumption		36 mA max.		48 mA max. (DC cu	48 mA max. (DC current: I _F = 25 mA)	
Maximum forward direct current (I _F)		—		30 mA max.	30 mA max.	
Forward voltage (V _F)		—		1.5 V max. (I _F = 30	1.5 V max. (I _F = 30 mA)	
Reverse voltage (V _R)		_		4 V max.	4 V max.	
Standard reference object		White paper with reflection factor of 90% (standard sensing object: 15 x 15 mm)				
Differential distance		0.1 mm				
Control output		At 5 to 24 VDC: 80-mA load current (I_C) with a residual voltage of 0.8 V max. When driving TTL: 40-mA load current (I_C) with a residual voltage of 0.4 V max.				
Output configuration	Transistor on output stage without detecting object	OFF	ON	OFF	ON	
	Transistor on output stage with detecting object	ON	OFF	ON	OFF	
Response frequency (See note)		50 Hz				
Connecting method		EE-1001/1006 Connectors; soldering terminals/cordset				
Light source		GaAs infrared LED with a peak wavelength of 940 nm				
Receiver		Si photo-transistor with a sensing wavelength of 850 nm max.				

Note: The response frequency was measured by detecting the following disks rotating.



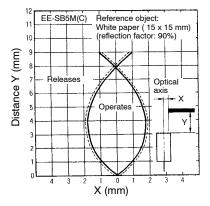
■ CHARACTERISTICS

Ambient temperature Operating		-25°C to 55°C (-13°F to 131°F)	
	Storage	-30°C to 80°C (-22°F to 176°F)	
Ambient humidity Operating 45% to 8		45% to 85%	
	Storage	35% to 95%	
Vibration resistance		Destruction: 20 to 2,000 Hz (with a peak acceleration of 20G's), 1.5-mm double amplitude for 4 min each in X, Y, and Z directions	
Shock resistance		Destruction: 500 m/s ² for 3 times each in X, Y, and Z directions	
Soldering heat resistance		$260^{\circ}\pm5^{\circ}C$ (See Note.) when the portion between the tip of the terminals and the position 1.5 mm from the terminal base is dipped into the solder for 10 ± 1 seconds	

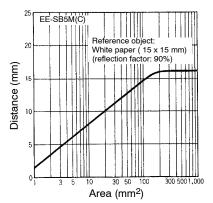
Note: This conforms to MIL-STD-750-2031-1.

Engineering Data _

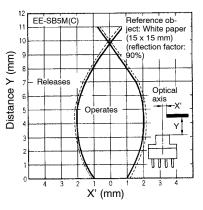
OPERATING RANGE (TYPICAL 1)



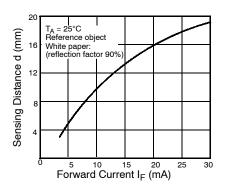
SENSING DISTANCE VS. OBJECT **AREA (TYPICAL)**



OPERATING RANGE (TYPICAL 2)



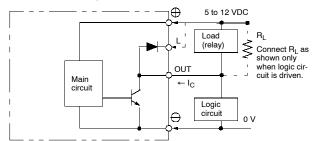
SENSING DISTANCE VS. IF EE-SB5V-E (TYPICAL)



Operation

INTERNAL/EXTERNAL CIRCUIT DIAGRAMS

EE-SB5M(C) Light-ON/Dark-ON

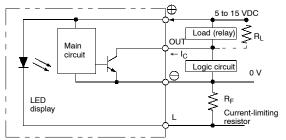


TIMING CHART


Light-ON



EE-SB5V(C), EE-SB5V-E Light-ON/Dark-ON



Dark-ON

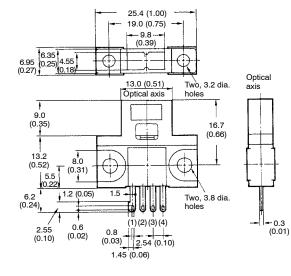


Dimensions

Unit: mm (inch)

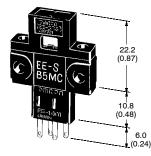
EE-SB5M(C), EE-SB5V(C), EE-SB5V-E

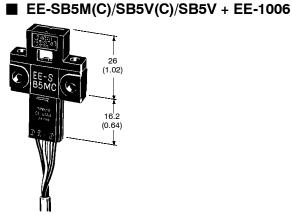




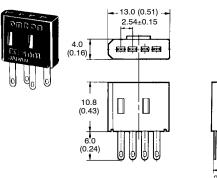
٦	Terminal Arrangement			
	(1)	θ	V _{CC}	
	(2)	L	L	
	(3)	OUT	OUTPUT	
	(4)	Φ	GND (0 V)	

EE-SB5M(C)/SB5V(C)/SB5V-E + EE-1001



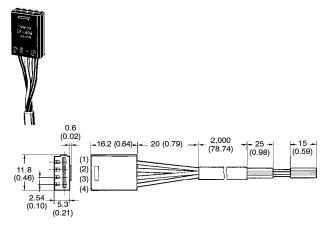


■ EE-1001 SOLDER CONNECTOR





■ EE-1006 CONNECTOR WITH CABLE



Terminal Arrangement

(1)	Red (Brown)	\oplus	V _{CC}
(2)	Yellow (Pink)	L	L
(3)	White (Black)	OUT	OUTPUT
(4)	Black (Blue)	Φ	GND (0 V)

IEC colors are shown in parentheses.

EE-SB5M/SB5MC/SB5V/SB5VC/SB5V-E ---- OMRON ---- EE-SB5M/SB5MC/SB5V/SB5VC/SB5V-E

Note: Supply 5 to 12 V to the EE-SB5M(C). Wire as shown by the following diagram if the supply voltage exceeds 12 V.



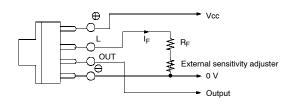
Note: Z is the internal impedance between the positive and negative terminals.

Model	V _{CC} (2)	Ζ (Ω)
EE-SB5M(C)	5 to 12 V	360

Precautions _____

Refer to the Technical Information Section for general precautions.

An external sensitivity adjuster can be connected to the EE-SB5V(C), EE-SB5V-E Photomicrosensor. When connecting the sensitivity adjuster, insert resistor $R_{\rm F}$ (current-limiting resistor), as shown by the diagram. The value of $R_{\rm F}$ is obtainable as follows:



 $R_F > (V_{CC} - 1.5 V)/30 mA$

Note: The EE-SB5V(C) and EE-SB5V-E have no constant current circuit to protect the LED. For this reason, the LED will be damaged by excessive current applied to the positive terminal. To prevent potential LED damage, connect a current-limiting resistor, as shown previously.

NOTE: DIMENSIONS SHOWN ARE IN MILLIMETERS. To convert millimeters to inches divide by 25.4.



OMRON ON-LINE

Global - http://www.omron.com USA - http://www.omron.com/oei Canada - http://www.omron.com/oci OMRON CANADA, INC. 885 Milner Avenue Toronto, Ontario M1B 5V8

416-286-6465

Cat. No. GC APMS-1

09/02

Specifications subject to change without notice.