# mail

Chipsmall Limited consists of a professional team with an average of over 10 year of expertise in the distribution of electronic components. Based in Hongkong, we have already established firm and mutual-benefit business relationships with customers from, Europe, America and south Asia, supplying obsolete and hard-to-find components to meet their specific needs.

With the principle of "Quality Parts, Customers Priority, Honest Operation, and Considerate Service", our business mainly focus on the distribution of electronic components. Line cards we deal with include Microchip, ALPS, ROHM, Xilinx, Pulse, ON, Everlight and Freescale. Main products comprise IC, Modules, Potentiometer, IC Socket, Relay, Connector. Our parts cover such applications as commercial, industrial, and automotives areas.

We are looking forward to setting up business relationship with you and hope to provide you with the best service and solution. Let us make a better world for our industry!



# Contact us

Tel: +86-755-8981 8866 Fax: +86-755-8427 6832 Email & Skype: info@chipsmall.com Web: www.chipsmall.com Address: A1208, Overseas Decoration Building, #122 Zhenhua RD., Futian, Shenzhen, China





## SINGLE COLOR LED

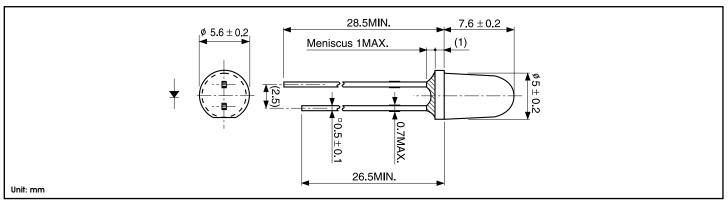
5mm Round Shape



### **D\_5304X / F\_5364X Series**

BRIGHT<u>NESS</u>COLOR HIGH

#### **Outline Dimensions**



#### Absolute Maximum Ratings

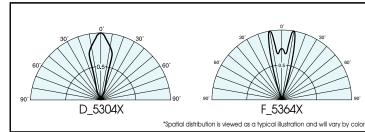
Item		Blue	Blue Green	Green	Yel	low	Ora	nge	Re	Units			
	Symbol	DB	DC	DG	EFY	FY	EFA	FA	EFR	FR			
Power Dissipation	Pd	100	100	100	125	125	125	125	125	125	mW		
Forward Current	F	25	25	25	50	50	50	50	50	50	mA		
Peak Forward Current	FM	60	60	60	200	200	200	200	200	200	mA		
Reverse Voltage	VR	5	5	5	5	5	5	5	5	5	V		
Operating Temperature	Topr	-40 to +85											
Storage Temperature	Tstg	-40 to +100											
Derating (DC)*	F		0.33		67		mA/°C						

 $^{*}$  Ta=25°C, Im applies for the pulse width  $\,$  1msec. and duty cycle  $\,$  1/20 The current derating for operation applies when the temperature is above 25°C  $\,$ 

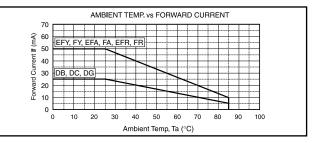
#### **Electro-Optical Characteristics**

Electro-Optical Characteristics *The viewing angle is an average and will vary by color (Ta=25)														(Ta=25°C)		
Part No.	Material	Emitted Color	Lens Color	Luminous Intensity I <sub>V</sub>			Wavelength Spectral Line Peak Dominant Half Width				Forward Voltage Vr			Reverse Current I <sub>R</sub>		Viewing Angle
				MIN.	TYP.	lF	p TYP.	d TYP.	TYP.	IF	TYP.	MAX.	lF	MAX.	Vr	(2 1/2)
DB5304X	InGaN/SiC	Blue	Water Clear	150	300	20	467	470	26	20	3.5	4.0	20	100	5	25°
DC5304X	InGaN/SiC	Blue Green		500	1,000	20	502	505	30	20	3.5	4.0	20	100	5	
DG5304X	InGaN/SiC	Green		500	1,000	20	522	525	30	20	3.5	4.0	20	100	5	
EFY5364X	AllnGaP	Yellow	Clear Pastel Yellow	900	1,280	20	592	590	15	20	1.9	2.4	20	100	5	35°
FY5364X	AIIIIGUF			320	640	20										
EFA5364X	AllnGaP	Orange	Clear Pastel Orange	1,100	1,560	20	609	605	15	20	1.9	2.4	20	100	5	
FA5364X	AIIIIGUP			390	780	20										
EFR5364X		nGaP Red	Clear Pastel Red	820	1,160	20	635	626	15	20	1.9	2.4	20	100	5	
FR5364X	Aingur			290	580	20										
	Units			m	cd	mA		nm		mA		V	mA	μA	V	Deg.

#### Spatial Distribution (x)



#### **Operation Current Derating Chart**



(Ta=25°C)