

Chipsmall Limited consists of a professional team with an average of over 10 year of expertise in the distribution of electronic components. Based in Hongkong, we have already established firm and mutual-benefit business relationships with customers from, Europe, America and south Asia, supplying obsolete and hard-to-find components to meet their specific needs.

With the principle of "Quality Parts, Customers Priority, Honest Operation, and Considerate Service", our business mainly focus on the distribution of electronic components. Line cards we deal with include Microchip, ALPS, ROHM, Xilinx, Pulse, ON, Everlight and Freescale. Main products comprise IC, Modules, Potentiometer, IC Socket, Relay, Connector. Our parts cover such applications as commercial, industrial, and automotives areas.

We are looking forward to setting up business relationship with you and hope to provide you with the best service and solution. Let us make a better world for our industry!



Contact us

Tel: +86-755-8981 8866 Fax: +86-755-8427 6832

Email & Skype: info@chipsmall.com Web: www.chipsmall.com

Address: A1208, Overseas Decoration Building, #122 Zhenhua RD., Futian, Shenzhen, China

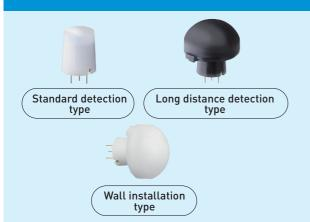






EKMB(WL)series

Current consumption 1/2/6 μ A Digital output



- OLow current consumption for battery-driven applications
- \bigcirc A special differential input circuit design (EKMB 6μ A type only) for applications where a high noise resistance is required (up to GHz range).

Recommended applications

IoT, occupancy sensor module for smart home, battery-driven applications, wireless devices

Lensless type available

 1μ A type: EKMB1100100 6μ A type: EKMB1300100K

2μA type: EKMB1200100

Specifications

Detection performance	Model no.	Current	Lens color	Output type	Detection	Detecti	on area	Detection
Detection periormance	Model no.	consumption	Lens color	Output type	distance	Horizontal	Vertical	zones
Standard detection type	EKMB1101111		White					
	EKMB1101112	1μΑ	Black					
	EKMB1101113		Pearl white					
	EKMB1201111		White					
	EKMB1201112	2μΑ	Black		5m	94°	82°	64
ाम निर्मा गर्म	EKMB1201113		Pearl white					
	EKMB1301111K		White					
	EKMB1301112K	6μ A	Black					
	EKMB1301113K		Pearl white					
Long distance detection type	EKMB1103111		White					
	EKMB1103112	1 <i>µ</i> A	Black					
	EKMB1103113		Pearl white					
	EKMB1203111	2μΑ	White		12m	102°	92°	92
	EKMB1203112		Black	Digital				
	EKMB1203113		Pearl white					
	EKMB1303111K		White					
	EKMB1303112K	6μA	Black					
	EKMB1303113K		Pearl white					
Wall installation type	EKMB1104111		White					
	EKMB1104112	1μΑ	Black					
	EKMB1104113		Pearl white					
	EKMB1204111		White		12m (1st step lens) 6m (2nd step lens)			
	EKMB1204112	2μΑ	Black		3m (3rd step lens) Please refer to page 8 for details.	40°	105°	68
	EKMB1204113		Pearl white					
	EKMB1304111K		White					
	EKMB1304112K	6μA	Black					
	EKMB1304113K		Pearl white					



EKMB1 0 1 0 0 1

- ●PaPIRs motion sensor
- Current consumption in standby mode
 - 1: 1µA / 2: 2µA / 3: 6µA
- ●Detection (Lens)

00: Lensless / 01: 5m distance standard /

03: 12m long distance / 04: Wall installation type

- ●0thers
 - K: $6\mu\text{A}$ / Blank: Other than $6\mu\text{A}$
- Lens color
 - 0: Lensless / 1: White /
 - 2: Black / 3: Pearl white
- Lens
 - 0: Lensless / 1: with lens

Characteristics

■Maximum rated values

Items	Value
Power supply voltage	-0.3 to 4.5V
Ambient temperature	-20 to +60℃ (No frost, no condensation)
Storage temperature	-20 to +70℃

■Electrical Characteristics

Items		Symbol	1µA type 2µA type 6µA type		6µA type	Conditions	
Operating voltage	Max	Vdd	4.0V 2.3V				
Operating voltage	Min	Vuu				_	
Current consumption (in standby mode) Note 1)	Ave	lw	1μΑ	1μΑ 2μΑ 6μΑ		Ambient temperature: 25°C lout=0 Vdd: 3V	
Output current (during detection period) Note 2)	Max	lout	100 <i>µ</i> A			Ambient temperature: 25°C Vout≧Vdd-0.5	
Output voltage (during detection period)	Min	Vout	Vdd-0.5V			Ambient temperature: 25℃ Open at no detection	
Circuit stability time	Ave	Twu	25 sec		_	Ambient temperature: 25℃ lout=0	
(when voltage is applied)	Max	ıwu	210	sec	10 sec, Note 3)	Vdd: 3V	

Note 1) The total current consumption is equal to the current consumption in standby mode (Iw) plus the output current during detection (Iout). For the 1 µA type please note that the average

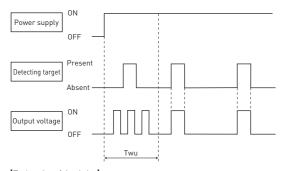
current consumption is 1µA in sleep mode and 1.9µA in standby mode. Please also refer to the timing chart.

Note 2) Please select an output resistors (pull-down concept) in accordance with Vout so that the output current is lower than or equal to 100µA. If the output current is more than 100µA, this may cause false alarms.

Note 3) The sensor temperature has to be constant for the time specified.

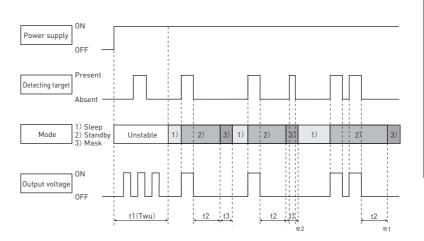
Timing chart

$\blacksquare 2\mu A / 6\mu A$ type



[Explanation of the timing] Twu: Circuit stability time: about 25 sec (typ.) for 2μA type, max. 10 sec for 6μA type. While the circuitry is stabilizing after the power is turned on, the sensor output is not fixed in the ON or OFF state. This is true regardless of whether or not the sensor has detected anything

■1µA type



[Explanation of modes]

Lexpianation of modes;

1) Sleep mode: When the output is OFF. The electrical current consumption is around 1µA.

2) Standby mode: After the sensor's output has reached ON status, the sensor switches to standby mode.

The electrical current consumption gets close to $1.9\mu A$. When the sensor's output returns to its OFF value after the "hold time" has expired, the sensor switches again to sleep mode. Time during which the output is forced to OFF status after the end of the standby mode.

3) Mask mode: (No detection is possible during this period.)

[Explanation of the timing]

t1 (Twu): Circuit stability time: about 25 sec (typ.)
While the circuitry is stabilizing after the power is turned on, the sensor output is not fixed in the ON or OFF state. This is true regardless of whether or not the sensor has detected anything. Standby hold time: about 2.6 sec (typ.) after the last detection of a signal. (**1) Mask time: about 1.3 sec (typ.) During this stage, even if the sensor detects something, the output

will not switch to ON. (%2)

6

Lenses for the EKMB/EKMC series

Dimension (mm)

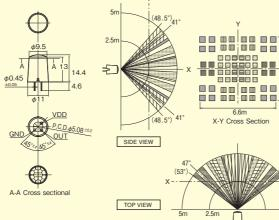
Detection zone

Detection characteristics

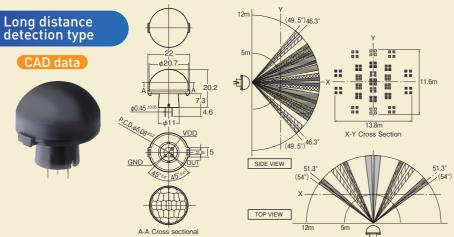
Standard detection type



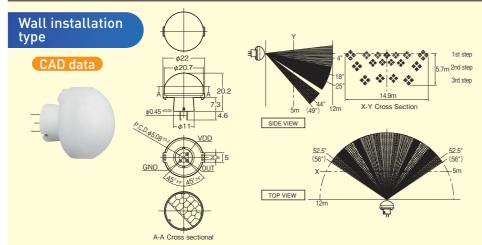




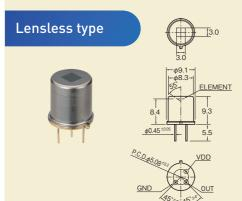
Detection distance	Max. 5m		
Field of view	94°×82°		
Detection zone	64 beams		
Detection condition	•The temperature difference between the target and the surroundings must be higher than 4°C.		
	·Movement speed: 1.0m/s		
	·Target concept: Human body with an approx. size of 700×250mm		
	·Target moving direction: Crossing the detection beam.		



Detection distance	Max. 12m	
Field of view	102°×92°	
Detection zone	92 beams	
Detection condition	The temperature difference between the target and the surroundings must be higher than 4°C.	
	·Movement speed: 1.0m/s	
	·Target concept: Human body with an approx. size of 700×250mm	
	·Target moving direction: Crossing the detection beam.	



Detection distance 2nd step lens Max. 12m 2nd step lens Max. 6m 3rd step lens Max. 3m Field of view Detection zone Detection condition -The temperature difference between the target and the surroundings must be higher than 4°C. -Movement speed: 1.0m/s -Target concept: Human body with an approx. size of 700×250mm -Target moving direction:				
Tield of view Detection condition The temperature difference between the target and the surroundings must be higher than 4°C. Movement speed: 1.0m/s Target concept: Human body with an approx. size of 700×250mm	 1st step lens	Max. 12m		
Field of view Detection zone Detection condition The temperature difference between the target and the surroundings must be higher than 4°C. Movement speed: 1.0m/s Target concept: Human body with an approx. size of 700×250mm	2nd step lens	Max. 6m		
Detection condition Detection condition -The temperature difference between the target and the surroundings must be higher than 4°CMovement speed: 1.0m/s -Target concept: Human body with an approx. size of 700×250mm	3rd step lens	Max. 3m		
Detection condition The temperature difference between the target and the surroundings must be higher than 4°C. Movement speed: 1.0m/s Target concept: Human body with an approx. size of 700×250mm	 40°×105°			
condition between the target and the surroundings must be higher than 4°C. ·Movement speed: 1.0m/s ·Target concept: Human body with an approx. size of 700×250mm	 68 beams			
Crossing the detection beam.	 between the target and the surroundings must be higher than 4°C. Movement speed: 1.0m/s 'Target concept: Human body with an approx. size of 700×250mm 'Target moving direction:			



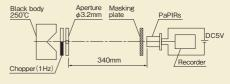




Detection sensitivity Average: 5.6µW/cm Maximum: 7.6µW/cm


 $\ensuremath{\ensuremath{\%}}$ Detection sensitivity is measured by following system

■Test setup



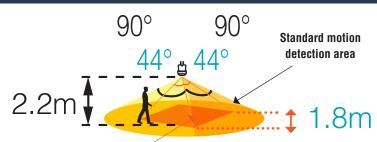
CAD data CAD data can be downloaded from the ((PaPIRs))) PaPIRs WEB site. Panasonic PaPIRs





SATURN LENS - Dual zone







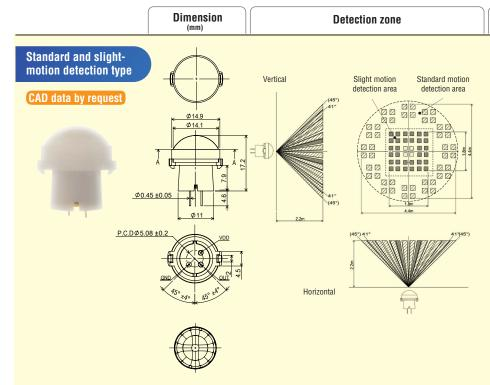
Slight motion detection area

ø4.4m

Standard and slight-motion detection type

Choose by consumption (1µA type:	the current on in standby mode in sleep mode)	1µА	2µА	6µА	170)µA
► Choose	by output		Digital		Digital	Analog
Ohaaaa	White	EKMB1193111	EKMB1293111	EKMB1393111K	EKMC1693111	By request
► Choose lens col	Diagk	EKMB1193112	EKMB1293112	EKMB1393112K	EKMC1693112	By request
	Pearl white	EKMB1193113	EKMB1293113	EKMB1393113K	EKMC1693113	By request

Saturn lens



Detection characteristics

Detection distance	Max. 2.2m*		
Field of	Slight motion	44° x 44°	
view	Standard motion	90° x 90°	
Detection	Slight motion	36	
zone	Standard motion	48	
Detection condition ▲	Slight motion	The temperature difference between the target and the surroundings must be higher than 4°C.	
		• Movement speed: 0.5ms	
		 Target concept: Human head with an approx. size of 200x200mm 	
		 Target moving direction: Crossing the detection beam, 1 zone 	
	Standard motion	The temperature difference between the target and the surroundings must be higher than 4°C.	
		• Movement speed: 1.0ms	
		 Target concept: Human body with an approx. size of 400x200mm 	
		 Target moving direction: Crossing the detection beam, 2 zones 	

- * Under specified detection conditions
- ▲ Please refer to "Caution for use" (page 13) and "Basic principles"(page 13, point 5), for more details