imall

Chipsmall Limited consists of a professional team with an average of over 10 year of expertise in the distribution of electronic components. Based in Hongkong, we have already established firm and mutual-benefit business relationships with customers from, Europe, America and south Asia, supplying obsolete and hard-to-find components to meet their specific needs.

With the principle of "Quality Parts, Customers Priority, Honest Operation, and Considerate Service", our business mainly focus on the distribution of electronic components. Line cards we deal with include Microchip, ALPS, ROHM, Xilinx, Pulse, ON, Everlight and Freescale. Main products comprise IC, Modules, Potentiometer, IC Socket, Relay, Connector. Our parts cover such applications as commercial, industrial, and automotives areas.

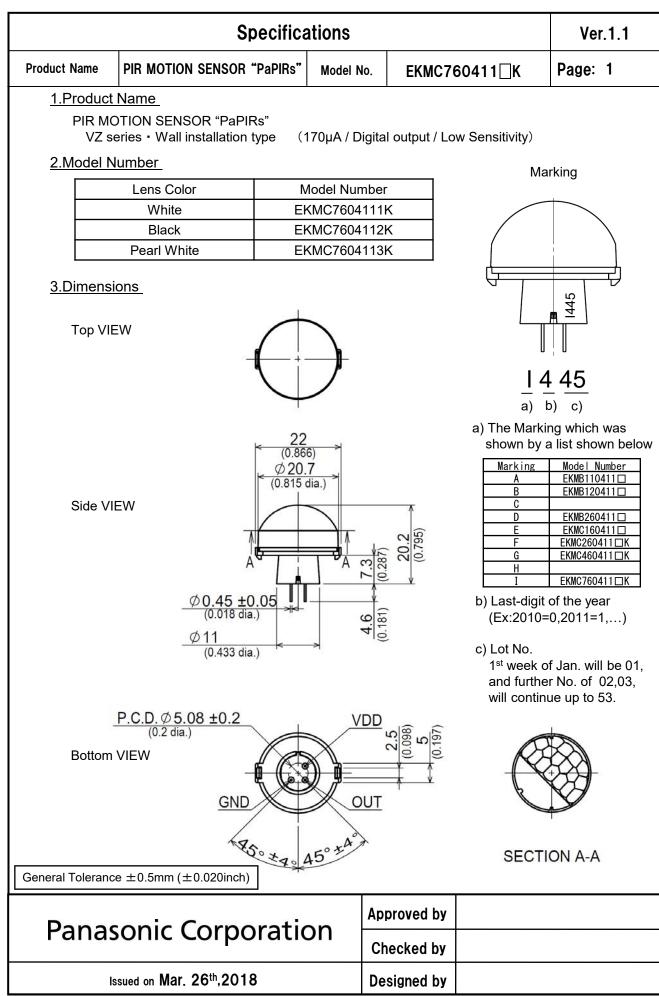
We are looking forward to setting up business relationship with you and hope to provide you with the best service and solution. Let us make a better world for our industry!



Contact us

Tel: +86-755-8981 8866 Fax: +86-755-8427 6832 Email & Skype: info@chipsmall.com Web: www.chipsmall.com Address: A1208, Overseas Decoration Building, #122 Zhenhua RD., Futian, Shenzhen, China





(SKC0410-P01,02,140701)

	Ver.1.1					
Product Name	Page: 2					
4.Characteristics						

4-1 Detection Performance

Conditions for measuring: Ambient temperature=25°C(77° F) Operating voltage=5VDC

		Temperature Difference	Value	Conditions concerning the target
	1 st line	16°C(28.8° F)	Max 17m	
^(Note1) Detection Range	lens	8°C(14.4° F)	Max 12m	1.Movement speed: 1.0m/s
	2 nd line	16°C(28.8° F)	Max 8m	2.Target concept is human body
	lens	8°C(14.4° F)	Max 6m	(Size:Around 700 \times 250mm) 3.Cross perpendicularly for the detection
	3 rd line	16°C(28.8° F)	Max 4m	zone
	lens	8°C(14.4° F)	Max 3m	

Note1:Depending on the temperature difference between the target and the surroundings, detection range will change.

			Value	Notes	
	Horizontal	105°	$(\pm 52.5^{\circ}$)		
Detection Area	Vertical		40 °	Refer to the section 4-5.	
	Detection zones		68		

4-2 Maximum Rated Values

	Value	Unit
Power Supply Voltage	-0.3~7.0	VDC
Usable Ambient Temperature	-20∼+60°C (-4∼+140° F) Do not use in a freezing or condensation environment	
Storage Temperature	-20∼+70°C (-4∼+158° F)	

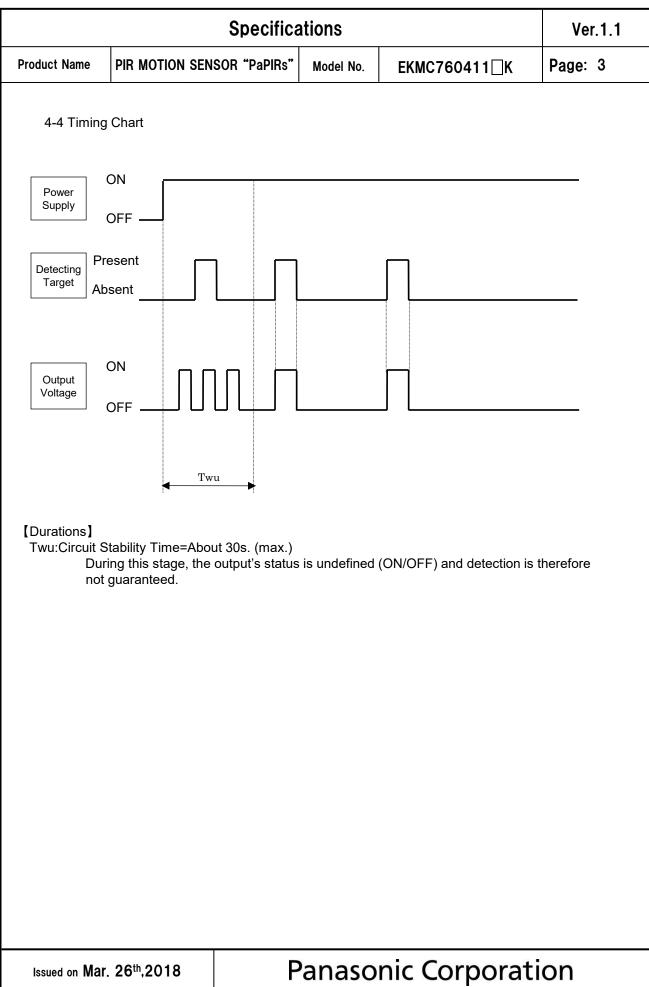
4-3 Electrical Characteristics

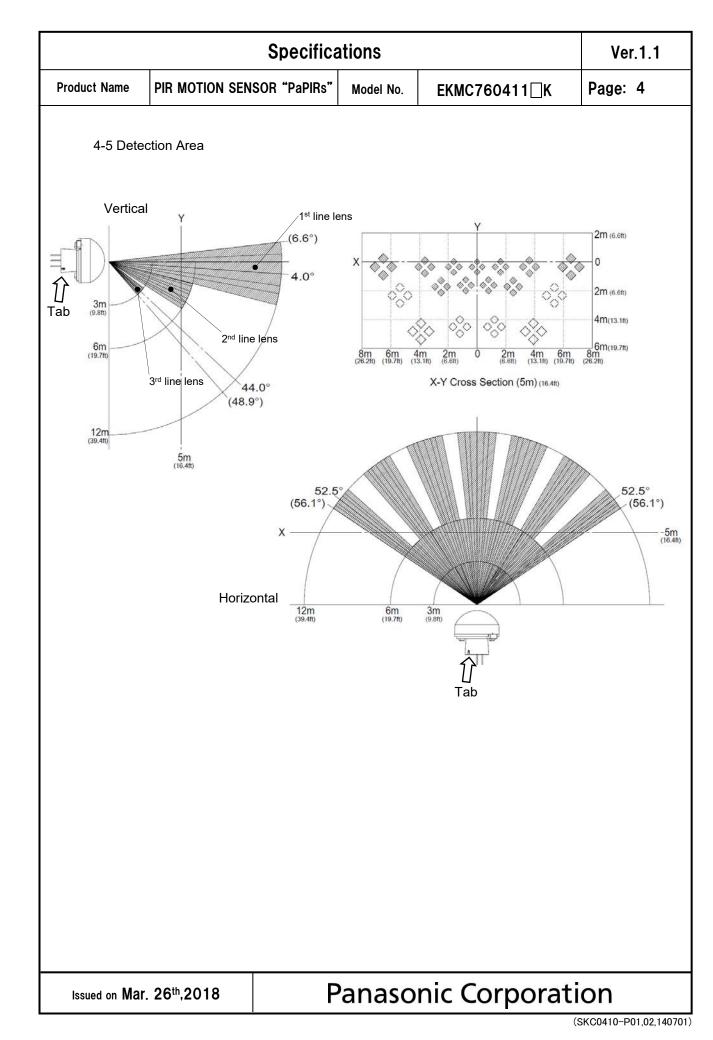
Conditions for Measuring: Ambient temperature=25°C(77°F)

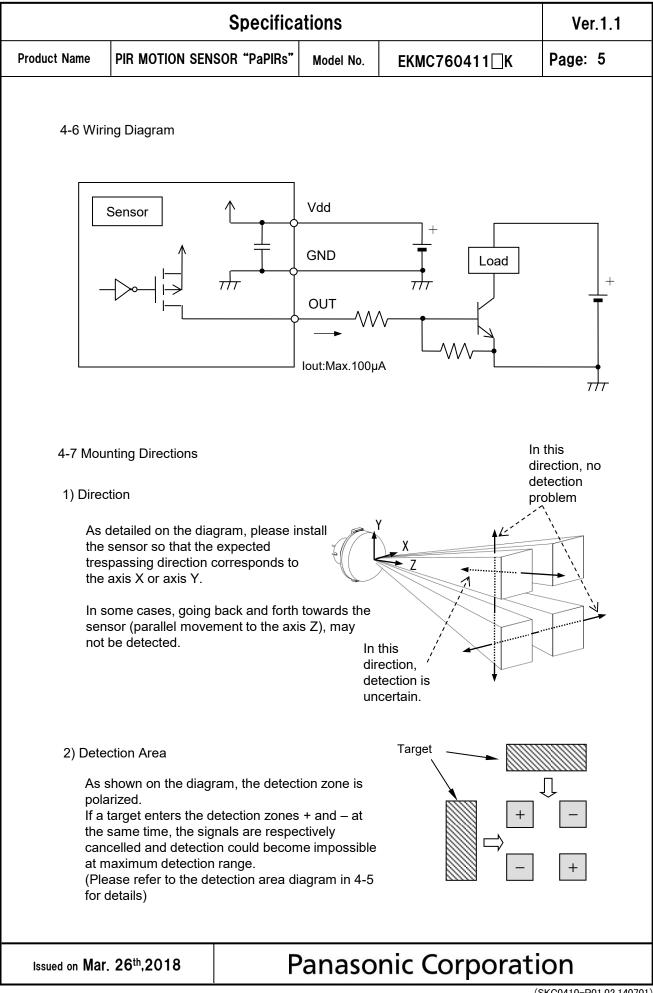
	Symbol	Min	Avg.	Max	Unit	Special mention
Operating Voltage	Vdd	3.0	_	6.0	VDC	—
Electrical Current Consumption	lw	_	170	300	μA	lout=0
Output Current	lout	_	_	100	μA	Vout≧Vdd−0.
Output Voltage	Vout	Vdd-0.5	_	_	VDC	_
Circuit Stability Time (when voltage is applied)	Twu	_	_	30	S	_

Issued on Mar. 26th,2018

Panasonic Corporation







(SKC0410-P01,02,140701)

	Ver.1.1			
Product Name PI	PIR MOTION SENSOR "PaPIRs"	Model No.	EKMC760411⊡K	Page: 6

5. Safety Precautions

Head the following precautions to prevent injury or accidents.

- Do not use these sensors under any circumstance in which the range of their ratings, environment conditions or other specifications are exceeded. Using the sensors in any way which causes their specifications to be exceeded may generate abnormally high levels of heat, emit smoke, etc., resulting in damage to the circuitry and possibly causing an accident.
- 2) Our company is committed to making products of the highest quality and reliability. Nevertheless, all electrical components are subject to natural deterioration, and durability of a product will depend on the operating environment and conditions of use. Continued use after such deterioration could lead to overheating, smoke or fire. Always use the product in conjunction with proper fire-prevention, safety and maintenance measures to avoid accidents, reduction in product life expectancy or break-down.
- Before connecting, check the pin layout by referring to the connector wiring diagram, specifications diagram, etc., to verify that the connector is connected properly. Mistakes made in connection may cause unforeseen problems in operation, generate abnormally high levels of heat, emit smoke, etc., resulting in damage to the circuitry.
- 4) Do not use any motion sensor which has been disassembled or remodeled.
- 5) Failure modes of sensors include short-circuiting, open-circuiting and temperature rises. If this sensor is to be used in equipment where safety is a prime consideration, examine the possible effects of these failures on the equipment concerned, and ensure safety by providing protection circuits or protection devices. Example :
 - Safety equipments and devices
- Traffic signals
- Burglar and disaster prevention

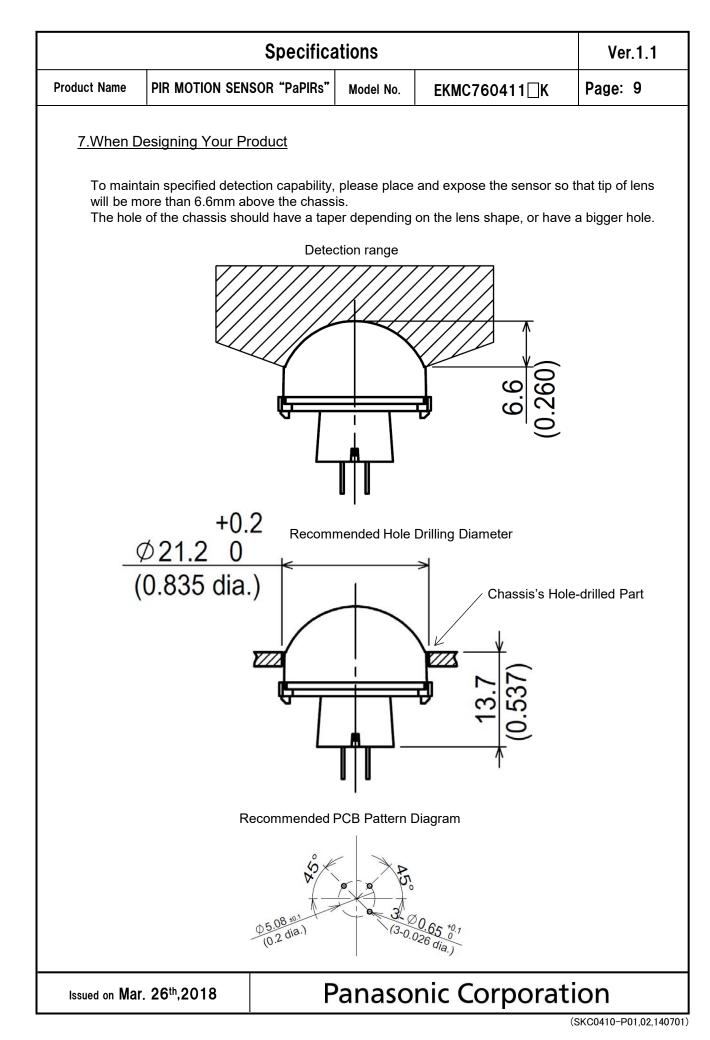
Panasonic Corporation

(SKC0410-P01,02,140701)

	Ver.1.1						
Product Name	PIR MOTION SENSOR "PaPIRs"	Model No.	EKMC760411 []K	Page: 7			
6.Operating Precautions							
6-1 Basic Pr	inciples						
However, i heat sourc	a pyroelectric infrared sensor that t may not detect in the following e. Besides, it could also detect th and reliability of the system may	cases: lack of ie presence o	movement, no temperature f heat sources other than a	human body.			
1) Detecti	ng heat sources other than the h	uman body, s	uch as:				
b) When beam h c) Sudde	animals entering the detection an a heat source for example sun lig hit the sensor regardless inside of n temperature change inside or a VAC, or vapor from the humidifie	ght, incandeso r outside the c around the de	detection area.				
2) Difficult	y in sensing the heat source						
a corre b) Non-m	 a) Glass, acrylic or similar materials standing between the target and the sensor may not allow a correct transmission of infrared rays, b) Non-movement or quick movements of the heat source inside the detection area. (Please refer to 4-1 for details about movement speed.) 						
3) Expans	sion of the detection area						
	f considerable difference in the a area may be wider apart from th	•		temperature,			
4) Malfun	ction / Detection error						
output du	sary detection signal might be ou le to the nature of pyro-electric el strictly, please implement the co	ement. When	the application does not ac	cept such			
6-2 Optima	I Operating Environment Condition	ons					
 6-2 Optimal Operating Environment Conditions 1) Temperature : Please refer to the maximum rated values of 4-2. 2) Humidity Degree : 15~85% Rh (Avoid condensation or freezing of this product) 3) Pressure : 86~106kPa 4) Overheating, oscillations, shocks can cause the sensor to malfunction. 5) This sensor is not waterproof or dustproof. Avoid use in environments subject to excessive moisture, condensation, frost, containing salt air or dust. 6) Avoid use in environments with corrosive gases. 							

Panasonic Corporation

	Specifications						
Product Na	ame	PIR MOTION SEN	SOR "PaPIRs"	Model No.	EKMC760411	Page: 8	
6-3	Handli	ng Cautions					
1)	 Do not solder with a soldering iron above 350°C(662°F), or for more than 3 seconds. This sensor should be hand soldered. 						
2)	To ma	aintain stability of t	he product, alv	ways mount or	n a printed circuit board.		
3)		t use liquids to wa mance.	sh the sensor.	lf washing flu	id gets through the lens, it o	an reduce	
4)	Do no	t use a sensor afte	er it fell on the	ground.			
5)		ensor may be dam ns and be very car			c electricity. Avoid direct ha duct.	nd contact with	
6)		wiring the produc disturbances.	t, always use s	shielded cable	s and minimize the wiring le	ength to prevent	
7)	 7) The inner circuit board could be destroyed by a voltage surge. Use of surge absorption elements is highly recommended. Surge resistance : below the power supply voltage value indicated in the maximum rated values section. 						
8)	Please use a stabilized power supply. Power supply noise can cause operating errors. Noise resistance : $\pm 20V$ or less (Square waves with a width of 50ns or 1µs) To reduce the effect of power supply noise, install a capacitor on the sensor's power supply pin.						
9)	Operating errors can be caused by noise from static electricity, lightning, cell phone, amateur radio, broadcasting offices etc						
10)	Detec	Detection performance can be reduced by dirt on the lens, please be careful.					
11)		The lens is made of soft materials (Polyethylene). Please avoid adding weight or impacts that might change its shape, causing operating errors or reduced performance.					
12)	12) Operating "temperatures" and "humidity level" are suggested to prolong usage. However, they do not guarantee durability or environmental resistance. Generally, high temperatures or high humidity levels will accelerate the deterioration of electrical components. Please consider both the planned usage and environment to determine the expected reliability and length of life of the product.						
13)) Do not attempt to clean this product with any detergent or solvent, such as benzene or alcohol, as these can cause shape or color alterations.						
14)	14) Avoid storage in high, low temperature or liquid environments. As well, avoid storage in environments containing corrosive gas, dust, salty air etc. It could cause performance deterioration and the sensor's main part or the metallic connectors could be damaged.						
15)	 15) Storage conditions Temperature: +5 ~ +40°C (+41 ~ +104° F) Humidity: 30 ~ 75% Please use within 1 year after products delivery. 						
lssued o	n Mar.	26 th ,2018	F	anaso	nic Corporati	on	



	Ver.1.1			
Product Name	PIR MOTION SENSOR "PaPIRs"	Model No.	EKMC760411⊡K	Page: 10

8.Special Notice

As improvements are continually being made, the specifications or design of this product are subject to change without notice.

Please strictly follow the "Safety Precautions" and "Operating Precautions" on the specifications sheet. Normal functioning cannot be expected if used in environments or conditions other than those specified above.

We are deeply committed to providing the highest quality control for this product. Nevertheless:

- For issues not addressed above, we invite you to share your suggestions, or details about your company's usage conditions, installation, specifications, needs of end users, and applications for this sensor.
- 2) To reduce the risk of harm caused by product failure to human life or assets, this product should always be used in conjunction with other safety measures, such as protective circuitry, double layered circuit boards, etc., and used within the guaranteed performance, efficiency or special characteristics values stated in the specification sheet.
- 3) This product is warranted for a period of one year, from date of delivery, applicable only if the product is used in accordance with the precautions mentioned above and the specifications sheet. We will replace or repair at the delivery location any malfunctioning or defective part or entire product if such defect or malfunction is caused by us.

However, the above warranty shall be void in the following circumstances:

- a) Damage caused to something else than the product itself.
- b) Damage or loss resulting during transportation, storage or handling after the date of supply.
- c) Phenomenon unforeseeable in the state of the technology as of the supply date.
- d) Damage caused by natural or unnatural events such as fire, earthquake, flood, or conflicts beyond our control.

Panasonic Corporation