# imall

Chipsmall Limited consists of a professional team with an average of over 10 year of expertise in the distribution of electronic components. Based in Hongkong, we have already established firm and mutual-benefit business relationships with customers from, Europe, America and south Asia, supplying obsolete and hard-to-find components to meet their specific needs.

With the principle of "Quality Parts, Customers Priority, Honest Operation, and Considerate Service", our business mainly focus on the distribution of electronic components. Line cards we deal with include Microchip, ALPS, ROHM, Xilinx, Pulse, ON, Everlight and Freescale. Main products comprise IC, Modules, Potentiometer, IC Socket, Relay, Connector. Our parts cover such applications as commercial, industrial, and automotives areas.

We are looking forward to setting up business relationship with you and hope to provide you with the best service and solution. Let us make a better world for our industry!



## Contact us

Tel: +86-755-8981 8866 Fax: +86-755-8427 6832 Email & Skype: info@chipsmall.com Web: www.chipsmall.com Address: A1208, Overseas Decoration Building, #122 Zhenhua RD., Futian, Shenzhen, China



## **AC-DC Power Supplies**



## 30 Watts

- Compact Size
- Medical Approvals
- Single Outputs from 3.3 to 48 V
- PCB Mount, Open Frame & Chassis Mount
- Encapsulated PCB & Chassis Mount
- Class II
- Peak Load Capability



The EML30 is a series of open frame and encapsulated AC-DC single output power supplies designed for medical applications. The series provides a number of flexible mechanical options including PCB mount, open frame, chassis mount with screw terminals and a DIN Rail option. With approvals to world-wide medical safety standards, compliance with class B for both conducted and radiated emissions and a 130%, 30s peak load capability, these class II isolation parts benefit system designers with easy integration into the latest healthcare products and applications.

#### Dimensions: EML30:

(-P): 2.96 x 1.36 x 1.05" (75.2 x 34.6 x 26.7 mm) (-T): 3.46 x 1.36 x 1.00" (87.9 x 34.6 x 25.4 mm) (-E): 3.10 x 1.50 x 1.10" (78.7 x 38.1 x 27.9 mm) (-S): 3.78 x 1.57 x 1.12" (96.0 x 40.0 x 28.5 mm)

### Models & Ratings

Output Power	Output Voltage	Output C	Model Number <sup>(2,3)</sup>	
Output Power	Output voltage	Nominal	Peak <sup>(1)</sup>	
20 W	3.3 VDC	6.00 A	7.80 A	EML30US03
30 W	5.0 VDC	6.00 A	7.80 A	EML30US05
30 W	9.0 VDC	3.33 A	4.33 A	EML30US09
30 W	12.0 VDC	2.50 A	3.25 A	EML30US12
30 W	15.0 VDC	2.00 A	2.60 A	EML30US15
30 W	24.0 VDC	1.25 A	1.63 A	EML30US24
30 W	36.0 VDC	0.83 A	1.08 A	EML30US36
30 W	48.0 VDC	0.62 A	0.81 A	EML30US48

#### Notes

1. Peak load lasting <30 s with a maximum duty cycle of 10%, average output power not to exceed nominal.

2. Add suffix to model number to define type: add '-P' for PCB mount, add '-T' for chassis mount, add '-E' for encapsulated, add '-S' for screw terminals.

3. A Screw terminal version (-S) is available with DIN clip attached, add suffix 'D', e.g. EML30US24-SD, DIN rail mounting kit is available as a seperate item, order code ECL35/30 DIN CLIP

order code ECL25/30 DIN CLIP.

Summary					
Characteristic	Minimum	Typical	Maximum	Units	Notes & Conditions
Input Voltage Pange	85		264	VAC	Derate from 100% at 90 VAC to 90% at 85 VAC
Input Voltage Range	120		370	VDC	
No Load Input Power			0.3	W	
Efficiency	79		88	%	
Operating Temperature	-20		+70	°C	Derate linearly from 100% at +50 °C to 50% at +70 °C
EMC	EN55022 Level B Conducted & Radiated, EN61000-4, EN61000-3, EN60601-1-2				
Safety Approvals	EN60601-1, ANS	EN60601-1, ANSI/AAMI ES60601-1. IEC60601-1			



Input

Characteristic	Minimum	Typical	Maximum	Units	Notes & Conditions
Input Voltage Range	85		264	VAC	
Input Frequency	47		63	Hz	
Input Current - Full Load		0.55/0.32		A rms	At 115/230 VAC
No Load Input Power			0.3	W	
Inrush Current		20/40		A	At 115/230 VAC
Earth Leakage Current					Class II construction no earth
Input Protection	Internal T2.0 A/250 VAC fuse fitted in line and neutral				

### Output

<u> </u>					
Characteristic	Minimum	Typical	Maximum	Units	Notes & Conditions
Output Voltage	3.3		48	VDC	
Initial Set Accuracy			±1	%	
Output Voltage Adjustment			±5	%	Not encapsulated units
Minimum Load	0			A	No minimum load required
Start Up Delay			2	s	
Start Up Rise Time			14	ms	
Hold Up Time	12			ms	at full load and 115 VAC
Line Regulation			±0.5	%	
Load Regulation			±1	%	
Transient Response			4	%	Deviation, recovery within 1% in less than 500 $\mu s$ for a 25% load change
			50	mV pk-pk	3.3-5 V versions, 20 MHz bandwidth
Ripple & Noise			120	mV pk-pk	12-15 V versions, 20 MHz bandwidth
			200	mV pk-pk	24-48 V versions, 20 MHz bandwidth
Over veltere Ductostien	195		216	% Vnom	3.3 V versions, recycle input to reset
Overvoltage Protection	115		140	% Vnom	All other versions, recycle input to reset
Overload Protection	120		185	%	
Short Circuit Protection					Trip & Restart (hiccup mode)
Temperature Coefficient			0.05	%/°C	

## General

Characteristic	Minimum	Typical	Maximum	Units	Notes & Conditions
Efficiency	79		88	%	
Isolation: Input to Output	4000			VAC	
Switching Frequency		70		kHz	
Power Density			7	W/in <sup>3</sup>	PCB Mount version
Mean Time Between Failure		>400		kHrs	MIL-HDBK-217F, +25 °C GB
		0.13 (60)		lb (g)	Open frame versions
Weight		0.35 (160)		lb (g	Encapsulated version
		0.37 (170)		lb (g	Screw terminal version

#### Environmental Characteristic Minimum Typical Maximum Units Notes & Conditions Operating Temperature -20 +70 °C Derate linearly from 100% at +50 °C to 50% at +70 °C Storage Temperature -40 +85 °C Cooling Convection-cooled 95 %RH Humidity Non-condensing Operating Altitude 3048 m Shock IEC68-2-27, 30 g, 11 ms half sine, 3 times in each of 6 axes Vibration IEC68-2-6, 2 g, 10 Hz to 500 kHz, 10 mins/cycle, 60 mins each cycle



## **EMC: Emissions**

Phenomenon	Standard	Test Level	Criteria	Notes & Conditions
Conducted	EN55022/11:2010	Class B		
Radiated	EN55022/11:2010	Class B		
Harmonic Current	EN61000-3-2			Class A
Voltage Flicker	EN61000-3-3			

## **EMC: Immunity**

Phenomenon	Standard	Test Level	Criteria	Notes & Conditions
ESD	EN61000-4-2	3	А	6 kV contact, 8 kV air discharge
Radiated	EN61000-4-3	10 V/m	А	80% mod
EFT	EN61000-4-4	3	А	
Surges	EN61000-4-5	3	А	
Conducted	EN61000-4-6	10 Vrms	А	
Magnetic Fields	EN61000-4-8	30 A/m	А	
		70% U <sup>+</sup> (70 VAC) for 500 ms	А	
	EN60601-1-2 (100 VAC)	40% U <sup>T</sup> (40 VAC) for 100 ms	А	Derate output power to 10 W
		<5% U <sup>+</sup> (0 VAC) for 10 ms	Α	
Dips and Interruptions		<5% U <sup>+</sup> (0 VAC) for 5000 ms	В	
		70% U <sup>+</sup> (168 VAC) for 500 ms	А	
	EN60601-1-2 (240 VAC)	40% U <sup>T</sup> (96 VAC) for 100 ms	А	
	LINUUUUI- 1-2 (240 VAC)	<5% U <sup>+</sup> (0 VAC) for 10 ms	А	
		${<}5\%~U_{\rm T}$ (0 VAC) for 5000 ms	В	

Safety Approvals		
Safety Agency	Safety Standard	Notes & Conditions
CB Report	IEC60601-1 Ed 3 Including Risk Management	Medical
UL	ANSI/AAMI ES60601-1:2005 & CSA C22.2, No.60601-1:08	Medical
TUV	EN60601-1/A11:2011	Medical

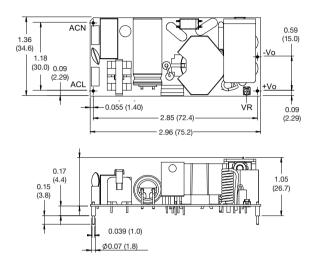
	Means of Protection	Category
Primary to Secondary	2 x MOPP (Means of Patient Protection)	IEC60601-1 Ed 3

**AC-DC Power Supplies** 

XP Power

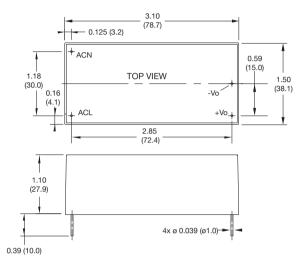
**Mechanical Details** 

#### Open Frame - PCB Mount (-P)

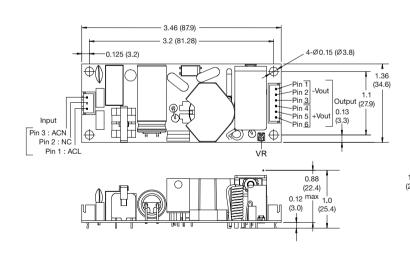


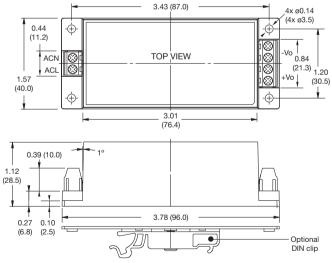
### Open Frame - Chassis Mount (-T)





#### Screw Terminal (-S)





#### Notes

- Dimensions in inches (mm).
  Weight: P Version: 0.13 lbs (60 g)
  - T Version: 0.13 lbs (60 g)
  - E Version: 0.35 lbs (160 g)
- S Version: 0.37 lbs (170 g) 3. Tolerances:  $x.xx = \pm 0.02 (x.x = \pm 0.5)$

 $x.xxx = \pm 0.01 (x.xx = \pm 0.25)$ 

Mating Connectors (-T version only) Input Connector: JST XHP-3 Output Connector: JST XHP-6 Crimps: SPH-002T-P0.5S Cable harness with 300mm wire available, order part no. ECL25 LOOM KIT

www.xppower.com