imall

Chipsmall Limited consists of a professional team with an average of over 10 year of expertise in the distribution of electronic components. Based in Hongkong, we have already established firm and mutual-benefit business relationships with customers from, Europe, America and south Asia, supplying obsolete and hard-to-find components to meet their specific needs.

With the principle of "Quality Parts, Customers Priority, Honest Operation, and Considerate Service", our business mainly focus on the distribution of electronic components. Line cards we deal with include Microchip, ALPS, ROHM, Xilinx, Pulse, ON, Everlight and Freescale. Main products comprise IC, Modules, Potentiometer, IC Socket, Relay, Connector. Our parts cover such applications as commercial, industrial, and automotives areas.

We are looking forward to setting up business relationship with you and hope to provide you with the best service and solution. Let us make a better world for our industry!




Contact us

Tel: +86-755-8981 8866 Fax: +86-755-8427 6832 Email & Skype: info@chipsmall.com Web: www.chipsmall.com Address: A1208, Overseas Decoration Building, #122 Zhenhua RD., Futian, Shenzhen, China



Three Phase Voltage Sensor



OVERVIEW The Entube-TE series is designed for high quality three-phase measurements in a very compact form factor without need for power supplies. This series covers the ranges of ±100V, ±200V, ± 300 V, ± 400 V, ± 500 V, ± 750 V and ± 1000 V, with up to 85kHz bandwidth and 0.2% accuracy. The Entube-TE sensor operates as a differential divider network with an anti-aliasing filter on its output. It generates a ±5V or ±10V scaled down version of the line-to-line and line-to-ground voltage on its input terminals. Depending on the software configuration, the sensor outputs phase-to-phase voltages for Delta configuration, or phase-to-ground for Wye configurations. This signal can then be processed by most computer based measurement platforms. One Entube-TE replaces 3 sensors, and only requires one cable for all three signals. This allows for very high channel densities, while delivering high performance for a low cost.

SPECIFICATION

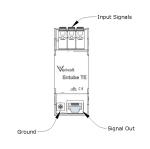
Entube TE	100V	200V	300V	400V	500V	750V	1000V
Bandwidth (-3dB point)	85kHz		50kHz			25kHz	
Integrated sensor noise (Referenced to input)	< 30 µV	< 60µV	< 100 µV	< 130 µV	< 170 µV	< 220 µV	< 290 µV
Gain (Using 10V standard output voltage)	10	20	30	40	50	75	100
Input Impedance	> 1 MΩ		> 2 MΩ			> 3 MΩ	
Line Output Impedance	50kΩ	25kΩ	33kΩ	25kΩ	20kΩ	20kΩ	15kΩ

HARDWARE DESCRIPTION

The Entube-TE is a differential voltage down-converter designed for 3-phase systems. It outputs all line-to-line and line-to-ground signal pairs. Delta or Wye measurements can be made depending on the input configuration of the digitizer being used (NRSE or Differential).

Eletrical			
Accuracy (percentage of reading)	±0.2% (±0.05% Typical)		
Gain (Using 10V standard ou	tput voltage)		
Max total phase shift at 60Hz	< 0.05°		
Common mode rejection	±2000V		
Withstanding differential mode surge voltage	±1000V		
Mechanical			
Mounting Type	DIN Rail		
Connectivity (Connector for power in and signal out to/ from the sensor)	RJ45 Ethernet jack		
Outer Dimensions	1.4" x 1.4" x 4.5"		
Weight	198 g (7.0 oz)		

Integrated sensor noise (Reference	d to input)
Input-Output non-linearity	< 250 ppm
Output voltage	±10V , ±5V
Gain temperature drift	±50 ppm/°C
Differential input dynamic range	
Common mode rejection	52 dB
Power Supply Voltage	None
Output type	Single-ended signal
Output Offset Voltage	< ± 10µV (on ±10V signal)
Environmental	
Operating temperature	– 25 to 70 °C
Storage temperature	– 40 to 80 °C



Signal Layout

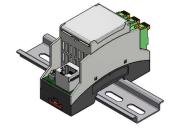
The three input phases connect to the sensor via a Spring-cage. while the conditioned signals from the sensor come out on a standard Ethernet jack. The Entube-TE can be mounted anywhere between the signal source and the data acquisition system. A female-screw on the

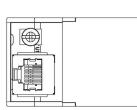
low voltage side of the sensor allows for DIN rail mounting, and serves as a safety ground.

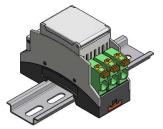
A standard Ethernet cable is used to carry the conditioned signals from the sensor. The orange, brown and blue pairs carry phase voltages; the green connects to ground and DAQ reference. To avoid limiting the signal bandwidth and to eliminate cross-talk between pairs, a shielded STP Ethernet cable with a maximum length of 100m (330') should be used. This will keep good resolution beyond the 10th harmonic on a typical 60Hz system

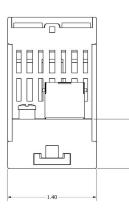


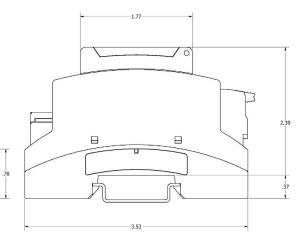
MERCHANICAL DIMENSIONS





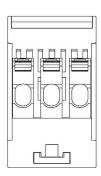




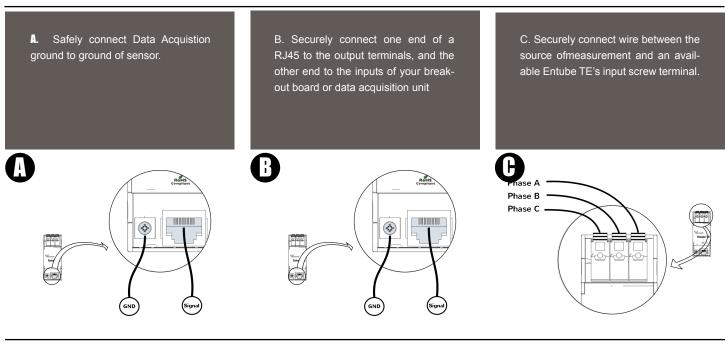


ſ¢

[¢



HARDWARE CONFIGURATION



Standards and Certifications

• CE

RoHS Compliant



DANGER THIS SENSOR IS NOT A SAFETY DEVICE AND IS NOT INTENDED TO BE USED AS A SAFETY DEVICE. This sensor is designed only to detect and read certain data in an electronic manner and perform no use apart from that, specifically no safetyrelated use. This sensor product does not include self-checking redundant circuitry, and the failure of this sensor product could cause either an energized or de-energized output condition, which could result in death, serious bodily injury, or property damage.