

Chipsmall Limited consists of a professional team with an average of over 10 year of expertise in the distribution of electronic components. Based in Hongkong, we have already established firm and mutual-benefit business relationships with customers from, Europe, America and south Asia, supplying obsolete and hard-to-find components to meet their specific needs.

With the principle of "Quality Parts, Customers Priority, Honest Operation, and Considerate Service", our business mainly focus on the distribution of electronic components. Line cards we deal with include Microchip, ALPS, ROHM, Xilinx, Pulse, ON, Everlight and Freescale. Main products comprise IC, Modules, Potentiometer, IC Socket, Relay, Connector. Our parts cover such applications as commercial, industrial, and automotives areas.

We are looking forward to setting up business relationship with you and hope to provide you with the best service and solution. Let us make a better world for our industry!



## Contact us

Tel: +86-755-8981 8866 Fax: +86-755-8427 6832

Email & Skype: info@chipsmall.com Web: www.chipsmall.com

Address: A1208, Overseas Decoration Building, #122 Zhenhua RD., Futian, Shenzhen, China







### **UL and CSA Recognized** "ZNR" Transient/Surge Absorbers with Tabs

Type: CK

ZNR Transient/Surge Absorber with Tabs is a heavy duty type ZNR with very unique tab terminals which bring forth a higher reliability.

These tabs are used as electrical connecting terminals and also its mounting legs. This type of ZNR is meant for applications in power supplies or transient voltage surge suppressor units where large surge current or high surge energy absorption is required.





#### **Features**

- UL and CSA recognized components
- High energy handling capability (210 to 750 joules)
- Large withstanding peak current (25 to 30 kA, 8/20 µs, 1 time)
- Common terminals for electrical connection and mounting
- RoHS compliant

#### **Recommended Applications**

- Power suppliers for OA, FA, telecommunication or industrial equipment
- Power strips
- Transient voltage surge suppressor units

Note: Ask our factory for Product Specification before use.

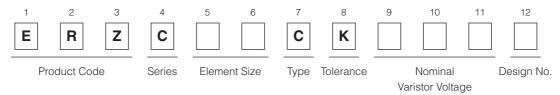
#### ■ As for Handling Precautions and Minimum Quantity / Packing Unit

Please see Related Information

| Related Standards |                          |  |  |  |  |  |  |  |
|-------------------|--------------------------|--|--|--|--|--|--|--|
| Standard No.      | UL1449                   | CSA C22.2 No.1 Class 2221 01   |  |  |  |  |  |  |
| Title             | Surge Protective Devices | Accessories and Parts for Electronic Products (Varistor for Across-The-Line use as transient protection on 120V ac nominal system) |  |  |  |  |  |  |
| File No.          | E321499                  | LR-92226   |  |  |  |  |  |  |

Each type designation is not registered by Part Number. Please contact us for further questions regarding type designation.

#### **Explanation of Part Numbers**

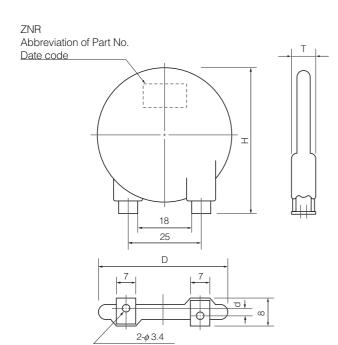


#### **Ratings and Characteristics**

● Operating Temperature Range: -40 to 85 °C ● Storage Temperature Range: -40 to 125 °C

| Part No. (UL/CSA Recognized) | Type Designation | Varistor<br>Voltage   | Maximum<br>Allowable<br>Voltage |        | Maximum<br>Clamping<br>Voltage |        | Energy<br>(2 ms,<br>1 time) | Maximum<br>Peak Current<br>(8/20 µs) |         |
|------------------------------|------------------|-----------------------|---------------------------------|--------|--------------------------------|--------|-----------------------------|--------------------------------------|---------|
| (UL/CSA Recognized)          | ,,               |                       | νοπας                           | ye .   | Voltage                        |        | i tiirie)                   | 1 time                               | 2 times |
|                              |                  | V <sub>1 mA</sub> (V) | ACrms (V)                       | DC (V) | Vxa (V)                        | Ip (A) | (J)                         | (kA)                                 | (kA)    |
| ERZC32CK201W                 | 32K201U          | 200 (185 to 225)      | 130                             | 170    | 340                            | 200    | 210                         | 25                                   | 20      |
| ERZC32CK241W                 | 32K241U          | 240 (216 to 264)      | 150                             | 200    | 395                            | 200    | 240                         | 25                                   | 20      |
| ERZC32CK271W                 | 32K271U          | 270 (247 to 303)      | 175                             | 225    | 455                            | 200    | 255                         | 25                                   | 20      |
| ERZC32CK361W                 | 32K361U          | 360 (324 to 396)      | 230                             | 300    | 595                            | 200    | 325                         | 25                                   | 20      |
| ERZC32CK391W                 | 32K391U          | 390 (351 to 429)      | 250                             | 320    | 650                            | 200    | 350                         | 25                                   | 20      |
| ERZC32CK431W                 | 32K431U          | 430 (387 to 473)      | 275                             | 350    | 710                            | 200    | 400                         | 25                                   | 20      |
| ERZC32CK471W                 | 32K471U          | 470 (423 to 517)      | 300                             | 385    | 775                            | 200    | 405                         | 25                                   | 20      |
| ERZC32CK511W                 | 32K511U          | 510 (459 to 561)      | 320                             | 415    | 845                            | 200    | 405                         | 25                                   | 20      |
| ERZC32CK621W                 | 32K621U          | 620 (558 to 682)      | 385                             | 505    | 1025                           | 200    | 415                         | 25                                   | 20      |
| ERZC32CK681W                 | 32K681U          | 680 (612 to 748)      | 420                             | 560    | 1120                           | 200    | 450                         | 25                                   | 20      |
| ERZC32CK751W                 | 32K751U          | 750 (645 to 825)      | 460                             | 615    | 1240                           | 200    | 500                         | 25                                   | 20      |
| ERZC32CK781W                 | 32K781U          | 780 (702 to 858)      | 485                             | 640    | 1290                           | 200    | 520                         | 25                                   | 20      |
| ERZC32CK821W                 | 32K821U          | 820 (738 to 902)      | 510                             | 670    | 1355                           | 200    | 545                         | 25                                   | 20      |
| ERZC32CK911W                 | 32K911U          | 910 (819 to 1001)     | 550                             | 745    | 1500                           | 200    | 600                         | 25                                   | 20      |
| ERZC32CK951W                 | 32K951U          | 950 (855 to 1045)     | 575                             | 765    | 1570                           | 200    | 600                         | 25                                   | 20      |
| ERZC40CK201W                 | 40K201U          | 200 (185 to 225)      | 130                             | 170    | 340                            | 250    | 260                         | 30                                   | 25      |
| ERZC40CK241W                 | 40K241U          | 240 (216 to 264)      | 150                             | 200    | 395                            | 250    | 300                         | 30                                   | 25      |
| ERZC40CK271W                 | 40K271U          | 270 (247 to 303)      | 175                             | 225    | 455                            | 250    | 340                         | 30                                   | 25      |
| ERZC40CK361W                 | 40K361U          | 360 (324 to 396)      | 230                             | 300    | 595                            | 250    | 405                         | 30                                   | 25      |
| ERZC40CK391W                 | 40K391U          | 390 (351 to 429)      | 250                             | 320    | 650                            | 250    | 435                         | 30                                   | 25      |
| ERZC40CK431W                 | 40K431U          | 430 (387 to 473)      | 275                             | 350    | 710                            | 250    | 500                         | 30                                   | 25      |
| ERZC40CK471W                 | 40K471U          | 470 (423 to 517)      | 300                             | 385    | 775                            | 250    | 505                         | 30                                   | 25      |
| ERZC40CK511W                 | 40K511U          | 510 (459 to 561)      | 320                             | 415    | 845                            | 250    | 505                         | 30                                   | 25      |
| ERZC40CK621W                 | 40K621U          | 620 (558 to 682)      | 385                             | 505    | 1025                           | 250    | 515                         | 30                                   | 25      |
| ERZC40CK681W                 | 40K681U          | 680 (612 to 748)      | 420                             | 560    | 1120                           | 250    | 560                         | 30                                   | 25      |
| ERZC40CK751W                 | 40K751U          | 750 (645 to 825)      | 460                             | 615    | 1240                           | 250    | 625                         | 30                                   | 25      |
| ERZC40CK781W                 | 40K781U          | 780 (702 to 858)      | 485                             | 640    | 1290                           | 250    | 650                         | 30                                   | 25      |
| ERZC40CK821W                 | 40K821U          | 820 (738 to 902)      | 510                             | 670    | 1355                           | 250    | 680                         | 30                                   | 25      |
| ERZC40CK911W                 | 40K911U          | 910 (819 to 1001)     | 550                             | 745    | 1500                           | 250    | 750                         | 30                                   | 25      |
| ERZC40CK951W                 | 40K951U          | 950 (855 to 1045)     | 575                             | 765    | 1570                           | 250    | 750                         | 30                                   | 25      |

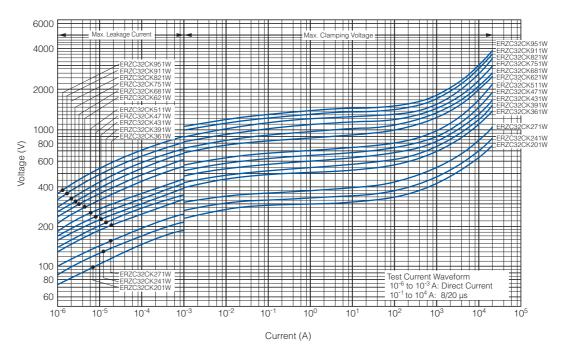
#### Dimensions in mm (not to scale)



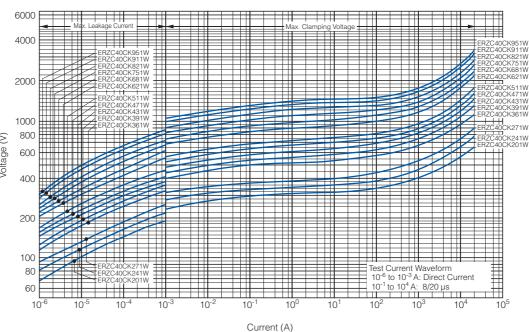
| Part No. (UL/CSA Recognized) | Type Designation | D max. | H max. | T max.  | d       |
|------------------------------|------------------|--------|--------|---------|---------|
| ERZC32CK201W                 | 32K201U          |        |        | 7.5     | 5.7±1.0 |
| ERZC32CK241W                 | 32K241U          |        |        | 7.5     | 5.4±1.0 |
| ERZC32CK271W                 | 32K271U          | ]      |        | 8.5     | 5.2±1.0 |
| ERZC32CK361W                 | 32K361U          | 1   [  |        | 9.0     | 4.6±1.0 |
| ERZC32CK391W                 | 32K391U          | 1      | 9.0    | 4.4±1.0 |         |
| ERZC32CK431W                 | 32K431U          |        |        | 9.0     | 4.1±1.0 |
| ERZC32CK471W                 | 32K471U          |        |        | 9.7     | 3.9±1.0 |
| ERZC32CK511W                 | 32K511U          | 36     | 46     | 9.7     | 4.5±1.0 |
| ERZC32CK621W                 | 32K621U          |        |        | 9.7     | 3.9±1.0 |
| ERZC32CK681W                 | 32K681U          |        |        | 9.7     | 3.6±1.0 |
| ERZC32CK751W                 | 32K751U          |        |        | 10.5    | 3.3±1.0 |
| ERZC32CK781W                 | 32K781U          |        |        | 10.5    | 3.1±1.0 |
| ERZC32CK821W                 | 32K821U          |        |        | 10.5    | 2.9±1.0 |
| ERZC32CK911W                 | 32K911U          |        |        | 11.5    | 2.5±1.0 |
| ERZC32CK951W                 | 32K951U          |        |        | 11.5    | 2.3±1.0 |
| ERZC40CK201W                 | 40K201U          |        |        | 7.5     | 5.7±1.0 |
| ERZC40CK241W                 | 40K241U          |        |        | 7.5     | 5.4±1.0 |
| ERZC40CK271W                 | 40K271U          |        |        | 8.5     | 5.2±1.0 |
| ERZC40CK361W                 | 40K361U          |        |        | 9.0     | 4.6±1.0 |
| ERZC40CK391W                 | 40K391U          |        |        | 9.0     | 4.4±1.0 |
| ERZC40CK431W                 | 40K431U          |        |        | 9.0     | 4.1±1.0 |
| ERZC40CK471W                 | 40K471U          |        |        | 9.7     | 3.9±1.0 |
| ERZC40CK511W                 | 40K511U          | 44     | 55     | 9.7     | 4.5±1.0 |
| ERZC40CK621W                 | 40K621U          |        |        | 9.7     | 3.9±1.0 |
| ERZC40CK681W                 | 40K681U          |        |        | 9.7     | 3.6±1.0 |
| ERZC40CK751W                 | 40K751U          | ļ      |        | 10.5    | 3.3±1.0 |
| ERZC40CK781W                 | 40K781U          |        |        | 10.5    | 3.1±1.0 |
| ERZC40CK821W                 | 40K821U          |        |        | 10.5    | 2.9±1.0 |
| ERZC40CK911W                 | 40K911U          |        |        | 11.5    | 2.5±1.0 |
| ERZC40CK951W                 | 40K951U          |        |        | 11.5    | 2.3±1.0 |

#### **Typical Characteristics**

#### Voltage vs. Current (ERZC32CK201W to ERZC32CK951W)



#### (ERZC40CK201W to ERZC40CK951W)





# Panasonic "ZNR" Transient/Surge Absorbers (Type CK)

| UL, CSA Recognized Components and The A.C. Rated Voltage |              |               |                      |                     |  |  |  |
|--|--------------|---------------|----------------------|---------------------|--|--|--|
| Part No.   | Maximum Allo | wable Voltage | Rated Voltage (Vrms) |                     |  |  |  |
| (UL/CSA Recognized)                                      | ACrms (V)    | DC (V)        | UL1449               | CSA (Class 2221 01) |  |  |  |
| ERZC32CK201W   | 130          | 170           | 118                  | 118                 |  |  |  |
| ERZC32CK241W   | 150          | 200           | 136                  | 136                 |  |  |  |
| ERZC32CK271W   | 175          | 225           | 159                  | 159                 |  |  |  |
| ERZC32CK361W   | 230          | 300           | 209                  | 209                 |  |  |  |
| ERZC32CK391W   | 250          | 320           | 227                  | 227                 |  |  |  |
| ERZC32CK431W   | 275          | 350           | 250                  | 250                 |  |  |  |
| ERZC32CK471W   | 300          | 385           | 272                  | 272                 |  |  |  |
| ERZC32CK511W   | 320          | 415           | 291                  | 291                 |  |  |  |
| ERZC32CK621W   | 385          | 505           | 350                  | 350                 |  |  |  |
| ERZC32CK681W   | 420          | 560           | 381                  | 381                 |  |  |  |
| ERZC32CK751W   | 460          | 615           | 418                  | 418                 |  |  |  |
| ERZC32CK781W   | 485          | 640           | 440                  | 440                 |  |  |  |
| ERZC32CK821W   | 510          | 670           | 463                  | 463                 |  |  |  |
| ERZC32CK911W   | 550          | 745           | 500                  | 500                 |  |  |  |
| ERZC32CK951W   | 575          | 765           | 522                  | 522                 |  |  |  |
| ERZC40CK201W   | 130          | 170           | 118                  | 118                 |  |  |  |
| ERZC40CK241W   | 150          | 200           | 136                  | 136                 |  |  |  |
| ERZC40CK271W   | 175          | 225           | 159                  | 159                 |  |  |  |
| ERZC40CK361W   | 230          | 300           | 209                  | 209                 |  |  |  |
| ERZC40CK391W   | 250          | 320           | 227                  | 227                 |  |  |  |
| ERZC40CK431W   | 275          | 350           | 250                  | 250                 |  |  |  |
| ERZC40CK471W   | 300          | 385           | 272                  | 272                 |  |  |  |
| ERZC40CK511W   | 320          | 415           | 291                  | 291                 |  |  |  |
| ERZC40CK621W   | 385          | 505           | 350                  | 350                 |  |  |  |
| ERZC40CK681W   | 420          | 560           | 381                  | 381                 |  |  |  |
| ERZC40CK751W   | 460          | 615           | 418                  | 418                 |  |  |  |
| ERZC40CK781W   | 485          | 640           | 440                  | 440                 |  |  |  |
| ERZC40CK821W   | 510          | 670           | 463                  | 463                 |  |  |  |
| ERZC40CK911W   | 550          | 745           | 500                  | 500                 |  |  |  |
| ERZC40CK951W   | 575          | 765           | 522                  | 522                 |  |  |  |



# Panasonic "ZNR" Transient/Surge Absorbers (Type CK)

### **Performance Characteristics (Type CK)**

| T criormande onaracteristics (Type ort) |  |          |   |   |  |  |  |  |
|---|--|----------|---|---|--|--|--|--|
| Characteristics                         |  | stics    | Test Methods/Description  | Specifications  |  |  |  |  |
| Standard Test Condition                 |  | ondition | Electrical characteristics shall be measured at following conditions (Temperature: 5 to 35 °C, Humidity: Max. 85 %).  |   |  |  |  |  |
| Electrical                              | Varistor Voltage                           |          | The voltage between two terminals with the specified measuring current 1mA DC applied is called V <sub>1</sub> or V <sub>1mA</sub> . The measurement shall be made as fast as possible to avoid heat affection.   |   |  |  |  |  |
|   | Maximum Allowable Voltage                  |          | The maximum sinusoidal wave voltage (rms) or the maximum DC voltage that can be applied continuously.   | To meet the specified value.  |  |  |  |  |
|   | Clamping Voltage                           |          | The maximum voltage between two terminals with the specified standard impulse current (8/20 µs).  |   |  |  |  |  |
|   | Rated Power                                |          | The maximum power that can be applied within the specified ambient temperature.   |   |  |  |  |  |
|   | Energy                                     |          | The maximum energy within the varistor voltage change of ±10 % when one impulse of 2 ms is applied.   |   |  |  |  |  |
|   | Maximum 2 times Peak                       |          | The maximum current within the varistor voltage change of ±10 % with the standard impulse current (8/20 µs) applied two times with an interval of 5 minutes.  |   |  |  |  |  |
|   | Current                                    | 1 time   | The maximum current within the varistor voltage change of ±10 % with the standard impulse current (8/20 µs) applied one time.   |   |  |  |  |  |
| Mechanical                              | Robustness of<br>Terminations<br>(Tensile) |          | After gradually applying the force of 19.6 N (2 kgf) and keeping the unit fixed for ten seconds, the terminal shall be visually examined for any damage.  | No remarkable damage  |  |  |  |  |
|   | Vibration                                  |          | After repeatedly applying a single harmonic vibration (amplitude: 0.35 mm): double amplitude: 0.7 mm with 1 minute vibration frequency cycles (10 Hz to 55 Hz to 10 Hz) to each of three perpendicular directions for 2 hours. Thereafter, the unit shall be visually examined.   | No remarkable<br>damage   |  |  |  |  |
|   | Solderability                              |          | After dipping the terminal to a depth of approximately 3 mm from the body in a soldering bath of 230±5 °C for 5.0±0.5 seconds, the terminal shall be visually examined.   | Approximately 95 % of the terminals shall be covered with new solder uniformly. |  |  |  |  |
|   | Resistance to<br>Soldering Heat            |          | The terminal shall be dipped into a soldering bath having a temperature of 350±10 °C to a point 4.0±0.8 mm from the body of the unit and then be held there for 3.0±0.5 seconds. The change of Vc and mechanical damage shall be examined.  | ΔV <sub>1mA</sub> /V <sub>1mA</sub> ≤ ± 5 %<br>No remarkable<br>damage          |  |  |  |  |
| Environmental                           | Dry Heat/ High<br>Temperature<br>Storage   |          | The specimen shall be subjected to 125±2 °C for 500 hours in a thermostatic bath without load and then stored at room temperature and humidity for one to two hours. Thereafter, the change of Vc shall be measured.  | ΔV <sub>1mA</sub> /V <sub>1mA</sub> ≤ ± 5 %                                     |  |  |  |  |
|   | Damp Heat/<br>Humidity<br>(Steady State)   |          | The specimen shall be subjected to 40±2 °C, 90 to 95 %RH for 1000 hours without load and then stored at room temperature and humidity for one to two hours. Thereafter, the change of Vc shall be measured.   | ■VIIIAJVIIIA ⊇ I J /0   |  |  |  |  |
|   | Temperature Cycle                          |          | The temperature cycle shown below shall be repeated five times and then stored at room temperature and humidity for one to two hours. The change of Vc and mechanical damage shall be examined.    Step   Temperature (°C)   Period (minutes)    -25±3   30*8    -2   Room Temp.   3 max.  -3   85±2   30*8    -4   Room Temp.   3 max. | ΔV <sub>1mA</sub> /V <sub>1mA</sub> ≤ ± 5 %<br>No remarkable<br>damage          |  |  |  |  |
|   | Dry Heat Load/<br>High Temperature<br>Load |          | After being continuously applied the Maximum Allowable Voltage at 85±2 °C for 500 hours, the specimen shall be stored at room temperature and humidity for one to two hours. Thereafter, the change of Vc shall be measured.  | $\Delta V_{1mA}/V_{1mA} \le \pm 10 \%$  |  |  |  |  |