imall

Chipsmall Limited consists of a professional team with an average of over 10 year of expertise in the distribution of electronic components. Based in Hongkong, we have already established firm and mutual-benefit business relationships with customers from, Europe, America and south Asia, supplying obsolete and hard-to-find components to meet their specific needs.

With the principle of "Quality Parts, Customers Priority, Honest Operation, and Considerate Service", our business mainly focus on the distribution of electronic components. Line cards we deal with include Microchip, ALPS, ROHM, Xilinx, Pulse, ON, Everlight and Freescale. Main products comprise IC, Modules, Potentiometer, IC Socket, Relay, Connector. Our parts cover such applications as commercial, industrial, and automotives areas.

We are looking forward to setting up business relationship with you and hope to provide you with the best service and solution. Let us make a better world for our industry!



Contact us

Tel: +86-755-8981 8866 Fax: +86-755-8427 6832 Email & Skype: info@chipsmall.com Web: www.chipsmall.com Address: A1208, Overseas Decoration Building, #122 Zhenhua RD., Futian, Shenzhen, China



Description

The smart power relay ESR10 Micro (Electronic Standard Relay) is a solid state relay which can replace electro-mechanical relays.

The ESR10 is a plus switching (high side switch) closing relay (NO) in an ISO Micro automotive relay enclosure.

It allows bipolar control by a positive voltage. This space-saving relay is available in three power classes:

- 10 A for max. 85° C / (12 and 24) Vdc
- 17 A for max. 105° C / (12 and 24) Vdc
- 30 A for max. 85° C / 12 Vdc

Applications

The ESR10 helps to switch loads whose current demand is too high to be connected directly to the controlgear. The switching function of the ESR10 is completely noiseless. This allows installation in the vehicle's interior.

The ESR10 Micro is suitable for all applications in DC 12 V or 24 V electrical systems where valves, motors, lamps etc. have to switched:

- Road vehicles (passenger cars, bicycles, trucks, buses, working vehicles and emergency cars, special vehicles)
- Construction vehicles and agricultural vehicles
- Watercraft (ships, sailing boats, motor yachts etc.)

Benefits

- The low current consumption, particularly in the ON condition, helps to reduce gas consumption as well as CO₂ emissions.
- The solid state relay switches silently and features wear-free operation of all loads with an extremely long life span.

Order numbering code

Гуре No.	
ESR10	electronic standard relay
	Protection (characteristic curve)
	N not protected, only short circuit protection
	Type of enclosure
	C2 Micro enclosure with hexagonal latching lugs
	Terminals (pins)
	A4 standard automotive, 4-pole (ISO)
	Load and control
	HB high-side-switch (HSS), bipolar control
	Sub type
	00 standard
	System voltage
	D1 DC 12 V
	D2 DC 24 V
	Current rating (at 25°C)
	30 A *
ESR10 -	N C2 A4 HB - 00 - D1 - 10A ordering example

* The 30A version of the ESR10 Micro will only be available upon request and for high volume projects (> 5000 pcs). Small quantities cannot be ordered.



Technical data (25 °C) – ESR10 Micro 10 A

-	
UB	DC 12 V / DC 24 V
	616 V / 1032 V
OFF	8 μΑ
	MOSFET, high side switching (HSS)
	resistive, inductive and capacitive
	short circuit proof, temperature disconnection (pulsing
I _N	10 A
U _{ON}	75 mV
ent	60 A (L/R = 3 ms)
ON OFF	12 V: ±616 V; 24 V: ±1032 V 12 V: ±02 V; 24 V: ±04 V
	10 mA (at 13.5 V respectively 27 V) (derating see chart)
max.	see chart
	< 5 ms
load	yes (reverse polarity conductive) ³⁾
t _{ON} t _{OFF}	0.5 ms 0.5 ms
	-40 °C85 °C
	ISO Standard Micro (with retaining lugs)
	26 x 15.5 x 26 mm
	26 x 15.5 x 26 mm 26 x 15.5 x 37 mm
	UB OFF IN UON ent ON OFF max. Ioad

1) typically

²⁾ The upstream controlgear may misconstrue the situation as "wire break" due to the extremely low control current. In this case the trigger threshold should be adjusted.

³⁾ In the event of reverse polarity connection, the MOSFET will switch through automatically for self-protection.

Technical data	(25 °C)	- ESR10 Micro 17 A	Technical data	(25 °C)	– ESR10 Micro 30 A
Voltage supply LINE	+		Voltage supply LINE	+	
System voltage	UB	DC 12 V / DC 24 V	System voltage	UB	DC 12 V
Operating voltage		616 V / 1032 V	Operating voltage		616 V
Closed current ¹⁾	OFF	8 μΑ	Closed current ¹⁾	OFF	5 μΑ
Load circuit LOAD			Load circuit LOAD		
Load output		MOSFET, high side switching (HSS)	Load output		MOSFET, high side switching (HSS)
Load types		resistive, inductive and capacitive	Load types		resistive, inductive and capacitive
Protective function Current rating	IN	short circuit proof, temperature disconnection (pulsing) 17 A	Protective function Current rating	IN	short circuit proof, temperature disconnection (pulsing) 30 A
Voltage drop ¹⁾	U _{ON}	75 mV	Voltage drop ¹⁾	un U _{ON}	50 A 50 mV
Max. short circuit cur		100 A (L/R = 3 ms)	Max. short circuit cur		100 A (L/R = 3 ms)
Control input IN+			Control input IN+	ient	
Control voltage	ON OFF	12 V: ±616 V; 24 V: ±1032 V 12 V: ±02 V; 24 V: ±04 V	Control voltage	ON OFF	12 V: ±616 V 12 V: ±02 V
Control current ^{1) 2)}		10 mA (at 13.5 V respectively 27 V) (derating see chart)	Control current ^{1) 2)}		10 mA (at 13.5 V respectively 27 V) (derating see chart)
Switching frequency	max.	see chart	Switching frequency	max.	see chart
Rising edge		< 5 ms	Rising edge		< 5 ms
General data			General data		
Reverse polarity protection circuit, load circuit	load	yes (reverse polarity conductive) ³⁾	Reverse polarity protection circuit, load circuit	load	yes (reverse polarity conductive) ³⁾
Cycle times 1)	t _{ON} t _{OFF}	0.5 ms 0.5 ms	Cycle times ¹⁾	t _{ON} t _{OFF}	0.5 ms 3.5 ms
Temperature range		-40 °C105 °C	Temperature range		-40 °C85 °C
Dimensions		ISO Standard Micro (with retaining lugs)	Dimensions		ISO Standard Micro (with retaining lugs)
plugged in		26 x 15.5 x 26 mm	plugged in		26 x 15.5 x 26 mm
including contacts		26 x 15.5 x 37 mm	including contacts		26 x 15.5 x 37 mm
Mass ¹⁾		15 g	Mass ¹⁾		15 g

Important: The 30A version of the ESR10 Micro will only be availa-
ble upon request and for high volume projects (> 5000 pcs). Small
quantities cannot be ordered.

Approvals

Authority	Approval mark	Regulation	
KBA	E1	ECE R 10	

Qualifications

ESR10 Micro 10 A/12 V variant, VW

VW80000:2013-06 (LV124)

TL81000:2013-02

ESR10 Micro 10 A/12 V variant, GM

GMW 15267

GMW 3097

ESR10 Micro 10 A, 17 A, 30 A / 24 V Environmental tests to LV124 (Specification and severity to VW80000: 2013-06)

Electrical tests to ISO 16750-2

Pin assignment

ESR10 Micro				
LINE +	3	(30)	U _B	
IN_{a}	1	(86/31)	control input	
$IN_{\rm b}$	2	(31/86)	ground	
LOAD	5	(88a)	load output	

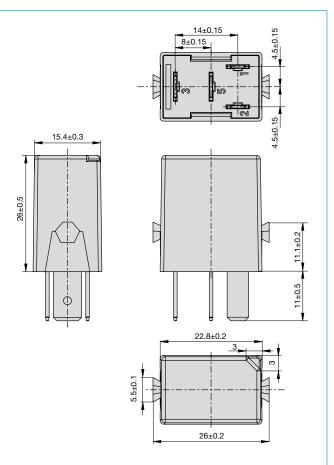
Π 17

77

3

() $\stackrel{\wedge}{=}$ Automotive terminal designation

Dimensions



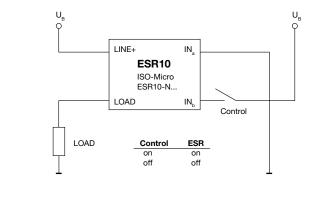
Pin assignment is in accordance with ISO 7588 3 and 5 - blade terminals 6.3 x 0.8 [mm]

1 and 2 - blade terminals 4.8 x 0.8 [mm]

Schematic diagram

Alternative control of bipolar control inputs					
Control inputs	IN a	IN b			
alternative 1	U _B	GNE)		
alternative 2	GND	U _B	_		
alternative 1					
U _B				U _B	
	LINE+		IN _a		
	ES	SR10		Control	
)-Micro R10-N			
	LOAD		IN _b		
		ontrol	ESR		
	0	n	on off	-	

alternative 2

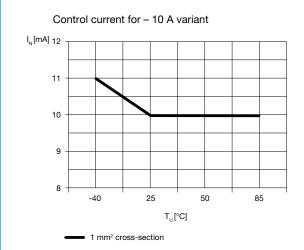


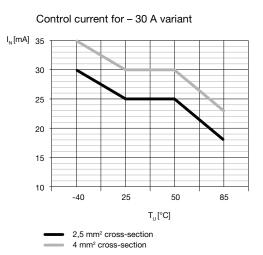
5

All dimensions without tolerances are for reference only. E-T-A reserves the right change specifications at any time in the interest of improved design, performance and cost effectiveness, the right to make changes in these specifications without notice is reserved. Product markings may not be exactly as the ordering codes. Errors and omissions excepted.

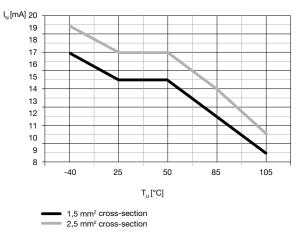
@ E F A Electronic Standard Relay - ESR10 ISO Micro

Derating

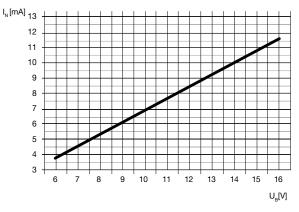




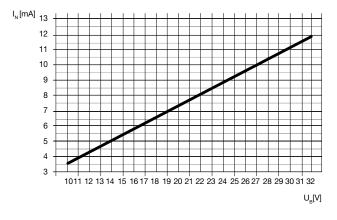
Control current for 17 A variant



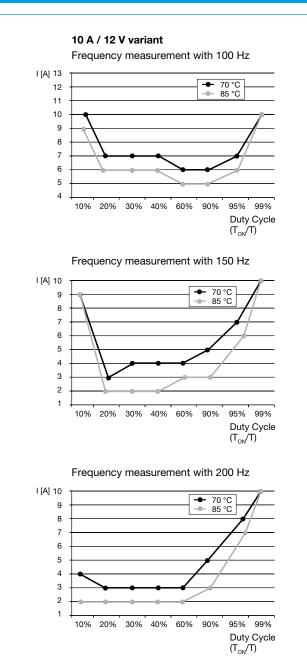
Control current for 12 V - 10 A / 17 A / 30 A variant



Control current for 24 V - 10 A / 17 A / 30 A variant



Frequency control 10 A



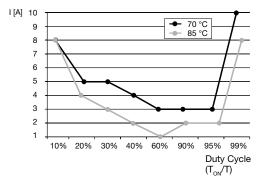
70 °C 85 °C 10 + 9 8 7 6 5 4 3 2 10% 20% 30% 40% 60% 90% 95% 99% Duty Cycle (T_{on}/T)

Frequency measurement with 50 Hz

10 A / 24 V variant

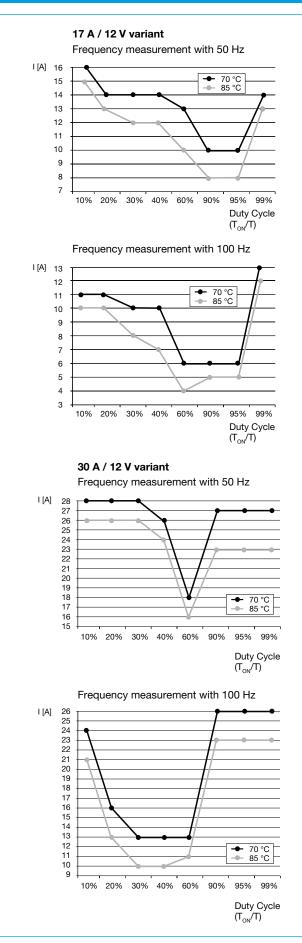
I[A] 11

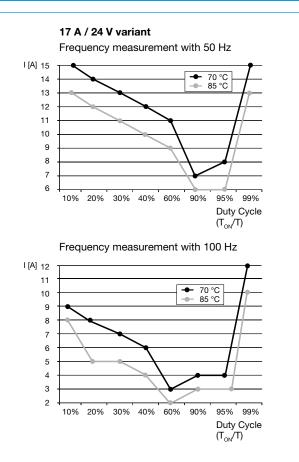
Frequency measurement with 100 Hz



The max. load current depends on the load type. Please contact the manufacturer of the load if the limit values shown above are reached. E-T-A is able to test whether the relay works in the limit range.

Frequency control 17 A / 30 A





The max. load current depends on the load type. Please contact the manufacturer of the load if the limit values shown above are reached. E-T-A is able to test whether the relay works in the limit range.

5

www.e-t-a.de